Annual Performance Plan 2018/19





Department of Public Works and Roads

North West Province

Annual Performance Plan 2018/19 – 2020/21 MTEF

[2018/19 budget year]

North West Province

Title of Publication: North West Province Department of Public Works and Roads

Annual Performance Plan 2018- 2021 MTEF

Department of Public Works and Roads

Provincial Head Office

Ngaka Modiri Molema Road

Mmabatho

2735

Private Bag X2080

Mmabatho

2735

Tel. (018) 3881450/3881366

Website: www.nwpg.gov.za/publicworks

LIST OF ABBREVIATIONS

APP	Annual Performance Plan
BAS	Basic Accounting System
CIDB	Construction Industry Development Board
DORA	Division of Revenue Act
DPSA	Department of Public Service and Administration
DPW&R	Department of Public Works and Roads
DRDLR	Department of Rural Development and Land Reform
EPWP	Expanded Public Works Programme
FTE	Full Time Equivalent
GIAMA	Government Immovable Asset Management Act
GITC	GIAMA Implementation Technical Committee
HOD	Head of Department
HR	Human Resources
IAR	Immovable Asset Register
ІСТ	Information and Communication Technology
IDIP	Infrastructure Delivery Improvement Programme
IDMS	Infrastructure Delivery Management System
IPIP	Infrastructure Programme Implementation Plan
IPMP	Infrastructure Programme Management Plan
KPA	Key Performance Area
MEC	Member of Executive Council
MPAT	Management Performance Assessment Tool
MPSA	Minister of Public Service and Administration

LIST OF ABBREVIATIONS

MTEF	Medium Term Expenditure Framework
MTSF	Medium Term Strategic Framework
NDP	National Development Plan
NDPW	National Department of Public Works
NGO	Non-governmental Organization
OHS	Occupational Health and Safety Act
PFMA	Public Finance Management Act
PRMG	Provincial Road Maintenance Grant
RAMS	Road Asset Management System
RHR	Reconciliation, Healing and Renewal
RISFSA	Road Infrastructure Strategic Framework for South Africa
RNMS	Road Network Management System
SCM	Supply Chain Management
SETA	Skills Education Training Authorities
SMS	Senior Management Service
SONA	State of the Nation Address
SOPA	State of the Province Address
SS	Saamwerk Saamtrek
VCI	Visual Condition Index
VTSD	Villages, Towns and Small Dorpies

_Foreword____

By the MEC for Public Works and Roads

he 2018/19 Annual Performance Plan marks the fourth year of implementation of the 2015 - 2020 Strategic Plan. This plan sets out details of how the Department intends to achieve the targets in the five-year Strategic Plan and how the planned activities and resource allocation intend to support the five concretes as discussed below.

The Annual Performance Plan is guided by the objectives and principles as outlined in the National Development Plan (NDP), which aim is to: "eliminate poverty and reduce inequality by 2030." The NDP further states that "South Africa can realise these goals by drawing on the energies of its

people, growing an inclusive economy, building capabilities, enhancing the capacity of the state, and promoting leadership and partnerships throughout society." The main challenges that the Province still faces is that of a dual economy: high poverty, unemployment, income inequality and spatial socio-economic disparities.

In recognition of the need for a transformative approach, the fifth administration of the Bokone Bophirima Province implemented the Radical Socio-Economic Transformation Agenda at the beginning of the term. This is a fundamental policy statement towards the realization of the goals of the NDP. The Province adopted a growth strategy that is anchored by three pillars namely Rebranding, Repositioning and Renewal. These three pillars are supported by five concretes namely; (1) promotion of the agricultural, culture and tourism sectors (ACT), (2) rural development focusing on villages, towns & small dorpies {VTSDs}, (3) Reconciliation, Healing and Renewal (RHR), (4) Setsokotsane and (5) Saamwerk Saamtrek.

Economic growth, which has steadily weakened over the past five years, is expected to increase moderately over the medium term. Yet this rate of growth will not be sufficient to markedly reduce unemployment, poverty and inequality.



A substantial decline in revenue collection has imposed sharper limits on public spending. At the same time, the weak economic outlook and high levels of unemployment are likely to lead to increased demand for public services.

These factors guided the Department in its planning and resource allocations for the 2018/19 financial year. The Department will continue to explore opportunities to expand the budget envelope through, among others, appropriate use and management of the office and residential property portfolio under the custodianship of the Department. The Department also will continue to engage Provincial Treasury in relation to the budget allocation available for maintenance in order to responsibly and effectively manage and extend the life span of the fixed asset portfolio (both in respect of buildings and roads).

The Department in 2017/18 took steps to upscale its flagship job creation programme namely the Itirele Road Maintenance Programme and will continue to do so in 2018/19. The Department has set a target of 10 000 work opportunities to be created during the year under discussion.

Plans are also in place to incubate and retain the technical expertise required in the built environment as part of the ongoing efforts towards reclaiming our mandate as the infrastructure implementer of choice in the Province.

The Department remains committed to delivering on its mandate of providing the infrastructure required to facilitate the delivery of services that the citizens of the Province are entitled to in terms of the Constitution, to ultimately have all citizens of this Province share in the benefits of the promise of a better life for all.

JMmaluleee

HONOURABLE J M MALULEKE MEMBER OF THE EXECUTIVE COUNCIL DEPARTMENT OF PUBLIC WORKS AND ROADS

OFFICIAL SIGN-OFF

It is hereby certified that this Annual Performance Plan:

- was developed by the management of the Department of Public Works and Roads under the guidance of the MEC;
- was prepared in line with the current Strategic Plan of Department of Public Works and Roads (for the period 2015 2020);
- accurately reflects the performance targets that the Department of Public Works and Roads will endeavour to achieve given the resources made available in the budget for 2018/19.

Designation	Name	Signature
Acting Chief Financial Officer	Mr E Magole	Afron
Director: Planning, Monitoring and Evaluation	Ms H M Pretorius	Mart
Accounting Officer	Mr P Mothupi	
Executing Authority	MEC J M Maluleke	JMmaluleee

Contents

PA	RT /	A: STRATEGIC OVERVIEW11
OV	ERV	IEW BY THE ACCOUNTING OFFICER12
1.	VISI	ON
2.	MIS	SION
3.	VAL	.UES
4.	REV	VISIONS TO LEGISLATIVE AND POLICY MANDATES
	4.1	Constitutional mandates
	4.2	Legislative mandates
	4.3	Policy mandates
	4.4	Relevant court rulings
	4.5	Planned policy initiatives
5.	SITU	JATIONAL ANALYSIS
	5.1	Performance Delivery Environment
	5.2	Organizational Environment
	5.3	Strategic Planning Process
6.	OVE	RVIEW OF THE 2018/19 BUDGET AND MTEF ESTIMATES41
	6.1	Response to the vision of the Province
	6.2	Public Works Infrastructure
	6.3	Transport Infrastructure

	6.4	Community-Based Progamme
	6.5	Reprioritzation
	6.6	Procurement
	6.7	Receipts and Financing
	6.8	Payment Summary
PA	RT I	B: PROGRAMME AND SUB-PROGRAMME PLANS
7.	PRC	OGRAMME 1: ADMINISTRATION
	7.1	Performance indicators and annual targets per sub-programme
	7.2	Quarterly targets
	7.3	Risk Management
	7.4	Reconciling performance targets with the budget and MTEF
8.	PRC	OGRAMME 2: PUBLIC WORKS INFRASTRUCTURE
	8.1	Performance indicators and annual targets per sub-programme
	8.2	Quarterly targets
	8.3	Risk Management
	8.4	Reconciling performance targets with the budget and MTEF
9.	PRC	OGRAMME 3: TRANSPORT INFRASTRUCTURE
	9.1	Performance indicators and annual targets per sub-programme
	9.2	Quarterly targets
	9.3	Risk Management
	9.4	Reconciling performance targets with the budget and MTEF

10.	PRO	GRAMME 4: COMMUNITY- BASED PROGRAMME	
	10.1	Performance indicators and annual targets per sub-programme	
	10.2	Quarterly targets	
	10.3	Risk Management	
	10.4	Reconciling performance targets with the budget and MTEF	
PA	RT C	: LINKS TO OTHER PLANS	
11.	LINK	S TO THE LONG-TERM INFRASTRUCTURE AND OTHER CAPITAL PLANS .	
12.	PUBL	IC/ PRIVATE PARTNERSHIPS	
13.	PUBL	IC ENTITIES	
PA	RT D	: ANNEXURES	
ANN	IEXUR	E A: CHANGES TO THE STRATEGIC PLAN 2015 - 2020	
ANN	IEXUR	E B: PRESCRIBED SECTOR-SPECIFIC PERFORMANCE INDICATORS	
ANN	IEXUR	E C: PROJECT LISTS	
ANN	IEXUR	E D: DEFINITIONS	
ANN	IEXUR	E E: TECHNICAL INDICATOR DESCRIPTIONS	

PART A:

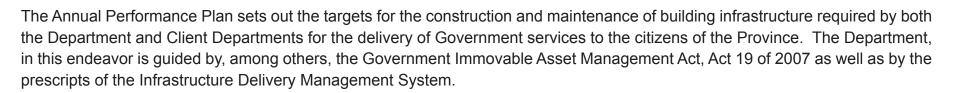
Strategic Overview



_____ Overview _____ By the Accounting Officer (HoD)

he Annual Performance Plan for 2018/19 sets out the performance indicators and targets for the Department's four budget programmes. The indicators and targets were drafted in order to achieve the Department's objectives and goals as articulated in the Strategic Plan for 2015 - 2020.

The focus of the Annual Performance Plan for 2018/19 and the MTEF budget allocations is to provide the infrastructure required for the delivery of services and in support of the socio-economic activities and strategic goals for the growth of the Province.



The progress made by the Department in relation to the Immovable Asset Register Enhancement Project (buildings) is set out in this Plan. The Department will continue to manage property leases and to pay rates and taxes that are accurately linked to the identified properties. The Department's financial allocation in respect of maintenance is inadequate to address the backlog and bring all Government properties to the required standards. The Department however continues to explore means of expanding the funding envelope and explore opportunities to alleviate the challenges in this regard.

The Department is planning to upgrade a total of 60 kilometres of gravel roads to a surfaced standard in 2018/19. Satisfactory progress has been registered on the rehabilitation of sections of Road P28/4 (Rooigrond) from Mahikeng to Lichtenburg. The scope of the project is the rehabilitation and upgrading of the road to a dual carriage way. It has already commenced and it is



anticipated that, barring unforeseen challenges, the Province can proudly deliver its first highway for the capital city of the Province in 2018/19.

The Expanded Public Works Programme is one of the flagship programmes of the Public Works sector. The challenge faced by the country is that progress made in bringing down the unemployment rate has been hampered by the poor local and global economic conditions of the past years. The rate of unemployment (for South Africa) was at 27.7% in 2017 (source: Statistics SA). The Department has upscaled its own job creation targets and is encouraging all public bodies to follow suit in order to bring about a turnaround in the upward trajectory of unemployment figures.

The Department remains committed to the planning and implementation of its projects and mandate in a manner that promotes and actualizes the Province's vision of Rebranding, Repositioning and Renewal. The Department will endeavour to execute its activities in such a manner that its gives expression to the underpinning philosophies of Saamwerk Saamtrek, promotion of the agricultural, culture and tourism sectors, the Setsokotsane approach, the development of rural areas (VTSD) and the promotion of a society that is conducive for reconciliation, healing and renewal to happen.

Through the Annual Performance Plan for 2018/19, the Department has made the necessary resource allocations in order to achieve the targets and goals that it has set for itself. The Department remains committed to continuous improvement and investment in its human capital to achieve an upward trajectory towards the creation of a better life for all and to meet the needs of its clients and citizens in a manner that is responsive, effective and resource-efficient.

MR PAKISO MOTHUPI HEAD OF DEPARTMENT DEPARTMENT OF PUBLIC WORKS AND ROADS

1. VISION STATEMENT

Delivery and maintenance of quality infrastructure for sustainable growth and development.

2. <u>MISSION</u>

To provide quality provincial infrastructure and ensure better service delivery.

3. <u>VALUES</u>

The vision and mission statements of the Department are underpinned by the following values:

- Client focus
- Professionalism
- Integrity
- Commitment
- Valuing of staff and mutual respect at all levels of the organization
- Accountability
- Compliance to the Public Service Code of Conduct

4. LEGISLATIVE AND OTHER MANDATES

There are no revisions to existing legislative mandates. The legislative and other mandates as pertaining to the Department include the following:

4.1 CONSTITUTIONAL MANDATES

The Department's mandate is derived from the Constitution of the Republic of South Africa, 1996 (Act 108 of 1996). Mandates that are exclusive to provinces as well as functional areas that share concurrent responsibility are outlined in schedules 4 and 6 of the Constitution.

4.2 LEGISLATIVE MANDATES

The list of Acts and Regulations assigned to and/or implemented by the Department include but are not limited to:

- **Transversal public sector acts** such as the Public Service Act, the Public Finance Management Act, the Labour Relations Act, the Division of Revenue Act etc.
- North West Land Administration Act 4 of 2001 the Act regulates the acquisition and disposal of immovable property owned by the Provincial Government within the geographical area of the North West Province.
- **Property Valuation Act 17 of 2014** the Act provides for the establishment of the Office of the Valuer General whose responsibility will be to provide valuation services to Government.
- **Property Valuers Profession Act 47 of 2000** the Act provides for the establishment of the Council for the Property Valuers Profession and incidental matters.
- **National Public Works Quantity Surveying Profession Act 49 of 2000** the Act provides for the establishment of the Council for the Quantity Surveying profession and incidental matters.
- **Government Immovable Asset Management Act 19 of 2007** the Act promotes a uniform, efficient and effective management of state immovable assets.
- **Construction Industry Development Board Act 38 of 2000** the Act provides for the establishment of the Board to promote the contribution of the construction industry in meeting national construction demand, provide strategic leadership to the construction industry stakeholders to stimulate sustainable growth, reform and improvement of the construction sector and to determine and establish best practice.
- Infrastructure Development Act 23 of 2014 the Act provides for the facilitation and coordination of public infrastructure planning, implementation and development and aims to improve the management of such infrastructure during all life-cycle phases.
- **Green Building Framework, 2001** the Framework promotes, inter alia, sustainable development, energy efficiency, reduction of greenhouse gas emissions etc.

4.3 POLICY MANDATES

The Strategic Plan for 2015 - 2020 and the Annual Performance Plan for 2018/19 are guided by the following strategies and policy pronouncements:

4.3.1 National Policy Outcomes, MTSF, the NDP & provincial priorities

Government recognized the fact that, despite improved access to services and increased expenditure on service delivery, the necessary outcomes to ensure adequate progress in creating a "better life for all" were not being achieved. In response, the Cabinet Lekgotla in January 2010 adopted the <u>outcomes approach</u> to planning. This approach requires unambiguous statements of the outcomes expected and clear indicators, baselines and targets in order to:

- focus on results;
- clarify the assumptions on which plans and resource forecasts are made;
- link activities to outcomes and outputs;
- improve coordination and alignment.

<u>The National Development Plan (NDP)</u> was endorsed by Cabinet early in September 2012. The primary aim of the NDP is to eliminate poverty and reduce inequality by 2030 through six areas of priority:

- uniting all South Africans around a common programme to achieve prosperity and equity;
- promoting active citizenry to strengthen development, democracy and accountability;
- bringing about faster economic growth;
- higher investment and greater labour absorption, focusing on key capabilities of people and the state;
- building a capable and development state;
- encouraging strong leadership throughout society to work together to solve problems.

Planning at provincial level with the view of giving expression to the NDP takes into account the developmental status, spatial development and primary economic sectors of the North West Province. Particular focus is placed on both the rural economy (due to the predominant rural character of the Province) as well as on the, provisioning, upgrading and the maintenance of economic infrastructure.

These are viewed as preconditions for overall economic growth and development and have significant potential to create employment. The Province also prioritizes the transformation of human settlements, promoting health and fighting corruption.

Government in 2014 confirmed that the <u>Medium Term Strategic Framework (MTSF</u>) is the key mechanism to achieve alignment between short- and medium term plans (e.g. sector plans and plans of the three spheres of Government) and the NDP. The MTSF identifies the critical actions to be undertaken during 2014 to 2019 to put the country on a positive trajectory towards the achievement of the 2030 vision. It identifies indicators and targets to be achieved in the period and contains Department-specific NDP targets in order to draw direct links between the NDP, MTSF and departmental Strategic Plans and APPs.

POLICY DESCRIPTION NDP **OUTCOME (PO)** Improved quality of basic education NO 1 Chapter 9 Improved health care and longer life expectancy Chapter 10 NO 2 NO 3 Build a safer country and reduce levels of crime and corruption Chapter 12 & 14 NO 4 Decent employment through inclusive economic growth Chapter 3 NO 5^1 A skilled workforce to support an inclusive growth path Chapter 9 NO 6^2 An efficient, competitive and responsive infrastructure network Chapter 4 NO 7 Vibrant, equitable and sustainable communities and food security for all Chapter 6 NO 8 Sustainable human settlements and improved quality of household life Chapter 8

17

The link between the policy outcomes and the NDP can be illustrated as follows:

¹Championed by the Department of Public Works and Roads

²Department of Public Works and Roads contribute through the EPWP

POLICY OUTCOME (PO)	DESCRIPTION	NDP
NO 9	A responsive, accountable, effective and efficient local government system	Chapter 13
NO 10	Environmental assets and natural resources that are well protected	Chapter 5
NO 11	Create a better South Africa, a better Africa and a better world	Chapter 7
NO 12	An efficient, effective and development-oriented public service and empowered and inclusive citizenship	Chapter 13
NO 13	An inclusive and responsive social protection system	Chapter 11
NO 14	Transforming society and uniting the country	Chapter 25

The Department also is a key role player in the implementation of Strategic Integrated Project (SIP) 4 of the National Development Plan. The objective of SIP 4 is to unblock the potential of the North West Province and one of the means of achieving that objective is through investment in bulk infrastructure which includes the provincial road network.

4.3.2 State of the Nation and State of the Province Addresses

The Strategic Plan of 2015 - 2020, as reviewed annually, is guided by the State of the Nation and State of the Province Addresses.

The response of the Department to the vision and directives contained in the State of the Province Addresses delivered by the Premier is outlined in item 4.5.1 of this document.

4.3.3 Other policy mandates

The list of other policy mandates governing the activities of the Department include, but are not limited to the following:

Road Infrastructure Strategic Framework for South Africa (RISFSA) - the policy provides for the planning and development of road infrastructure and provides guidelines for the redefinition of the South African road network. It assists Roads Authorities in the reclassification of existing road networks.

- Guidelines on the implementation of the Expanded Public Works Programme (EPWP) the objective of the Expanded Public Works Programme is to create short- and medium term work opportunities for the poor and unemployed as part of Government's Anti-Poverty Strategy. These work opportunities are combined with training with the aim to increase the employability of the lowly-skilled beneficiaries within the formal employment market. The programme targets four main sectors namely Infrastructure, Environment & Culture, Social and Non-State.
- **Departmental Policy on the Administration and Management of Assets** the policy provides directives on the administration and management of departmental assets.
- **Provincial Policy on State Housing** the policy provides guidelines on the allocation, rental administration and maintenance of state residential accommodation under the auspices of the Department of Public Works and Roads.
- SCM Policy for Infrastructure Procurement and Delivery Management the policy guides the Department to ensure that infrastructure delivery management is in accordance with the provisions of the regulatory framework for procurement and supply chain management.
- **Immovable Asset Management Policy** the policy provides guidelines on the management and recording of immovable assets under the custodianship of the Department.
- **Provincial Preferential Procurement Framework Policy** the broad purpose of the Provincial Preferential Procurement Policy is to use public procurement as a lever to promote socio-economic transformation, empowerment of small enterprises, rural and township enterprises(VTSD), designated groups and the promotion of local suppliers and local industrial development.

19

4.4 RELEVANT COURT RULINGS

None.

4.5 PLANNED POLICY INITIATIVES

4.5.1 Provincial profile

The North West Provincial Government has committed itself in the fifth administration to the implementation of the Radical Socio-Economic Transformation Agenda to address developmental challenges in order to bring about a more equitable distribution in the access to social services and economic opportunities.

In achieving these objectives and also due to the predominant rural character of the Province, particular focus must be placed on prioritizing rural areas as well as on the upgrading, provision and maintenance of economic infrastructure as the precondition for overall economic growth.

The challenges facing the Department in responding to the directives include the following:

- Infrastructure delivery backlogs, particularly in respect of road/transport infrastructure.
- Inheritance of unequal spatial distribution of infrastructure resulting in rural areas that do not have access to basic social and economic services.
- Budgetary challenges in addressing backlogs in infrastructure delivery.
- High levels of unemployment.

The North West Provincial Government's Vision of Rebranding, Repositioning and Renewal are underpinned by the following concretes:

- Promotion of the agricultural, culture and tourism sectors (ACT)
- Rural development focus (villages, towns & small dorpies {VTSDs})
- Reconciliation, Healing and Renewal (RHR)
- Setsokotsane
- Saamwerk Saamtrek

The Department's response and contribution towards these guiding philosophies over the MTEF period which this Annual Performance Plan covers include, but are not limited to the following projects:

Philosophy	Outcome	Outcome Project Activity			
ACT RHR	Infrastructure development in support of unblocking social, economic and tourism opportunities	Expansion and maintenance of the provincial road network	Continued expansion and maintenance of the provincial road network to support tourism as well as the agricultural sector.	Entire Province	
VTSD Saamwerk Saamtrek	Infrastructure development in support of service delivery	Infrastructure provision on behalf of Client Departments	Construction of clinics, schools, libraries, offices for traditional authorities, office accommodation etc.	Entire Province	
		Maintenance and management of facilities / Government offices	Maintenance (planned and day-to- day) of Government facilities and general management of Government facilities and the Immovable Fixed Asset Register of the Department.	Entire Province	
	Skills development	Development of in-house capacity in technical disciplines	Creation of a virtual Centre of Excellence to develop internal capacity by harnessing the existing unemployed university graduates in the built environment and within the Department, through developing a practical training approach in order to produce professionally trained and registered personnel.	Mahikeng	
	Skills development & job creation	Establishment of brick- making plants	Establishment of brick-making plants with the intention of creating self- sustainable SMMEs.	 ✓ Lebalangwe ✓ Dryharts ✓ Bloemhof ✓ Christiana ✓ Kagisano Molopo ✓ Mahikeng ✓ Ramatlabama ✓ Tswaing ✓ Ratlou ✓ Moretele ✓ Ventersdorp 	

Philosophy	Outcome	Project	Activity	Area
	Use of state procurement as an instrument of secondary redistribution to alter primary income distribution as a means to address historic socio-economic imbalances by means of creating employment and business opportunities for designated groups in the South African society.		All quotations from the value of R1, 00 to R500 000.00 are hundred percent (100%) sourced locally in support of the VTSD initiative. Projects of R500 000 and above are advertised and sourced through competitive bidding processes. In all projects with a contract value of R30 million and above, thirty percent (30%) is sub-contracted to the VTSD compliant service providers.	Entire Province
Setsokotsane RHR	TargetedinterventionsinidentifiedareasinconjunctionwithotherGovernmentDepartmentsand LocalMunicipalities	and support required are guided by the needs as	Grass-cutting. Maintenance and general cleaning. Pothole patching.	Entire Province

5. <u>SITUATIONAL ANALYSIS</u>

5.1 PERFORMANCE DELIVERY ENVIRONMENT

As the sole custodian of provincial state-owned immovable assets, the Department is responsible for the planning, acquisition, management and disposal of state-owned immovable properties in respect of both the road and building infrastructure sectors.

The Department also continues to provide leadership in the implementation of the EPWP by public bodies in the Province.

The demand for the services rendered by the Department is driven by the following:

- Condition of buildings as per building condition assessments.
- Condition of the road network (the Visual Condition Index [VCI] which is used to categorize the road condition, ranging from very poor to very good).
- Accommodation needs of Provincial Government Departments.
- Responsibility to facilitate access to socio-economic opportunities by providing transport infrastructure.
- Creation of job opportunities and skilling of people through labour-intensive programmes.

5.1.1 Governance matters

The Department registered a significant improvement in the performance assessment of the quality of generic management practices as assessed during the 2016/17 financial year.

The methodology developed for this assessment is the Management Performance Assessment Tool (MPAT). The moderation is done annually by the Department of Performance Monitoring and Evaluation in collaboration with the Offices of the Premier, National and Provincial Treasuries, the Office of the Public Service Commission and the Department of Public Service and Administration. Key performance areas moderated are Strategic Planning, Human Resource Management, Financial Management and Governance.

The Department achieved the fourth place among Provincial Departments assessed as part of MPAT 1.6 and MPAT 1.7 (2017/18 financial year)

The Department received a qualified audit opinion in respect of the financial statements for the 2016/17 financial year. The Department drafted an Audit Action Plan to address all audit issues identified by the Auditor General.

5.1.2 <u>Problem statement – general challenges encountered by the Department include the following:</u>

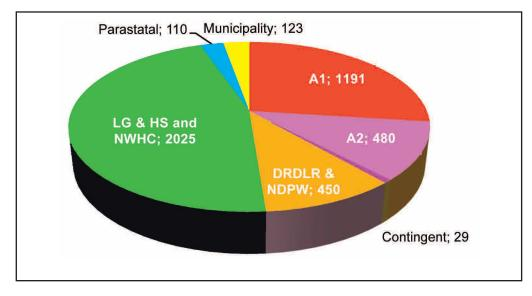
- Capacity constraints in relation to technical skills in the construction sectors of buildings and roads.
- Inadequate budget to fully address the provincial needs and priorities in relation to transport infrastructure.
- Inadequate budget to fully address the provincial needs and priorities in relation to maintenance of both state buildings and the provincial roads network.
- Inadequate budget for payment of rates and taxes on state-owned facilities.
- Inadequate budget to conduct condition assessments on all state-owned facilities in compliance with GIAMA requirements.

5.1.3 <u>Problem statement – challenges encountered in the delivery and management of state-owned</u> <u>assets (building infrastructure)</u>

5.1.3.1 <u>Provincial Immovable Asset Register for buildings (IAR):</u>

The provincial Immovable Asset Register (IAR) is currently aligned with the Minimum Requirements of an Immovable Asset Register as published by the National Treasury and is furthermore in line with the Accounting and Reporting for Immovable Assets (Property) prescripts published in March 2017. The Department has progressed from a qualified audit opinion on immovable building assets to an unqualified audit opinion in the 2015/16 and 2016/17 financial years respectively.

The IAR has a total portfolio of 4 408 recorded land parcels of which 1 191 is disclosed in the Annual Financial Statements at a value of R2 637 743 454.



The chart below depicts the categorization of land parcels contained in the IAR database:

The land parcels in the current Immovable Asset Register are categorized as follows:

- A1: Vested in the name of the Province
- A1: Included some former Model C Schools
- A2: Deemed provincial due to dominant function
- Municipality: Provincial function on municipal land
- DRDLR & NDPW: Provincial function on national land
- Dept of Local Govt and Human Settlements
- Contingent: Provincial function on non-state land or un-surveyed land

25

• Parastatal: Housing Board, Housing Development Board, NW Development Corporation, etc

5.1.3.2 Immovable Asset Register (IAR) System:

In order to fully comply with the requirements of GIAMA it is imperative that the Department has and maintains a full view of its asset base (whether state-owned or leased). This asset base enables the Department to prepare asset management plans and budgets, manage projects and to capitalize assets as and when projects are completed.

The Department is in the process of exploring initiatives that can assist with funding for the acquisition of a suitable, integrated asset management solution. Included in the initiatives being explored with the intention of expanding the budget envelope is the disposal of non-core state-owned houses, i.e. residences other than those required in terms of the Ministerial Handbook. This initiative can result in further savings as the Department is currently incurring expenditure in terms of municipal rates and maintenance of these properties.

5.1.3.3 Operation Bring Back (OBB):

The Public Works sector (National & Provinces), as the custodian of state land intends to take the lead in reclaiming state properties that have been misappropriated or unlawfully occupied with the necessary assistance of other key custodians as defined. An Operation Bring Back programme will be launched by the Public Works sector to specifically deal with (i) identifying, (ii) investigating and (iii) recovering possible assets where state properties have unlawfully / to the detriment of the state been:

- disposed of other than through a proper transfer to another state custodian, private individuals, companies or trusts;
- transferred incorrectly/ unlawfully;
- occupied unlawfully or encroached upon;
- sold and transferred at below market value without valid reasons.

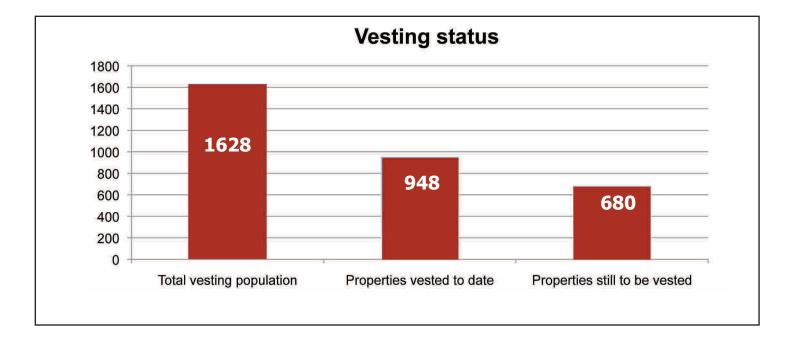
Due to resource constraints (financial and personnel), the Province has not yet been able to embark on initiatives in preparation for the OBB programme launch. OBB is a focused project which requires dedicated, specialized, focused and security-cleared resources.

Based on the approach defined in the draft terms of reference document and the resource constraints of the Department, it is estimated that approximately R2.5 million will be required to successfully undertake a focused OBB program over a period of 12 months.

5.1.3.4 <u>Vesting and physical verification:</u>

Due to capacity constraints at the District Offices, the progress on physical verification has been slower than anticipated. The Department, in conjunction with a service provider will conduct physical verification of 300 properties in the custody of North West Provincial Government in the 2018/19 financial year.

The vesting status is indicated on the graph below:



The main challenges experienced in the vesting process are as follows:

- Unavailability of key documents (e.g. title deeds, Surveyor General diagrams, signed minutes of the vesting committee meetings etc.) that are required to support vesting submissions.
- Unavailability of historic information to support use of the property prior to April 1994.

The Department continues to work closely with other custodians through GITC Forums and GITC task teams established to resolve these issues, as they are not unique to North West Province.

5.1.3.5 <u>Compliance with GIAMA requirements:</u>

The Department of Public Works and Roads is the sole custodian of provincial state-owned immovable assets (land, buildings and facilities) and as such is responsible for the implementation of GIAMA. Subsequently, the DPW&R has established the provincial GIAMA Forum to serve as a consultative forum between the Department, Provincial Treasury, the Office of Premier, the North Provincial Legislature and all other provincial User Departments. The Forum meetings are scheduled during May, August, November and February annually and forms part of the audit processes as required by the Auditor General.


The DPW&R further participates in the national GIAMA Technical Committee (GITC) Forum meetings that are chaired by the national Department of Public Works. This Forum comprises all nine (9) provincial Public Works Departments as well as National Treasury and the national Department of Rural Development and Land Reform. The GITC meetings are hosted on a quarterly basis.

The main challenge faced by the Department is the late or non-submission of User Asset Management Plans (U-AMPs) by provincial User Departments which in turn compromises the credibility and completeness of the provincial Custodian Asset Management Plan (C-AMP).

5.1.3.6 <u>Technical Condition Assessments:</u>

In terms of section 13(1)(d) of GIAMA, the Department is required to conduct technical condition assessments every five (5) years for all provincially-owned office buildings and state domestic facilities (clinics, hospitals, schools, early learning centres, etc.).

Since 2009, the Department has conducted technical condition assessments on 2 652 out of 13 286 facilities. The condition assessment outcome is as follows:

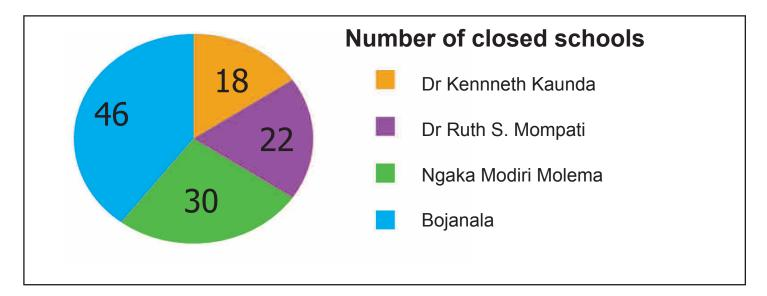


DPW&R facilities:

Over 30% of state buildings are in poor condition, 46% of facilities are in a fair state, 23% is in a good state and only 1% is assessed to be in an excellent condition. All of these building and facilities require urgent refurbishment, repairs and upgrades to be habitable and fit for purpose. The challenge facing the Department is the inadequate annual budget allocation for condition assessments. The Department requires at least R59 million as a once-off allocation to do all condition assessments in order to compile a comprehensive, consolidated maintenance plan. This maintenance plan should direct the infrastructure budget allocations per maintenance priorities and thereafter as per the normal requirements for the next five (5) years until the next cycle starts.

Closed educational facilities:

The Department of Education and Sport Development has surrendered back to the DPW&R 116 schools which were closed or merged as a result of the national rationalization of the schools programme. The distribution of schools as per District is as follows:



The DPW&R has engaged all Provincial Departments on the availability of closed schools for alternative utilization such as office accommodation. The aim is to utilize these closed schools so as to minimize the cost of leased office accommodation.

The Department is also in the process of issuing a notice to the public, NGOs, SETAs and communities to inform them of the availability of closed schools. Non-Governmental Organizations are granted caretaker status and permission-to-occupy in order to minimize vandalism of schools.

Some closed facilities have been returned to relevant traditional authorities to cater for community projects and other socio-economic initiatives.

5.1.3.7 <u>Public Works Infrastructure:</u>

<u>General</u>:

The construction industry is crucial to South Africa's economic growth and contributes a significant portion of the Gross National Product. Also, it plays a critical role in development and contributes considerably to South Africa's Gross Domestic Product.

Gross Fixed Capital Formation (GFCF) is an indicator of investments in fixed assets by Government, public enterprises and private businesses. During 2016, total nominal expenditure on construction works and related activities totaled approximately R420 billion and the sector generated an estimated 1,483,000 employment opportunities across the formal and informal sectors. Infrastructure investment (GFCF) was approximately 19.6% of GDP for 2016, with public sector infrastructure investment contributing 6% to GDP. However, 140000 construction jobs were shed between the first and third quarters of 2017 and the construction industry growth rate contracted by 0.8% quarter-on-quarter in Q1 2017 and by 0.5% quarter-on-quarter in Q2 2017 (source: Statistics SA).

The table below sets out the contribution per Province to employment in the construction industry (source: CIDB 2017). The table shows an increase of 2% from 2015 to 2017:

Provinci	Provincial contribution to construction employment									
YEAR & QTR	RSA	E CAPE	GAUTENG	KZN	W CAPE	N CAPE	FREE STATE	M/LANGA	LIMPOPO	NW
2017 Q2	100%	10%	28%	17%	16%	2%	4%	8%	9%	6%
2017 Q1		11%	30%	15%	15%	2%	4%	7%	10%	6%
2016 Q4		12%	27%	15%	16%	1%	4%	8%	11%	5%
2016 Q3		12%	27%	14%	16%	2%	4%	9%	11%	5%
2016 Q2		11%	28%	16%	15%	2%	4%	8%	11%	6%
2016 Q1		10%	27%	18%	15%	2%	4%	7%	12%	4%
2015 Q4		12%	28%	17%	15%	2%	4%	9%	9%	5%
2015 Q3		12%	27%	19%	13%	2%	4%	7%	10%	4%

Centre of Excellence:

In the CIDB Construction Monitor report for Quarter 3 of 2017, it is stated that contractors report that access to skilled labour is becoming a significant constraint to business growth. The same report states that member organizations of the Consulting Engineers South Africa (CESA) report that they are experiencing difficulties in recruitment for engineers and technical occupations. The DPW&R have over years reported similar difficulties in recruiting suitably-qualified personnel in the scarce skills and technical disciplines.

The Department is planning to develop a virtual Centre of Excellence as an intervention to address this challenge. The intention is to develop internal capacity by harnessing the skills and expertise of existing unemployed university graduates in the built environment and within the Department, through developing a practical training approach in order to produce professionally trained and registered personnel. The process will also facilitate the recruitment of registered professionals into key vacant posts targeting middle management level. The Department will incubate officials with the required skills, expertise in practical knowledge and not only better serve our clients but also reduce our dependency on external consultants.

With the assistance of the Ikatisong School of Governance and the Council for the Built Environment, 24 candidates will undergo a candidacy programme to pilot this concept. The disciplines covered are electrical engineering, quantity surveying, architecture, structural and civil engineering.

Green buildings:

The infrastructure sector recognizes that conventional construction methods have the ability to deliver quality infrastructure but that there is a need to explore more cost-effective technologies with faster turnaround time and which is more energy-efficient and environmentally-friendly. In response to these challenges, alternative building methods and services are being piloted and implemented by the Department.

The alternative building methodology includes the following:

- The use of prefabricated modules which are an aggregate of cement, ash, fibre, recycled polystyrene and polymer for wall panels also results in cost savings.
- Recycling sewer water.
- More energy-efficient glazing methods.
- Energy-efficient lighting systems.
- Use of solar panels.

The anticipated advantages are:

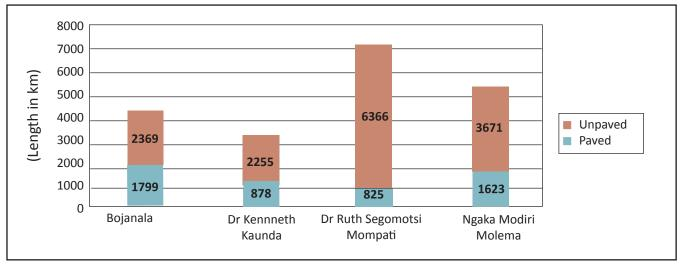
- Walling systems:
 - \checkmark Cost savings of approximately 30% for the walling systems.
 - ✓ Faster construction time.
 - ✓ Better thermal properties resulting in better ambient temperature inside the classrooms.
 - ✓ Better fire resistance of the structures. Normal brick and mortar structures have a fire resistance rating of 2 hours, while the fire resistance of the alternative building materials is 4 hours.
 - The acoustic properties of the alternative building materials are also better than conventional building materials. Sound transmission from one classroom to the other will be much less using the alternative building methods.
 - ✓ Using the alternative building materials also assists South Africa with its waste material management challenge, as the walls are constructed out of waste material thus lessening the burden of waste management in the country.
 - \checkmark The turnaround time in terms of project completion is improved

- Water use savings.
- More electricity-efficient buildings.
- Better thermal comfort in the buildings.
- Compliance with health and safety regulations.
- Access to the buildings for the physically-challenged.
- Lower maintenance requirements.

The Department is striving to be responsive and compliant with Government policies aimed at protecting the environment in a sustainable manner. In support of this goal, new infrastructure projects are designed to cater for the installation of energy-saving LED lights and placement of windows in such a manner that the light/temperature ratio in rooms is in compliance with the SANS 10400.

5.1.4 Problem statement – challenges encountered in the delivery and management of the provincial road network

The condition of provincial road network is assessed regularly and reported every year in the Road Asset Management Systems (RAMS) report. This assessment is done with the view of informing future planning and financial requirements for upgrading and maintenance of the road network.



The graphs below illustrate the findings contained in the RAMS report:

Figure above depicts the road network distribution between paved and unpaved categories

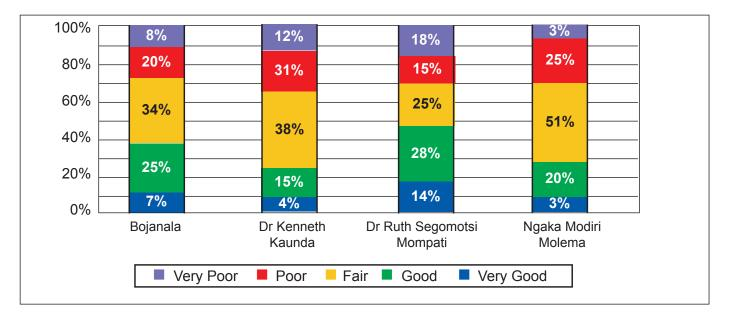


Figure above depicts the condition distribution of the paved roads per District

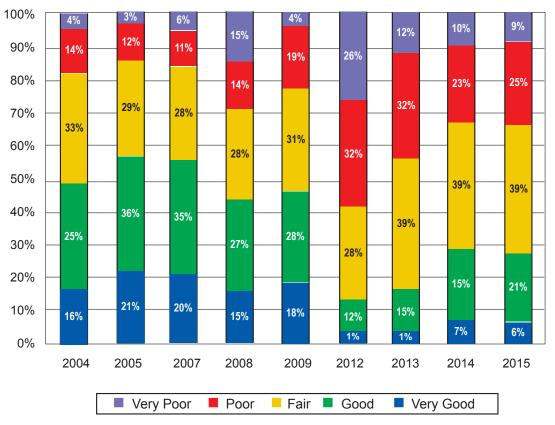


Figure above presents the road condition analysis from 2004 to 2015

The figures above illustrate the condition of the paved road network in the Province. The percentage of roads in a good and very good condition has improved from 13% in 2012 to 27% in 2015. Of concern is the high percentage or roads (39%) in a fair condition, as this category tends to deteriorate quickly during the rainy season.

The RISFSA manual recommends that roads in a poor or very poor condition should not be at a percentage higher than 10% of the total network. In the North West Province however, the total percentage of roads in these categories is at 34%.

This indicates that a review of the funding model for the road infrastructure programme is required as the current allocation is inadequate to bring the network condition to the required levels. The Department is exploring alternative delivery models to improve efficiency and expand the funding envelope required for the expansion and management of the life cycle of the provincial road network.

One of the interventions to be implemented in 2018/19 is the establishment of a Provincial Roads Agency. The main functions of the Roads Agency will be the planning, design, construction, maintenance and control of the provincial road network (excluding national and municipal roads).

The Department is also exploring the use of alternative methods and materials for surfacing of gravel roads, namely paving and use of rubber inter-locking tiles.

The Department is using labour-intensive construction methods in infrastructure delivery projects, inclusive of road construction and road maintenance projects. The Itirele Road Maintenance Strategy, as implemented by the Department is specifically designed to optimize the use of EPWP beneficiaries for road maintenance activities such as grass cutting, bush clearing, road signage etc. All Programmes contribute towards the job creation plan for the Department, and the combined target for the Department is captured under item 10 of this document.

5.1.5 <u>Problem statement</u> - challenges in the management and execution of the Expanded Public Works <u>Programme (EPWP)</u>

5.1.5.1 <u>Economic Environment</u>

The poor economic growth rate continues to negatively impact on delivery in terms of addressing the Department's mandate within the context of the budgetary challenges facing the Province as a whole.

The Quarterly Labour Force Survey for the third quarter of 2017 released by Statistics South Africa indicated that employment grew by 92 000 in the third quarter of 2017. However, this growth was off- set by an additional 33 000 job seekers during the same period, resulting in a stable unemployment rate of 27.7%.

While the official unemployment rate remained unchanged quarter-to-quarter at 27.7%, it is still 0.6 of a percentage point higher compared to the same period last year. The expanded unemployment rate which includes those who wanted to work but did not look for work increased by 0.2 of a percentage point in the third quarter of 2017 to 36.8%.

5.1.5.2 <u>Social Environment</u>

The challenges of poverty, unemployment and inequality impact directly on, and shape the environment in which the Department implements its mandate. The unemployment rate in the Province, as at the end of the second quarter of 2017 was 0.1 of a percentage point down on a year-on-year basis. The expanded unemployment rate in the North West Province was at 42% at that point, which is 0.6 of a percentage point on a year-on-year basis (source: Statistics SA).

5.1.5.3 <u>Technological Environment</u>

The EPWP Reporting System is a national system developed and managed by the National Department of Public Works. The North West Province is dependent on this system for EPWP reporting purposes. This system is decentralized and accessible to every public body that participates in the EPWP in the Province for monitoring and reporting purposes. Public bodies are expected to create data capturing capabilities to ensure credible reporting.

As reported in previous Annual Performance Plans, many public bodies use data capturers that are employed on short-term contracts which result in a high turnover of staff. New data capturers thus need to be recruited and trained every year which is time consuming and it results in under-reporting and/or poor quality of reporting.

5.1.5.4 Legal Environment

The employment of people in the Expanded Public Works Programme is mainly guided by the Ministerial Determination: Expanded Public Works Programme and Code of Good Practice for Public Works Programmes.

The Programme subscribes to the decent work agenda by adhering to the following laws and universal principles:

- **Equality** men and women should receive equal pay for work of equal value, furthermore, there should be no discrimination against persons in their employment and occupation on the basis of their race, colour, sex, religion, political opinion, national extraction or social origin.
- Freedom from forced labour work or service should not be exacted from any person under the menace of any penalty including for example, work should not be exacted from any person as a means of political coercion.
- **Freedom of association** workers and employers should have the right to establish and join organizations of their own choosing, without previous authorisation.
- Minimum age limits a person under the age of 16 should not be employed or work.
- **Health and safety** all appropriate precautions shall be taken to ensure that all workplaces are safe and without risk of injury to the safety and health of workers in line with COIDA and the OHS Act.
- Protection of wages wages should be paid in cash money and wages should be paid regularly.
- **EPWP minimum wage and employment conditions** are adhered to as guided by the Ministerial Determination.

5.1.5.5 <u>Performance Environment</u>

The Expanded Public Works Programme is in its 3rd phase of implementation. Performance for the 2014 - 2019 Strategic Plan period is as follows:

Financial	Overall Provincial Performance	Overall Provincial Performance on work opportunities created							
Year	Target	Performance							
2009/10	38 988	37 611							
2010/11	44 286	43 864							
2011/12	57 828	55 745							
2012/13	77 372	61 625							
2013/14	100 577	77 486							

Financial	Overall Provincial Performance on work opportunities created							
Year	Target	Audited Performance						
2014/15	40 154	85 671						
2015/16	45 140	19 599						
2016/17	48 292	42 123						
2017/18	52 976	-						
2018/19	55 784	-						

The EPWP Phase 3 targets for the 2015 - 2020 Strategic Plan period are as follows:

5.2 ORGANIZATIONAL ENVIRONMENT

The Department of Public Works and Roads has finalized its organizational structure for the Public Works sector and effected the changes proposed after consultative sessions with the Office of the Premier and the Department of Public Service and Administration. The Department has commenced with the job evaluation process in relation to the proposed new positions.

However, it should be noted that a parallel process of developing a generic structure for sector Departments implementing the Transport Infrastructure Programme has since commenced and this process delayed the finalization of the organizational structure. The Minister of Public Service and Administration will only be able to approve a structure which takes into cognizance the generic structure for the Transport Infrastructure sector.

The Department's overall vacancy rate stands at 11%. The vacancy rate at SMS level is at 14%. The recruitment process in respect of the filling of the two remaining vacant SMS positions is at an advanced stage. A total of 128 vacant posts have been filled as at the end of the third quarter of 2017/18. The filling of 234 advertised critical vacant posts has commenced.

In order to ensure that employees receive training and development to address performance and skills gaps, 1185 employees at various levels and occupations have undergone relevant development programmes as at the end of the third quarter of 2017/18.

5.3 DESCRIPTION OF THE STRATEGIC PLANNING PROCESS

The first draft of the Annual Performance Plan for 2018/19 was submitted to the Office of the Premier on 31 July 2017. The second draft was submitted on 31 October 2017.

6. OVERVIEW OF THE 2018/19 BUDGET AND MTEF ESTIMATES

6.1 RESPONSE TO THE VISION OF THE PROVINCE

The Department has incorporated North West Provincial Government's vision of Rebranding, Repositioning and Renewal, which is underpinned by the five concretes, as follows:

• Arts, Culture & Tourism and Reconciliation, Healing & Renewal

The Department will continue to upgrade and maintain the provincial road network to support economic activities such as tourism and the agricultural sector to grow the economy and create employment opportunities. As part of the planning phase, the Department will conduct research to identify roads related to tourism destinations in the Province in order to assess their condition.

• Villages, Towns & Small Dorpies (VTSDs) and Saamwerk Saamtrek

The Department is the implementing agent for construction of, inter alia, clinics, hospitals, schools, libraries, offices of traditional authorities, office accommodation and access roads (by using labour intensive methods). The Department's approach is to, as much as possible, appoint contractors and labour from local communities through community liaison officers.

The Department is planning and implementing day-to-day maintenance and repairs of Government facilities in partnership with other / User Departments. The Department is also championing the establishment and construction of brick-making plants to create sustainable SMMEs.

Setsokotsane

As part of the ongoing commitment to improve social and living conditions of our communities, particularly in rural areas, the Department participates in the Setsokotsane programme through activities such as maintenance and repairs of roads e.g. guardrail repairs, clearing of culverts, replacement of road signs and road markings as well as pothole patching.

The response and contribution of the Department towards mentioned guiding philosophies over the MTEF is reflected in the targets and resource allocations reflected in the Annual Performance Plan.

6.2 PUBLIC WORKS INFRASTRUCTURE

The Department will require an additional R140 million as an intervention from Provincial Treasury for the payment of municipal rates and taxes to cater for the newly-built infrastructure assets.

The building infrastructure projects planned (both in respect of projects already under construction and new projects) include the following:

- Construction and replacement of high-voltage switchgear at the Garona Government building at the cost of R4 million.
- Construction of an official residence for the Premier at the cost of R22 million in 2018/19. The final phase will be completed in 2019/20 at the cost of R32 million.
- The expenditure provided in respect of infrastructure design projects totals R12.8 million for the period 2018/19.
- Construction of new offices for sub-district office of the Department of Public Works and Roads in Vryburg at a cost of R20 million. The workshop will be used to maintain and repair yellow fleet vehicles and for storage purposes.
- Rehabilitation and renovation of the auditorium at the Moretele Office Park (Phase 2b), inclusive of the kitchen, covered carports, health stores, the gate house and the departmental maintenance and repairs warehouse, at a cost of R15.3 million in the 2018/19 financial year.
- Renovations at three hospitals in the Dr Kenneth Kaunda District at a cost of R4.5 million will commence in the 2018/19 financial year.

• The Department made provision for an amount of R88.4 million over the MTEF period for day-to-day maintenance activities e.g. maintenance and repairs of Government-owned residences and buildings, painting of internal and external walls and roofs as well as for geyser replacements where required.

6.3 TRANSPORT INFRASTRUCTURE

The challenges in relation to the inadequate equitable share allocation for transport infrastructure are discussed in more detail under item 5.1.4 of this document. The transport infrastructure projects planned (both in respect of projects already under construction and new projects) include but are not limited to the following:

- Design and construction of the Dr Moroka street bridge (street level crossing) in Rustenburg will resume, to be funded from the Provincial Road Maintenance Grant (PRMG).
- Phase 2 of the upgrading of Road P124/1 Dwarsberg to Derdepoort road, to be funded from the PRMG.
- Upgrading from gravel to surfaced standard of the road between the villages of Manamolela to Kopela to Witpan resumed in 2017/18 and will continue in 2018/19 at a cost of R32 million funded through the provincial equitable share allocation.
- Upgrading from gravel to surfaced standard of the provincial roads between Manthe and the villages of Pitsong, Dikhuting, Graspan, Mothanthanyane, Longaneng, Molelema up to Matsheng at an estimated cost of R31 million in 2018.
- Rehabilitation of Road P28/4 from Mahikeng to Lichtenburg (dual carriage highway).

6.4 COMMUNITY-BASED PROGRAMME

The Programme will champion the implementation of the Itirele Road Maintenance Programme with the purpose of upscaling the creation of work opportunities and income support to poor and unemployed people through the use of labour-intensive delivery mechanisms in routine road maintenance activities.

6.5 **REPRIORITIZATION**

The Department has corrected the misallocation between Inventory: Medical Supplies to Consumable Supplies in the financial years 2018/19 and 2019/20. The procurement of printer cartridges and toners has been decentralised to sub-programmes for proper management and cost control.

An amount of R277 million was reprioritized from Municipal Agency to Municipal Bank Accounts in order to correct a misallocation.

An amount of R8 million identified as savings from fleet services and travelling & subsistence allowances have been re-allocated to relieve the budget pressure expected in relation to Compensation of Employees – the budget pressure is as a result of the anticipated filling of vacancies in the 2018/19 financial year.

An amount of R15 million was re-prioritized from Other Fixed Structures to Road Maintenance and Repairs at District level.

6.6 **PROCUREMENT**

The Department, when procuring goods and services is guided by prescribed national policy frameworks and the Provincial Preferential Procurement Framework. The Supply Chain Management processes are fully operational and employees were trained during 2017/18 in respect of new procurement guidelines. The Department has also advertised and appointed key personnel in critical vacancies in the Supply Chain Management Directorate during 2017/18 to support effective and efficient procurement processes.

6.7 RECEIPTS AND FINANCING

Summary of receipts

The table 1.1 below indicates the sources of funding for the period 2014/15 to 2020/21 financial years. The table also illustrates the comparative figures for previous budgeted receipts against the projected estimates.

Table 1.1 : Summary of receipts

		Outcome			Adjusted appropriation	Revised estimate	Medium-term estimates		
R thousand	2014/15	2015/16	2016/17		2017/18		2018/19	2019/20	2020/21
Equitable share	1 641 877	1 854 664	1 797 298	1 908 955	1 886 490	1 952 548	2 001 031	2 164 303	2 312 504
Conditional grants	695 643	805 044	898 264	936 070	989 725	989 725	939 435	1 000 196	1 055 207
Departmental receipts	33 958	30 186	46 984	50 038	50 038	50 038	53 539	56 753	59 877
Total receipts	2 371 478	2 689 894	2 742 546	2 895 063	2 926 253	2 992 311	2 994 005	3 221 252	3 427 588

The national Conditional Grants(PRMG and EPWP Integrated Grant) comprises 31.7 % of the total receipts in 2018/19. The total grant allocation shows a decrease from 2016/17 to the projected allocations for the 2019/20 financial year.

Equitable Share

The significant fluctuation in expenditure between the 2014/15 and 2016/17 financial years is as a result of an additional allocation of R100 million for payment of accruals related to road projects. An additional allocation was also received to settle arrears in respect of municipal rates and taxes owed to Local Municipalities. The equitable share contributes 67% of the total departmental budget allocation from the 2014/15 financial year onwards. The equitable share shows growth of 7% over the 2018/19 MTEF period which is 2.3% above the consumer price index (CPIx) recorded in December 2017.

Conditional Grants

Expanded Public Works Programme Integrated Grant for Provinces

The purpose of the grant is to incentivize provincial departments to expand work creation efforts through the use of labour intensive delivery methods in identified focus areas. The grant is allocated and implemented in accordance with EPWP guidelines. The Department will continue to expand the use of labour-intensive methods in both construction and maintenance activities and projects. The grant is performance-based and cannot be accurately projected for the two outer years of the MTEF period.

Provincial Roads Maintenance Grant

The purpose of the grant is to (i) supplement provincial investments and support preventative, routine and emergency maintenance on provincial road networks, (ii) ensure that provinces implement and maintain road asset management systems and (iii) promote the use of labour-intensive methods in road maintenance.

The Department will continue to comply with the prescripts of the Road Infrastructure Strategic Framework for South Africa (RISFSA) which directs that 5% of the allocation be ring-fenced for road safety appraisals and condition assessment inspections. The Road Asset Management System (RAMS) has been allocated an amount of R30 million to ensure that the system's requirements are implemented and maintained properly in accordance with Technical Method of Highways (TMH) 22.

Summary of departmental receipts collection

		Outcome		Main appropriation	Adjusted appropriation	Revised estimate	Me	dium-term estimates	
R thousand	2014/15	2015/16	2016/17		2017/18		2018/19	2019/20	2020/21
Tax receipts	-	-	-	-	-	-	-	-	-
Casino taxes	-	-	-	-	-	-	-	-	-
Horse racing taxes	-	-	-	-	-	-	-	-	-
Liquor licences	-	-	-	-	-	-	-	-	-
Motor vehicle licences	-	-	-	-	-	_	-	-	-
Sales of goods and services	29 123	27 269	37 294	42 029	42 029	42 029	43 050	45 738	48 255
Transfers received	-	-	-	-	-	-	-	-	-
Fines, penalties and forfeits	-	-	-	-	-	-	-	-	-
Interest, dividends and rental on land	18	22	50	9	9	9	9	15	16
Sales of capital assets	1 114	726	5 740	5 000	5 000	5 000	6 300	6 500	6 858
Transactions in financial assets and lia	3 703	2 169	3 900	3 000	3 000	3 000	4 180	4 500	4 748
Total departmental receipts	33 958	30 186	46 984	50 038	50 038	50 038	53 539	56 753	59 877

Table 1.2 : Summary of departmental receipts collection

The Department registered a significant increase in revenue collected during 2017/18 which is attributable to the sale of old and unserviceable yellow fleet assets. The same trend is projected for 2018/19 as the last batch of identified yellow fleet assets will be disposed of in this period.

The decrease in revenue collected for the year 2015/16 as compared to 2014/15 and 2016/17 was as a result of late transfers of rental payments from other Departments. In 2018/19, the Department will conduct verifications in respect of legality of occupied Government-owned residences in order to document occupation and those obligated to pay rentals, correctly. The eviction of rental defaulters will continue through the use of the services of the Sheriff of the Court.

Interest, dividends and rent on land relate to the income received on outstanding staff debts. The income received on this classification is inconsistent and marginally low. The Department registered an increase in the 2016/17 financial year, which was attributable to income received from loss recovery in relation to negligent loss of departmental assets. The income will further decline in the next MTEF period due to the nature of the income.

Sales of capital assets relate to the sale or disposal of redundant, dilapidated and obsolete yellow fleet and building infrastructure. The Department recorded an amount of R18.3 million in the 2017/18 financial year from the sale and auction of such capital assets. The engagement with Provincial Treasury in respect of a transversal contract for auctioneering services is ongoing.

Transactions in financial assets and liabilities relate to the recovery of outstanding staff debts and overpayments to creditors from previous years. The recovery process is unpredictable and the increase is mainly due to the late payment of rentals by officials.

Donor Funding

None.

6.8 PAYMENT SUMMARY

Key considerations

The 2018/19 MTEF budget is aligned with the Department's Strategic Plan and Annual Performance Plan. These documents outline the mandate of the Department and the plans that were put in place to execute the mandate and deliver quality services to our clients and the communities of the North West Province.

The Department was guided by the following key considerations in the drafting of the budget:

- Government in 2014 confirmed that the Medium Term Strategic Framework is a key mechanism to achieve the alignment between short- and medium term plans and the NDP.
- The 2018/19 MTEF budget has a net reduction of R57 million mainly in respect of the equitable share allocation, bursaries for non- employees and the maintenance allocation for the Legislature building.
- Rates and taxes have increased by R20 million in 2018/19, R26 million in 2019/20 and R31.3 million in the 2020/21 financial year.
- An amount equal to 1.5% of the total allocation is budgeted for Compensation of Employees.

Programme Summary

The services rendered by the Department are grouped under four budget Programmes as outlined in the table below. The table provides a summary of payments and budgeted estimates by programme for the period 2014/15 to 2020/21.

	Outcome			Main appropriation	Adjusted appropriation	Revised estimate	Med		
R thousand	2014/15	2015/16	2016/17		2017/18		2018/19	2019/20	2020/21
1. Administration	169 507	175 543	201 522	233 485	222 045	222 045	231 403	243 781	249 042
2. Public Works Infrastructure	911 533	1 025 112	930 756	920 907	1 022 599	1 080 358	1 006 828	1 102 707	1 174 040
3. Transport Infrastructure	1 238 415	1 335 530	1 328 612	1 671 657	1 708 687	1 708 687	1 706 692	1 704 049	1 823 752
4. Community Based Programme	614 921	162 952	133 941	69 014	79 014	87 313	76 038	74 750	79 374
Total payments and estimates	2 934 376	2 699 137	2 594 831	2 895 063	3 032 345	3 098 403	3 020 961	3 125 287	3 326 208

Table 2.1 : Summary of payments and estimates by programme: Public Works And Roads

In 2017/18 the Department received a rollover amount of R59.7 million for PRMG and building infrastructure. Due to the contracted economic growth, which affected the overall provincial allocation, the equitable share allocated to the Department decreased by R65.4 million and R53.9 million for the financial years 2016/17 and 2017/18 respectively.

The reduction in relation to the Community-Based Programme is a result of the implementation of the EPWP Exit Strategy in 2015/16.

Summary of economic classifications

Table 2.2 below provide summary of payments and budgeted estimates by economic classification for the period 2014/15 to 2020/21.

		Outcome		Main appropriation	Adjusted appropriation	Revised estimate	Mec	lium-term estimates	
R thousand	2014/15	2015/16	2016/17		2017/18		2018/19	2019/20	2020/21
Current payments	1 824 714	1 226 761	2 041 773	2 188 998	2 292 320	2 300 619	2 272 401	2 288 560	2 464 971
Compensation of employees	659 370	685 653	713 486	796 190	789 530	789 530	854 418	894 327	967 209
Goods and services	1 164 586	541 108	1 326 120	1 392 808	1 502 790	1 511 089	1 417 983	1 394 233	1 497 762
Interest and rent on land	758	-	2 167	-	-	-	-	-	-
Transfers and subsidies to:	277 072	239 351	289 677	259 964	358 124	415 883	310 016	345 737	367 820
Provinces and municipalities	226 483	229 578	279 175	245 492	345 492	403 251	297 304	331 268	353 357
Departmental agencies and accounts	-	1	-	-	-	-	-	-	-
Higher education institutions	-	-	-	-	-	-	-	-	-
Foreign governments Public Corporations & Public Enterprises	40 000	-	-	-	-	-	-	-	-
Non-profit institutions	40 000	_	_	_	-	_	_	_	_
Households	10 589	9 772	10 502	14 472	12 632	12 632	12 712	14 469	14 463
Payments for capital assets	832 590	1 233 025	263 381	446 101	381 901	381 901	438 544	490 990	493 41
Buildings and other fixed structures	812 630	1 225 713	241 977	407 823	345 733	345 733	405 753	453 771	440 392
Machinery and equipment	19 960	7 312	21 404	38 278	36 168	36 168	32 791	37 219	53 025
Heritage Assets	-	-	-	-	-	-	-	-	-
Specialised military assets	-	-	-	-	-	-	-	-	-
Biological assets	-	-	-	-	-	-	-	-	-
Land and sub-soil assets	-	-	-	-	-	-	-	-	-
Software and other intangible assets	-	-	-	-	-	-	-	-	-
Payments for financial assets	-	-	-	-	-	-	-	-	-
Total economic classification	2 934 376	2 699 137	2 594 831	2 895 063	3 032 345	3 098 403	3 020 961	3 125 287	3 326 208

Table 2.2 : Summary of provincial payments and estimates by economic classification: Public Works And Roads

Compensation of Employees

The Department registered the significant growth in the 2017/18 financial year due to the filling of a number of critical vacant positions. Compensation of Employees (COE) constitutes 28% of the total departmental economic classification in 2018/19 financial year and expected to grow to not more than 30% in the 2020/21 financial year. The larger portion of COE costs are recorded under Programme 2: Public Works Infrastructure.

The Department will continue to monitor the growth of COE in order to remain within the allocation.

Goods and services

The consistent increases in Goods and Services are as a result of the allocation trend as well as the spending trend in respect of the PRMG. In 2015/16, accruals and late awarding of road infrastructure projects adversely affected the spending trend of the Department.

Procurement of fuel, maintenance and supply of materials remains a challenge due to the limited equitable share allocation to the Department, within the context of the increased need to address the maintenance backlog and to cater for new infrastructure created annually. Plans and interventions are in place to address the late awarding of contracts to address the poor spending trends.

The items under Goods and Services constitute 63% of the total current payments budgeted for in the 2018/19 financial year. There is a slight decline in 2020/21 of 3% due to the expected decrease in the PRMG and EPWP Integrated Grant allocations to Provinces.

The Executive Council further reduced the allocation for Makgotla events to R2 million.

Transfers and subsidies

The Department received an additional allocation of R100 million in 2017/18 to settle all outstanding invoices of municipal rates and taxes. The continuous growth in expenditure on rates and taxes is largely attributable to new infrastructure creation, e.g. new office buildings, clinics, hospitals, schools etc.

The Department further received an additional allocation of R20 million in 2018/19, R26 million in 2019/20 and R31.3 million in the 2020/21 financial year.

The Executive Council further directed that the allocation of bursaries to non-employees should be centralized in the Office of the Premier where it will form part of the Kgetsi ya Tsie bursary scheme.

Payment of capital assets

Buildings and other fixed structure items (inclusive of transport/road infrastructure) are funded from the equitable share allocation.

The purpose of the allocation is to fund the upgrading of existing assets and construction of new assets. The item Other Fixed Structures constitute 92% of the total payment of capital assets while computer related assets, domestic equipment and yellow fleet constitutes 8%.

The Department replaced the old and unserviceable yellow fleet with new fleet in 2017/18 and conducted four auctions. The proceeds of the auctions totalled R18 million. In 2018/19, the Department plans to procure more yellow fleet to further augment the yellow fleet. Further disposals are planned during 2018/19 subject to the approval of the transversal auction term contract.

Infrastructure payments

		Outcome		Main appropriation	Adjusted appropriation	Revised estimate	Mec	lium-term estimates	
R thousand	2014/15	2015/16	2016/17		2017/18		2018/19	2019/20	2020/21
Existing infrastructure assets	1 082 625	1 147 221	1 121 054	1 334 418	1 329 675	1 329 675	1 361 110	1 508 133	1 591 086
Maintenance and repairs	597 816	131 671	357 474	379 908	574 383	574 383	105 046	68 551	72 324
Upgrades and additions	128 785	383 188	509 828	564 322	462 871	462 871	417 949	429 887	453 531
Rehabilitation and refurbishment	356 024	632 362	253 752	390 188	292 421	292 421	838 115	1 009 695	1 065 231
New infrastructure assets	466 292	210 165	158 380	55 525	59 912	59 912	108 163	56 204	59 296
Infrastructure transfers	-	-	-	-	-	-	-	-	-
Current	-	-	-	-	-	-	-	-	-
Capital	-	-	-	-	-	-	-	-	-
Infrastructure payments for financial assets	-	-	-	-	-	-	-	-	-
Infrastructure leases	-	-	-	-	-	-	-	-	-
Non infrastructure	-	-	-	41 118	54 118	54 118	42 837	33 025	34 841
Total department infrastructure	1 548 917	1 357 386	1 279 434	1 431 061	1 443 705	1 443 705	1 512 110	1 597 362	1 685 223

Table 16.1 : Summary of provincial infrastructure payments and estimates by category

Infrastructure payments show variation across the financial years. The decrease in 2016/17 is attributable to delays in the awarding of key infrastructure projects, cancellation of projects and inclement weather conditions. As a result of these challenges, the Department applied for and received a rollover amount of R53.6 million from the PRMG and R6.1 million from the equitable share allocation.

Maintenance

Provisions are made under the Maintenance and Repairs item for, among others, day-to-day routine activities, periodically-scheduled activities, specialized and maintenance of mechanical equipment.

Due to the high maintenance and repair costs and maintenance backlogs, the Department is unable to fully implement the findings and recommendations of condition assessment reports.

The expenditure increase in 2014/15 is as a result of once-off labour intensive EPWP maintenance projects that ended in January 2015. Following the implementation of the EPWP Exit Strategy and the introduction of cooperatives, the expenditure has normalized and remains on trend during the remainder of the period

The Department also corrected the allocation of the PRMG from the Other Fixed Structures item to Goods and Services under the Maintenance programme.

Non-infrastructure Items

An amount of R42.5 million is budgeted for programme capacity building in 2018/19. The Department further budgeted 5% of the PRMG for road safety appraisals and improvements.

An amount of R30 million was provided throughout the 2018/19 MTEF period for the implementation and maintenance of the Road Asset Management System (RAMS).



Programme and Sub-Programme Plans



PART B: PROGRAMME AND SUB-PROGRAMME PLANS

This section of the Annual Performance Plan sets the performance targets for the financial year 2018/19 and over the MTEF for each strategic objective identified in Part B of the Strategic Plan. The performance indicators that will facilitate the assessment of the overall performance of each Programme as well as quarterly targets are included.

PROGRAMME	SUB-PROGRAMME
1. Administration	1.1 Office of the MEC
	1.2 Management of the Department
	1.3 Corporate Support
	1.4 Departmental Strategy
2. Public Works Infrastructure	2.1 Programme Support
	2.2 Planning
	2.3 Design
	2.4 Construction
	2.5 Maintenance
	2.6 Immovable Asset Management
	2.7 Facility Operations
3. Transport Infrastructure	3.1 Programme Support
	3.2 Planning
	3.3 Design
	3.4 Construction
	3.5 Maintenance
4. Community-Based Programme	4.1 Programme Support
	4.2 Community Development
	4.3 Innovation and Empowerment
	4.4 Coordination and Compliance Monitoring

7. PROGRAMME 1: ADMINISTRATION

Administration is a strategic support programme to the core line functions of the Department.

The purpose of the Programme is to provide political leadership and management support within the Department and to account for the management of public funds. It also provides for human resource management and integrated planning support services. The Programme is mainly internally focused.

Strategic objectives and annual targets for 2018/19

SUB-PROGRAMME: CORPORATE SUPPORT

Strate	gic objective	Audited/Actual	I performance		Estimated	Medium-term t	argets		
		2014/15	2015/16	2016/17	performance 2017/18	2018/19	2019/20	2020/21	
1.	monitoring of strategic	 ✓ AFS/Annual Report ✓ HR Plan ✓ WSP 	 ✓ MTEF budget ✓ AFS/Annual Report ✓ HR Plan ✓ WSP ✓ Procurement Plan 	54% of KPAs moderated at level 3	80% of KPAs moderated at level 3	90% of KPAs moderated at level 3	100% o KPAs moderated a level 3	KPAs	of at

7.1 PERFORMANCE INDICATORS AND ANNUAL TARGETS PER SUB-PROGRAMME

Perfo	rmance indicator	Audited / Act	ual performan	се	Estimated	Medium-term	targets		Policy
		2014/15	2015/16	2016/17	performance 2017/18	2018/19	2019/20	2020/21	priority
SUB-F	PROGRAMME: CORPORATE SUPPO	ORT - HUMAN	RESOURCE M	ANAGEMENT					
1.1.1	Timely submission of the Human Resource Plan Implementation Report	1	New indicator	1 submitted by 31 May 2016	1 submitted by 31 May 2017	1 submitted by 31 May 2018	1 submitted by 31 May 2019	1 submitted by 31 May 2020	PO12; NDP Ch9&13;SS
1.1.2	Timely submission of the Human Resource Development Implementation Plan	1	1 submitted in May 2015	1 submitted by 31 May 2016	1 submitted by 31 May 2017	1 submitted by 31 May 2018	1 submitted by 31 May 2019	1 submitted by 31 May 2020	PO12; NDP Ch9 & 13; SS
SUB-F	ROGRAMME: CORPORATE SUPPO	ORT - SUPPLY	CHAIN MANA	GEMENT			•		
1.1.3	Timely submission of the Departmental Procurement Plan	-	April	1 submitted by 30 April 2016	1 submitted by 30 April 2017	1 submitted by 31 March 2019	1 submitted by 31 March 2020	1 submitted by 31 March 2021	PO12; NDP Ch13; SS; VTSD
SUB-F	ROGRAMME: CORPORATE SUPPO	ORT - FINANC	AL MANAGEN	IENT		•	·	•	•
1.1.4	Timely submission of the Departmental MTEF Budget	March	March	1 submitted by 31 March 2016	1 submitted by 31 March 2018	1 submitted by 31 March 2019	1 submitted by 31 March 2020	1 submitted by 31 March 2021	PO12; NDP Ch13; SS; VTSD
1.1.5	Timely submission of the Annual Financial Statements	May	Мау	1 submitted in May 2016	1 submitted by 31 May 2017	1 submitted by 31 May 2018	1 submitted by 31 May 2019	1 submitted by 31 May 2020	PO12; NDP Ch13; SS

7.2 QUARTERLY TARGETS

Perfor	rmance indicator	Reporting	Annual target	Quarterly targets				
		period	2018/19	1 st	2 nd	3 rd	4 th	
SUB-F	PROGRAMME: CORPORATE SUPPORT - HUMAN	RESOURCE MAI	NAGEMENT					
1.1.1	Timely submission of the Human Resource Plan	Annually	1 submitted by	1 submitted by	0	0	0	
	Implementation Report		31 May	31 May				
			2018	2018				
1.1.2	Timely submission of the Human Resource	Annually	1 submitted by	1 submitted by	0	0	0	
	Development Implementation Plan		31 May	31 May				
			2018	2018				

SUB-P	ROGRAMME: CORPORATE SUPPORT - SUPPL	Y CHAIN MANAG	EMENT				
1.1.3	Timely submission of the Departmental	Annually	1 submitted by	0	0	0	1 submitted by
	Procurement Plan	_	31 March				31 March
			2019				2019
SUB-P	ROGRAMME: CORPORATE SUPPORT - FINANC	CIAL MANAGEME	INT				
1.1.4	Timely submission of the Departmental MTEF	Annually	1 submitted by	0	0	0	1 submitted by
	Budget		31 March				31 March
			2019				2019
1.1.5	Timely submission of the Annual Financial	Annually	1 submitted by	1 submitted by	0	0	0
	Statements	-	31 May	31 May			
			2018	2018			

7.3 RISK MANAGEMENT

The following risks and related mitigation plans have been identified:

Strategic Objective 1	Development and monitoring of strategic corporate governance measures and plans in order to achieve a moderated MPAT score of level 3 on all key performance areas (KPAs) by 2020.
Risk Title 1	Misstatements in financial statements.
Mitigation/ Treatment Plan	 Daily updating and maintenance of all registers that informs the Annual Financial Statements. Regular update of the commitment, irregular, fruitless & wasteful expenditure registers. Development and implementation of a litigation register.
Risk Title 2	Payments made after 30 days due to the delay in submission of invoices by end-users, resulting in fruitless and wasteful expenditure.
Mitigation / Treatment	 Assess and monitor the payment report on a monthly basis.
Plan	 Develop and maintain an invoice tracking system (payment register).
	Annual appointment of chief users.
Risk Title 3	Ineffective Inventory Management System.
Mitigation/Treatment Plan	 Develop and implement a computerized inventory management system.
	 Conduct quarterly inventory verification and reconciliation.
Risk Title 1	Misstatements in financial statements.
Mitigation/ Treatment	Daily updating and maintenance of all registers that informs the Annual Financial Statements.
Plan	 Regular update of the commitment, irregular, fruitless and wasteful expenditure registers.
	Development and implementation of a litigation register.

7.4 RECONCILING PERFORMANCE TARGETS WITH THE BUDGET AND MTEF

Tables 3.1 and 3.2 below provide a summary of payments and budgeted estimates pertaining to Programme 1 over the MTEF period.

As noted above, the purpose of the following four sub-programmes under Programme 1 is to provide strategic support to the core functions of the Department:

- Office of the MEC
- Office of the HOD
- Corporate Support
- Departmental Strategy

Table 3.1 : Summary of payments and estimates by sub-programme: Programme1: Administration

	Outcome Main appropriation a			Adjusted appropriation	Revised estimate	Mec	dium-term estimates		
R thousand	2014/15	2015/16	2016/17		2017/18		2018/19	2019/20	2020/21
1. Office Of The Mec	7 009	7 711	7 210	8 533	8 033	8 033	8 112	8 870	8 559
2. Office Of The Hod	20 768	24 932	26 641	28 343	24 403	24 403	30 564	32 398	30 181
3. Corporate Support	138 428	139 116	162 827	190 735	183 735	183 735	186 433	195 754	203 172
4. Departmental Strategy	3 302	3 784	4 844	5 874	5 874	5 874	6 294	6 759	7 130
Total payments and estimates	169 507	175 543	201 522	233 485	222 045	222 045	231 403	243 781	249 042

		Outcome	Main appropria		Adjusted appropriation	Revised estimate	Medium-term estimates		
R thousand	2014/15	2015/16	2016/17		2017/18		2018/19	2019/20	2020/21
Current payments	165 199	173 461	194 661	222 640	214 340	214 340	226 082	237 078	242 771
Compensation of employees	100 166	108 359	113 435	135 990	134 590	134 590	141 479	146 496	157 006
Goods and services	64 275	65 102	81 226	86 650	79 750	79 750	84 603	90 582	85 765
Interest and rent on land	758	-	-	-	-	-	-	-	-
Transfers and subsidies to:	2 391	1 324	3 441	4 188	3 048	3 048	1 831	2 979	2 342
Provinces and municipalities	-	-	-	-	-	-	-	-	-
Departmental agencies and accounts	-	-	-	-	-	-	-	-	-
Higher education institutions	-	-	-	-	-	-	-	-	-
Foreign governments	-	-	-	-	-	-	-	-	-
Public Corporations & Public Enterprises	-	-	-	-	-	-	-	-	-
Non-profit institutions	-	-	-	-	-	-	-	-	-
Households	2 391	1 324	3 441	4 188	3 048	3 048	1 831	2 979	2 342
Payments for capital assets	1 917	758	3 420	6 657	4 657	4 657	3 490	3 724	3 929
Buildings and other fixed structures	-	-	-	-	-	-	-	-	
Machinery and equipment	1 917	758	3 420	6 657	4 657	4 657	3 490	3 724	3 929
Heritage Assets	-	-	-	-	-	-	-	-	-
Specialised military assets	-	-	-	-	-	-	-	-	-
Biological assets	-	-	-	-	-	-	-	-	-
Land and sub-soil assets	-	-	-	-	-	-	-	-	-
Software and other intangible assets	-	-	-	-	-	-	-	-	-
Payments for financial assets	-	-	-	-	-	-	-	-	-
Total economic classification	169 507	175 543	201 522	233 485	222 045	222 045	231 403	243 781	249 042

Table 3.2 : Summary of payments and estimates by economic classification: Programme1: Administration

As mentioned under item 5.2 of this document, the Department has made progress in the filling of critical vacancies. The allocation for the 2018/19 MTEF period was revised in order to maintain a reasonable and justified budget growth pattern.

In 2018/19, the Department will procure the equipment required to operationalize the new health and wellness centre built at the Department's head office building. Provision was made for expenditure in respect of software licences and SITA data lines in 2017/18 and 2018/19.

The bursary allocation for non-employees has been centralized in the Office of the Premier in line with an Executive Council directive on this matter.

The significant growth in expenditure related to machinery and equipment projected for the MTEF period is due to the planned procurement of desktop and laptop computers for the advertised positions that are expected to be filled in 2018/19 financial year. In the 2019/20 financial year, the Department will be required to procure domestic equipment for the newly-sworn in Members of Legislatures (MPLs). An additional budget will be required in the 2019/20 financial year to address the anticipated domestic equipment deficit.

8. PROGRAMME 2: PUBLIC WORKS INFRASTRUCTURE

The main purpose of the Programme is to provide provincial government building infrastructure that is accessible, integrated and environmentally sensitive. The main objective under this programme include amongst others:

- To provide provincial-specific infrastructure and advise on the built environment's technical and contractual norms and standards in line with the IDIP alignment model.
- To provide provincial public building infrastructure and advise Client Departments on the built environment's technical and contractual norms and standards as well as to ensure implementation in line with Client Departments' IPMPs.
- To ensure that all Government-owned properties are properly maintained.
- To facilitate the development of emerging contractors through maintenance projects.
- To ensure efficient, appropriate and economic management of provincial building immovable assets.
- To coordinate the securing of office space for provincial Departments and to allocate habitable residential accommodation to political office bearers and officials.
- To ensure that payments of all utilities and rates and taxes are made for Government-owned properties.

The Programme also contributes directly to the MTSF objective of investment in infrastructure as well as the objectives of job creation and transformation of the construction and property industries through the implementation of projects in EPWP mode.

The strategic objectives and activities undertaken under this Programme also contribute directly and indirectly towards the achievement of the following National Policy Outcomes:

- Decent employment through inclusive economic growth.
- An efficient, competitive and responsive infrastructure network.

Contribution to the VTSD economy:

In 2018/19, the Programme will contribute towards the VTSD objectives as follows:

- Utilization of cooperatives for landscaping at the following Prestige buildings:
 - The office complexes in Mahikeng (Old Parliament building and Garona)
 - The Lowe Parliamentary Village
 - The Embassy Complex
- Furthermore the Programme intends to implement general maintenance projects in and around the Old Parliament building premises using EPWP beneficiaries.
- The members of the cooperatives as well as the EPWP beneficiaries are mainly drawn from the former township areas and surrounding villages.

Strategic objective and annual targets for 2018/19

Strat	egic objective	Audited/Actua	lited/Actual performance			Medium-term targets			
		2014/15	2015/16	2016/17	performance 2017/18	2018/19	2019/20	2020/21	
2.	To ensure that all Provincial Departments are accom-	New	Ratio of 60:40	Ratio of 63:37	Ratio of 65:35	Ratio of 67:33	Ratio of 70:30	Ratio of 70:30	
	modated in habitable and fit- for-purpose buildings by		i.e. 60% state- owned	i.e. 63% state- owned	i.e. 65% state owned	i.e. 67% state owned	i.e. 70% state owned	i.e. 70% state owned	
	2020 in a ratio of 70:30 in favour of state-ownership.		buildings and 40% leased	buildings and 37% leased	buildings and 35% leased	buildings and 33% leased	buildings and 30% leased	buildings and 30% leased	
			buildings	buildings	buildings	buildings	buildings	buildings	

8.1 PERFORMANCE INDICATORS AND ANNUAL TARGETS PER SUB-PROGRAMME

Perfor	mance indicator	Audited / Act	ual performanc	e	Estimated	Medium-term	Policy		
		2014/15	2015/16	2016/17	performance 2017/18	2018/19	2019/20	2020/21	priority
SUB-	PROGRAMME: PLANNING						•		
2.1.1	C-AMP submitted to the Provincial Treasury in accor- dance with GIAMA	March	March	1 submitted after deadline of 31 March 2017	1 submitted by 31 March 2018	1 submitted by 31 March 2019	1 submitted by 31 March 2020	1 submitted by 31 March 2021	PO6; NDP Ch4; SS
SUB-I	PROGRAMME: DESIGN		·						
DPW8	&R Projects								
2.2.1	Number of infrastructure projects in design stage	New indicator	New indicator	New indicator	New indicator	2	0	0	PO 6; NDP Ch 4; VTSD; ACT; SS
2.2.2	Number of infrastructure designs ready for tender	24	1	0	4	5	0	0	PO 6; NDP Ch 4; VTSD; ACT; SS
	t Depts' Projects								•
2.2.3	Number of infrastructure projects in design stage	New indicator	New indicator	New indicator	New indicator	16	1	0	PO 6; NDP Ch 4; VTSD; ACT; SS
2.2.4	Number of infrastructure designs ready for tender	10	11	9	18	15	1	0	PO 6; NDP Ch 4; VTSD; ACT; SS
SUB-	PROGRAMME: CONSTRUCTION	•	·					•	·
DPW8	&R Projects	-							
2.3.1	Number of capital infrastructure projects under construction	New indicator	New indicator	New indicator	New indicator	6	6	1	PO 6; NDP Ch 4; VTSD; ACT; SS
2.3.2	Number of capital infrastructure projects completed within the agreed time period	10	4	1	2	2	3	2	PO 6; NDP Ch 4; VTSD; ACT; SS

Perfor	mance indicator	Audited / Act	ual performanc		Estimated	Medium-term	targets		Policy
		2014/15	2015/16	2016/17	performance 2017/18	2018/19	2019/20	2020/21	priority
2.3.3	Number of capital infrastructure projects completed within the agreed budget	10	3	1	2	2	3	2	PO 6; NDP Ch 4; VTSD; ACT; SS
Client	Depts' Projects								
2.3.4	Number of capital infrastructure projects under construction	New indicator	New indicator	New indicator	New indicator	38	44	11	PO 6; NDP Ch 4; VTSD; ACT; SS
2.3.5	Number of capital infrastructure projects completed within the agreed time period	5	3	2	15	30	25	13	PO 6; NDP Ch 4; VTSD; ACT; SS
2.3.6	Number of capital infrastructure projects completed within the agreed budget	5	3	2	15	30	25	13	PO 6; NDP Ch 4; VTSD; ACT; SS
SUB-F	PROGRAMME: MAINTENANCE	I	1	1	1	L		1	1
2.4.1	Number of planned maintenance projects awarded	92	1	19	30	27	31	31	PO6; NDP Ch4; VTSD; ACT; SS; Setsokotsane
2.4.2	Number of planned maintenance projects completed within the agreed budget	96	4	4	29	27	31	31	PO6; NDP Ch4; VTSD; ACT; SS; Setsokotsan
2.4.3	Number of planned maintenance projects completed within the agreed contract period	96	3	4	29	27	31	31	PO6; NDP Ch 4; VTSD; ACT; SS; Setsokotsan

Perfor	mance indicator	Audited / Act	ual performanc	e	Estimated	Medium-term	targets		Policy
		2014/15	2015/16	2016/17	performance 2017/18	2018/19	2019/20	2020/21	priority
SUB-I	PROGRAMME: IMMOVABLE ASSE	ET MANAGEN	IENT						
2.5.1	Number of immovable assets verified in the Immovable Asset Register in accordance with the mandatory requirements of National Treasury		4 313	4 317	4 317	4 431	4 431	4 431	PO6; NDP Ch4; SS
SUB-I	PROGRAMME: FACILITIES OPER	ATIONS							
2.6.1	Number of condition assessments conducted on state-owned buildings	1 000	0	103	30	90	60	120	PO6; NDP Ch4; SS

8.2 QUARTERLY TARGETS

Perform	nance indicator	Reporting	Annual target	Quarterly targ	ets		
		period	2018/19	1 st	2 nd	3 rd	4 th
SUB-P	ROGRAMME: PLANNING				· · · · · · · · · · · · · · · · · · ·		
2.1.1	C-AMP submitted to the Provincial Treasury in accordance with GIAMA	Annually	1 submitted by 31 March 2019	0	0	0	1 submitted by 31 March
SUB-P	ROGRAMME: DESIGN						
DPW&	R projects						
2.2.1	Number of infrastructure projects in design stage	Quarterly	2	2	0	0	0
2.2.2	Number of infrastructure designs ready for tender	Quarterly	5	2	2	0	1
Client	Depts' Projects			•			
2.2.3	Number of infrastructure projects in design stage	Quarterly	16	16	15	2	1
2.2.4	Number of infrastructure designs ready for tender	Quarterly	15	0	1	13	1
SUB-P	ROGRAMME: CONSTRUCTION				· ·		
DPW&	R Projects						
2.3.1	Number of capital infrastructure projects under construction	Quarterly	6	2	3	4	5
2.3.2	Number of capital infrastructure projects completed within the agreed time period	Quarterly	2	0	0	0	2

Perfor	nance indicator	Reporting	Annual target	Quarterly targ	ets		
		period	2018/19	1 st	2 nd	3 rd	4 th
2.3.3	Number of capital infrastructure projects completed within the agreed budget	Quarterly	2	0	0	0	2
Client	Depts' Projects					·	
2.3.4	Number of capital infrastructure projects under construction	Quarterly	38	10	32	32	37
2.3.5	Number of capital infrastructure projects completed within the agreed time period	Quarterly	30	0	3	1	26
2.3.6	Number of capital infrastructure projects completed within the agreed budget	Quarterly	30	0	3	1	26
SUB-P	ROGRAMME: MAINTENANCE				•	·	
2.4.1	Number of planned maintenance projects awarded	Quarterly	27	0	25	2	0
2.4.2	Number of planned maintenance projects completed within the agreed budget	Quarterly	27	0	0	0	27
2.4.3	Number of planned maintenance projects completed within the agreed contract period	Quarterly	27	0	0	0	27
SUB-P	ROGRAMME: IMMOVABLE ASSET MANAGEMEN	IT			•	·	
2.5.1	Number of immovable assets verified in the Immovable Asset Register in accordance with the mandatory requirements of National Treasury	Annually	4 431	0	0	0	4 431
	ROGRAMME: FACILITIES OPERATIONS						
2.6.1	Number of condition assessments conducted on state-owned buildings	Annually	90	0	0	0	90

8.3 RISK MANAGEMENT

The following risks and related mitigation plans have been identified:

Strategic Objective 2	To ensure that all Provincial Departments are accommodated in habitable and fit-for- purpose buildings by 2020 in a ratio of 70:30 in favour of state-ownership.						
Risk Title 1	ay in approval of concepts/ designs by Client Departments, resulting in delays in service very.						
Mitigation/Treatment Plan	 Clients to submit plans as per IDMS prescript and timelines. Clients to submit documentary proof changes made to the project scope/design. Communicate consistently with end-Users / Clients. 						

Strategic Objective 2	To ensure that all Provincial Departments are accommodated in habitable and fit-for- purpose buildings by 2020 in a ratio of 70:30 in favour of state-ownership.
Risk Title 2	In-year changes and/or withdrawal of projects by Client Departments thereby negatively impacting the project planning and execution.
Mitigation/Treatment Plan	 The DPW&R to propose and recommend the following as an intervention to EXCO: Ring fencing the budget for projects of Client Departments or; Alternatively transferring projects funds to DPW&R as a grant.
Risk Title 3	Delay in conducting condition assessment on state-owned infrastructure, resulting in further deterioration of provincial immovable assets.
Mitigation/Treatment Plan	 Conduct regular condition assessments. Request additional funds for condition assessments. Engage the Department of Health and the Department of Education and Sports Development to do assessments according to DPW&R specifications. Adhere to planning prescripts as outlined in the IDIP, IDMS and GIAMA.
Risk Title 4	Non-submission of User Asset Management Plans by Client Departments.
Mitigation/Treatment Plan	 User Departments to align their current structures with GIAMA requirement. Engage the Client Departments to participate in project planning and implementation. Inclusion of U-AMP as a standing agenda item at the Infrastructure Steering Forum.
Risk Title 5	Non-payment of rates & taxes due to inadequate budget, resulting in accruals.
Mitigation/Treatment Plan	 Prepare a submission to Provincial Treasury to request additional funding for rates and taxes. Payment to be made to Municipalities that are still owed monies for rates and taxes (accruals).

8.4 RECONCILING PERFORMANCE TARGETS WITH THE BUDGET AND MTEF

Tables 4.1 and 4.2 below provide a summary of payments and estimates by economic classification pertaining to the Programme over the 2018/19 MTEF period.

	Outcome			Main appropriation	Adjusted appropriation	Revised estimate	Medium-term estimates		
R thousand	2014/15	2015/16	2016/17		2017/18		2018/19	2019/20	2020/21
1. Programme Support	5 393	6 059	6 179	6 312	6 312	6 312	6 950	7 294	7 695
2. Planning	7 290	7 138	9 254	9 644	10 234	10 234	10 989	11 494	13 388
3. Design	15 602	10 268	13 875	7 162	13 229	13 229	12 868	13 589	14 336
4. Construction	195 263	321 760	148 438	134 311	136 846	136 846	148 169	177 911	172 102
5. Maintenance	336 923	312 202	337 996	371 711	364 951	364 951	384 529	402 340	429 580
6. Immovable Asset Management	10 802	11 794	11 595	9 825	11 825	11 825	13 508	14 175	17 521
7. Facility Management	340 260	355 891	403 419	381 942	479 202	536 961	429 815	475 904	519 418
Total payments and estimates	911 533	1 025 112	930 756	920 907	1 022 599	1 080 358	1 006 828	1 102 707	1 174 040

Table 4.2 : Summary of payments and estimates by economic classification: Programme2: Public Works Infrastructure

R thousand	Outcome			Main appropriation	Adjusted appropriation	Revised estimate	Medium-term estimates		
	2014/15	2015/16	2016/17		2017/18		2018/19	2019/20	2020/21
Current payments	565 454	524 741	515 229	555 742	576 639	576 639	583 740	619 958	677 913
Compensation of employees	301 162	312 269	324 272	351 872	359 612	359 612	380 490	402 955	436 379
Goods and services	264 292	212 472	190 957	203 870	217 027	217 027	203 250	217 003	241 534
Interest and rent on land	-	-	-	-	-	-	-	-	-
Transfers and subsidies to:	230 341	234 078	282 401	250 259	349 549	407 308	302 348	336 595	358 977
Provinces and municipalities	226 483	229 578	279 175	245 492	345 492	403 251	297 304	331 268	353 357
Departmental agencies and accounts	-	-	-	-	-	-	-	-	-
Higher education institutions	-	-	-	-	-	-	-	-	-
Foreign governments	-	-	-	-	-	-	-	-	-
Public Corporations & Public Enterprises	-	-	-	-	-	-	-	-	-
Non-profit institutions	-	-	-	-	-	-	-	-	-
Households	3 858	4 500	3 226	4 767	4 057	4 057	5 044	5 327	5 620
Payments for capital assets	115 738	266 293	133 126	114 906	96 411	96 411	120 740	146 154	137 150
Buildings and other fixed structures	113 742	265 690	132 155	113 396	94 931	94 931	119 765	145 283	136 179
Machinery and equipment	1 996	603	971	1 510	1 480	1 480	975	871	971
Heritage Assets	-	-	-	-	-	-	-	-	-
Specialised military assets	-	-	-	-	-	-	-	-	-
Biological assets	-	-	-	-	-	-	-	-	-
Land and sub-soil assets	-	-	-	-	-	-	-	-	-
Software and other intangible assets	-	-	-	-	-	-	-	-	-
Payments for financial assets	-	-	-	-	-	-	-	-	-
Total economic classification	911 533	1 025 112	930 756	920 907	1 022 599	1 080 358	1 006 828	1 102 707	1 174 040

General: The overall increase in 2015/16 was as a result of increased expenditure on the Other Fixed Structures items with specific reference to the Mahikeng Airport upgrading project. The Programme had to outsource the activities related to electrical and mechanical services, the rehabilitation of the runway and apron as well as the upgrading of storm water drainage. The decline in expenditure in 2016/17 was as a result of the conclusion of the project. The Department increased the allocation in 2018/19 by approximately 10% for the projected expenditure on Compensation of Employees and for payment of municipal rates and taxes.

Programme Support: The purpose of the sub-programme is to provide general operational support to the Programme.

Planning: The purpose of the sub-programme is to plan infrastructure development based on the demand, to monitor performance and to ensure the enforcement of built sector and property management norms and standards.

Design: The purpose of the sub-programme is to design plans related to refurbishment, rehabilitation etc. required for existing building infrastructure as well as to design plans for new infrastructure in line with applicable architectural standards and frameworks. It is envisaged that the bulk of the consultancy work will commence in the 2018/19 financial year.

Construction: The purpose of the sub-programme is upgrade and refurbish buildings and to construct new building infrastructure within the parameters of reasonable cost, quality and time. The Department made provision under Compensation of Employees for the appointment of suitably-qualified personnel in technical disciplines as part of the process of development in-house capacity in the scarce skills and technical disciplines in the built environment. To address the maintenance backlog and to cater for normal deterioration in the condition of buildings, the allocation for this sub-programme was increased by 32% from the previous year for rehabilitation and refurbishment projects.

Maintenance: The purpose of the sub-programme is to implement routine, periodic and preventative maintenance based on the condition assessment reports to ensure the optimum performance of infrastructure assets throughout their respective life cycles. The available budget is not adequate to address the needs in this regard.

Immovable Asset Management: The purpose of the sub-programme is to manage the property portfolio of the Provincial Government through the provision of residential and office accommodation and by providing integrated property management services to clients and User Departments throughout the life cycle of the respective properties / assets. The sub-programme is also responsible for the maintenance of the immovable asset register for building and lease management. The sub-programme made significant progress in previous financial years, with the assistance of Ernst and Young consultancy services, in establishing a credible immovable asset register. The IAREP has since come to an end and the sub-programme has appointed personnel to manage and maintain the register going forward. This will result in a reduction in Goods and Services and a concomitant increase in Compensation of Employees.

Facility Operations: The purpose of the sub-programme is to provide facility management services such as cleaning, landscaping, gardening, security and day-to-day building maintenance. The sub-programme further is responsible for the payment of rates and taxes to Local Municipalities in respect of Government-owned buildings.

9. PROGRAMME 3: TRANSPORT INFRASTRUCTURE

The main objective of the Programme is to promote accessibility, safe and affordable movement of people, goods and services through the delivery and maintenance of transport infrastructure that is sustainable, integrated and environmentally sensitive and which supports and facilitates social empowerment and economic growth. Key objectives for this Programme are:

- Maintain an effective road management system.
- Effective planning and design for road construction and maintenance of the provincial road network.

Activities undertaken in this regard include:

- Transport infrastructure planning and design
- Construction, rehabilitation and maintenance of the road network
- Road corridor protection
- Road safety
- Implementing a targeted emerging contractor development programme

The Programme contributes directly to the MTSF objective of investment in infrastructure as well as the objectives of job creation through the implementation of projects in EPWP mode. The strategic objectives and activities undertaken under this Programme also contribute directly and indirectly towards the achievement of the following National Policy Outcomes:

- Decent and sustainable employment through inclusive growth.
- An efficient, competitive & responsive infrastructure network.

Transport infrastructure (road network) is strategic in providing access and mobility to socio-economic services and development.

The Department is facing a challenge in ensuring that it maintains the road network in line with relevant norms and standards due to the fact that the equitable share allocation is inadequate to address the needs and requirements in this regard. The Department however endeavoured to set realistic targets in order for the Department to implement its mandate.

Contribution to the VTSD economy:

In 2018/19, the Programme will contribute towards the VTSD objectives as follows:

- Economic development by means of the execution of capital projects and road maintenance interventions working through the VTSD rests on the following pillars:
 - ✓ Job creation
 - ✓ Training and development
 - ✓ Employment of local contractors and Contractor Development
- Job creation: capital works
 - ✓ All groupings specified under the EPWP, i.e. male, female, youth and disabled people are employed on construction contracts with the aim to promote poverty relief by creating approximately 2 975 job opportunities through capital works projects. Disabled people are somewhat restricted in the application on contracts, however in most instances such persons are utilized around the administrative functions executed by the contractors.

- Job creation: maintenance
 - ✓ The Itirele Road Maintenance Programme is structured to optimize job creation through routine road maintenance activities such as grass cutting, pothole patching, road marking, reinstatement / replacement of road furniture, etc. The target for creation of work opportunities by means of the Itirele Road Maintenance Programme (EPWP mode) is 7 025 for 2018/19.
- Employment of local contractors & Contractor Development: capital projects and maintenance
 - ✓ In order for the Department to significantly promote the VTSD concrete and the "bietjie-bietjiemaakmeer" philosophy, projects implemented in the 2018/19 financial year and thereafter are planned to cater for and target emerging contractors as part of contribution towards the Contractor Development Programme.
 - ✓ Contractors are advanced through the development programme from the one grade to the next in line with the CIDB grading requirements.

Strategic objective and annual targets for 2018/19

Strateg	gic objective	Audited/Actua	l performance		Estimated	Medium-term	targets	
		2014/15	2015/16	2016/17	performance 2017/18	2018/19	2019/20	2020/21
3.	To reduce the number of kilometres of road network in a poor or very poor condition by 1% annually over the next five years.		1.6% (255 km)	1.0% (150 km)	1.0% (150 km)	1.0% (150 km)	1.0% (150 km)	1.0% (150 km)

9.1 PERFORMANCE INDICATORS AND ANNUAL TARGETS PER SUB-PROGRAMME

Perfor	mance indicator	Audited / Ac	tual Performa	nce	Estimated performance	Medium-te	rm targets		Policy priority
		2014/15	2015/16	2016/17	2017/18	2018/19	2019/20	2020/21	priority
SUB-PROGRAMMES: PLANNING & DESIGN									
3.1.1	Number of kilometres of surfaced roads visually assessed as per the applicable TMH manual	5 083	5 125	0	5 225	5 253	5 283	5 283	PO 6; NDP Ch 4; SIP 4

Perfo	mance indicator	Audited / A	ctual Perform	nance	Estimated	Medium-tern	n targets		Policy
		2014/15	2015/16	2016/17	performance 2017/18	2018/19	2019/20	2020/21	priority
3.1.2	Number of kilometres of gravel roads visually assessed as per the applicable TMH Manual	14 700	14 660	0	14 558	14 530	14 500	14 500	PO 6; NDP C 4; SIP 4
3.1.3	Timely launch of the Provincial Roads Agency	New indicator	New indicator	New indicator	New indicator	June 2018	0	0	PO 6; NDP Ch4; SIP 4
SUB-F	PROGRAMME: CONSTRUCTION				1		1	1	
3.2.1	Number of bridges constructed	1	0	1	1	1	1	2	PO 6; NDP Ch 4; SIP 4; VTSD; ACT
3.2.2	Number of bridges repaired	10	2	0	0	2	3	4	PO 6; NDP Ch 4; SIP 4; VTSD; ACT
3.2.3	Number of kilometres of gravel roads upgraded to surfaced roads	98	0	44.92	44	60	40	70	PO 6; NDP Ch 4; SIP 4; VTSD; ACT
SUB-F	PROGRAMME: MAINTENANCE								
3.3.1	Number of square metres of surfaced roads rehabilitated	262	0	59 881	495 000	500 000	420 000	410 000	PO 6; NDP Ch4; SIP 4; VTSD; ACT
3.3.2	Number of square metres of surfaced roads resealed	21 000 000	0	81 400	210 000	450 000	360 000	300 000	PO 6; NDP Ch4; SIP 4; VTSD; ACT

Perfor	mance indicator	Audited / A	ctual Perform	nance	Estimated	Medium-terr	n targets		Policy
		2014/15	2015/16	2016/17	performance 2017/18	2018/19	2019/20	2020/21	- priority
3.3.3	Number of kilometres of gravel roads re-gravelled	New indicator	40	0	50	77	75	80	PO 6; NDP Ch4; SIP 4; VTSD; ACT
3.3.4	Number of square metres of blacktop patching	74 396	115 879	124 647.1	82 461	64 028	76 212	73 925	PO 6; NDP Ch 4; SIP 4; VTSD; ACT; Setsokotsane
3.3.5	Number of kilometres of gravel roads bladed	53 673	45 140	45 649	42 852	46 987	50 004	50 004	PO 6; NDP Ch 4; SIP 4; VTSD; ACT; Setsokotsane

9.2 QUARTERLY TARGETS

Perfor	mance indicator	Reporting	Annual target	Quarterly targets	;		
		period	2018/19	1st	2nd	3rd	4th
SUB-P	ROGRAMMES: PLANNING & DESIGN						
3.1.1	Number of kilometres of surfaced roads visually assessed as per the applicable TMH manual	Annually	5 253	0	0	0	5 253
3.1.2	Number of kilometres of gravel roads visually assessed as per the applicable TMH Manual	Annually	14 530	0	0	0	14 530
3.1.3	Timely launch of the Provincial Roads Agency	Annually	June 2018	June	0	0	0
SUB-P	ROGRAMME: CONSTRUCTION						
3.2.1	Number of bridges constructed	Annually	1	0	0	0	1
3.2.2	Number of bridges repaired	Quarterly	2	0	0	0	2
3.2.3	Number of kilometres of gravel roads upgraded to surfaced roads	Quarterly	60	10	8	20	22

Perfor	mance indicator	Reporting	Annual target	Quarterly targets			
		period	2018/19	1st	2nd	3rd	4th
SUB-P	ROGRAMME:MAINTENANCE						
3.3.1	Number of square metres of surfaced roads rehabilitated	Quarterly	500 000	40 000	40 000	190 000	230 000
3.3.2	Number of square metres of surfaced roads resealed	Quarterly	450 000	75 000	55 000	130 000	190 000
3.3.3	Number of kilometres of gravel roads re- gravelled	Quarterly	77	4	28	31	14
3.3.4	Number of square metres of blacktop patching	Quarterly	64 028	12 536.7	19 251.2	17 749.5	14 490.6
3.3.5	Number of kilometres of gravel roads bladed	Quarterly	46 987	9 583	16 179	14 979	6 246

9.3 RISK MANAGEMENT

The following risks and related mitigation plans have been identified:

Strategic Objective 3	To reduce the number of kilometers of road network in a poor or very poor condition by 1% annually over the next 5 years
Risk Title 1	Deterioration of the provincial road network due to an insufficient equitable share allocation, thereby impacting negatively on service delivery.
Mitigation/Treatment Plan	Request Provincial Treasury for additional funding/ review the funding model.
	Improve stakeholder participation.

9.4 RECONCILING PERFORMANCE TARGETS WITH THE BUDGET AND MTEF

Tables 5.1 and 5.2 below provide a summary of payments and estimates by economic classification pertaining to the Programme over the 2018/19 MTEF period.

Table 5.1 : Summary of payments and estimates by sub-programme: Programme3: Transport Infrastructure

		Adjusted Adjusted Revised esti appropriation Adjusted			Revised estimate	imate Medium-term estimates			
R thousand	2014/15	2015/16	2016/17		2017/18		2018/19	2019/20	2020/21
1. Programme Support: Roads	13 758	20 047	38 442	65 172	72 172	72 172	61 929	62 473	82 990
2. Infrastructure Planning: Roads	18 832	3 689	5 341	5 654	5 654	5 654	5 982	6 317	6 665
3. Infrastructure Design: Roads	11 287	16 306	11 090	11 449	11 449	11 449	12 113	12 791	13 995
4. Construction: Roads	660 892	923 568	854 622	1 244 581	1 254 611	1 254 611	1 246 592	1 212 718	1 258 040
5. Maintenance: Roads	533 646	371 920	419 117	344 801	364 801	364 801	380 076	409 750	462 062
Total payments and estimates	1 238 415	1 335 530	1 328 612	1 671 657	1 708 687	1 708 687	1 706 692	1 704 049	1 823 752

Table 5.2 : Summary of payments and estimates by economic classification: Programme3: Transport Infrastructure

		Outcome		Main appropriation	Adjusted appropriation	Revised estimate	Med	ium-term estimates	
R thousand	2014/15	2015/16	2016/17		2017/18		2018/19	2019/20	2020/21
Current payments	557 136	398 231	1 197 976	1 341 825	1 422 480	1 422 480	1 386 618	1 356 899	1 465 045
Compensation of employees	253 004	260 273	272 822	301 698	291 698	291 698	327 362	339 307	367 437
Goods and services	304 132	137 958	922 987	1 040 127	1 130 782	1 130 782	1 059 256	1 017 592	1 097 608
Interest and rent on land	-	-	2 167	-	-	-	-	-	-
Transfers and subsidies to:	4 340	3 949	3 835	5 494	5 494	5 494	5 813	6 138	6 475
Provinces and municipalities	-	-	-	-	-	-	-	-	-
Departmental agencies and accounts	-	1	-	-	-	-	-	-	-
Higher education institutions	-	-	-	-	-	-	-	-	-
Foreign governments	-	-	-	-	-	-	-	-	-
Public Corporations & Public Enterprises	-	-	-	-	-	-	-	-	-
Non-profit institutions	-	-	-	-	-	-	-	-	-
Households	4 340	3 948	3 835	5 494	5 494	5 494	5 813	6 138	6 475
Payments for capital assets	676 939	933 350	126 801	324 338	280 713	280 713	314 261	341 012	352 232
Buildings and other fixed structures	660 892	927 399	109 822	294 427	250 802	250 802	285 988	308 488	304 213
Machinery and equipment	16 047	5 951	16 979	29 911	29 911	29 911	28 273	32 524	48 019
Heritage Assets	-	-	-	-	-	-	-	-	-
Specialised military assets	-	-	-	-	-	-	-	-	-
Biological assets	-	-	-	-	-	-	-	-	-
Land and sub-soil assets	-	-	-	-	-	-	-	-	-
Software and other intangible assets	-	-	-	-	-	-	-	-	-
Payments for financial assets	-	-	-	-	-	-	-	-	-
Total economic classification	1 238 415	1 335 530	1 328 612	1 671 657	1 708 687	1 708 687	1 706 692	1 704 049	1 823 752

General: The growth in the budget for the period 2017/18 to 2020/21 does not follow a conventional inflationary growth pattern due to the fact that the PRMG allocation from the National Department of Transport is performance-based and thus difficult to predict. The Programme registered progress with the filling of vacant SMS positions and this was adequately budgeted for in respect of Compensation of Employees. Road maintenance projects will be funded from the PRMG. An amount has been earmarked in the PRMG allocation for recruitment of suitably qualified personnel in the technical disciplines related to transport infrastructure design, planning and implementation.

Programme Support: The purpose of the sub-programme is to provide general operational support to the Programme.

Planning: The purpose of the sub-programme is to provide planning services in support of an integrated transport infrastructure network, to promote and improve road safety and data collection.

Design: The purpose of the sub-programme is to provide for the design of transport infrastructure including support functions such as Environmental Impact Assessments (EIA), Transport Impact Assessments (TIA), surveys, expropriations, material investigations, testing, road classification and upgrading of geographic information systems. The Programme's budget growth is inflation-based.

Construction: The purpose of the sub-programme is to provide for construction of new roads, upgrading and the rehabilitation of existing infrastructure. The PRMG budget allocation previously was included under as Other Fixed Structures but has since been correctly reclassified in line with grant requirements. The significant allocations to fund routine, specialized and periodic road maintenance at Districts level in the previous financial years will have a carry-through effect in 2018/19.

Maintenance: The purpose of the sub-programme is to provide for the maintenance and repair of provincial roads by using internal and outsourced capacity. The allocation from the PRMG has increased in the 2018/19 year. The following activities are planned and funded through this sub-programme:

- Day-to-day maintenance such as clearing and cleaning of drains and culverts, vegetation control, line markings and guard rail repairs.
- Periodically-scheduled maintenance activities, which will include fog sprays or rejuvenators, surface seals, functional asphalt overlays and re-gravelling.
- Special maintenance on selected pavements areas, which include reinstatement of slope stability and repairs caused by accidents or floods.
- Rehabilitation of roads by increasing the structural capacity of existing pavement through recycling of existing layers or addition of granular layers.

10. PROGRAMME 4: COMMUNITY-BASED PROGRAMME (EPWP)

The purpose of the Programme is to direct and manage the implementation of EPWP programmes and strategies that lead to the development and empowerment of communities and contractors. Key objectives include the following:

- To ensure that there is a 5-year plan for the management, implementation, support and monitoring of the Provincial EPWP Plan in order to meet the target set by National Government.
- To ensure that a programme is in place to support Local Municipalities and Provincial Government Departments in implementing EPWP.
- To ensure that there is a dedicated technical support programme for the Infrastructure Sector so as to maximize the potential use of labour-intensive construction methods.
- To ensure capacity building through training of beneficiaries on critical and scare skills areas such as artisans, entrepreneurship and contractor development.
- To ensure that new programmes are identified, funded and included in the EPWP Programme.

The Programme contributes directly to the MTSF objective of job creation through the championing of the EPWP programme and ensuring that all sectors plan and implement appropriate projects in labour-intensive mode. The strategic objectives and activities undertaken under this Programme contribute directly towards the achievement of the following National Policy Outcome:

• A skilled workforce to support an inclusive growth path

Contribution to the VTSD economy:

In 2018/19, the Programme will contribute towards the VTSD objectives as follows:

- Coordination of emerging contractor development initiatives.
- Facilitate the development of Cooperatives as part of the EPWP Exit Strategy.
- Coordination of the Itirele Road Maintenance Programme in order to ensure that the annual target of 10 000 work opportunities is achieved.

Strategic Objective and Annual Targets for 2018/19

Str	ategic objective	Audited	I/Actual perfor	mance	Estimated	Me	dium-term targ	ets
			2015/16	2016/17	performance 2017/18	2018/19	2019/20	2020/21
4.	To provide 242 348 work opportunities and income support to poor and unemployed people through the labour-intensive delivery of public and community assets and services, thereby contributing to development in the Province by 2020.		34 184	42 123	52 838	55 784	56 000	58 000

10.1 PERFORMANCE INDICATORS AND ANNUAL TARGETS PER SUB-PROGRAMME

	Performance indicator	Audited / Au	ctual Performa	ance	Estimated	Medium-ter	n targets		Policy
		2014/15	2015/16	2016/17	performance 2017/18	2018/19	2019/20	2020/21	priority
SUB-P	ROGRAMME: COMMUNITY DEVE	LOPMENT	·	·	·				· ·
4.1.1	Number of EPWP work opportunities created by the DPW&R (Public Works sector)	18 000	3 777	3 436	4 000	1 500	1 500	1 500	PO 5; NDP Ch 6 & 9; VTSD; SS
4.1.2	Number of Full-Time Equivalents created by the DPW&R (Public Works sector)	5 998	837	1 091	1 043	1 172	1 172	1 172	PO 5; NDP Ch 6 & 9; VTSD; SS
4.1.3	Number of EPWP work opportunities created by the DPW&R (Transport Infrastructure sector)	New indicator	New indicator	New indicator	New indicator	8 500	8 500	8 500	PO 5; NDP Ch 6 & 9; VTSD; SS
4.1.4	Number of Full-Time Equivalents created by the DPW&R (Transport Infrastructure sector)	New indicator	New indicator	New indicator	New indicator	3 709	3 709	3 709	PO 5; NDP Ch 6 & 9; VTSD; SS
4.1.5	Number of youth employed (Transport Infrastructure sector)	New indicator	New indicator	New indicator	New indicator	4 675	4 675	4 675	PO 5; NDP Ch 6 & 9; VTSD; SS
4.1.6	Number of women employed (Transport Infrastructure sector)	New indicator	New indicator	New indicator	New indicator	4 675	4 675	4 675	PO 5; NDP Ch 6 & 9; VTSD; SS

4.1.7	Number of people living with disabilities employed (Transport Infrastructure sector)	New indicator	New indicator	New indicator	New indicator	170	170	170	PO 5; NDP Ch 6 & 9; VTSD; SS
SUB-P	ROGRAMME: INNOVATION AND E	MPOWERMEN	IT						
4.2.1	Number of beneficiary empowerment interventions	3	2	1	5	5	5	5	PO 5; NDP Ch 6 & 9; VTSD; SS
SUB-P	ROGRAMME: COORDINATION AN	D COMPLIAN	CE MONITORI	NG					
4.3.1	Number of public bodies reporting on EPWP targets within the Province	30	26	33	33	33	33	33	PO 5; NDP Ch 6 & 9; VTSD; SS
4.3.2	Number of interventions implemented to support public bodies in the creation of targeted number of work opportunities in the Province	1	2	2	32	32	32	32	PO 5; NDP Ch 6 & 9; VTSD; SS
4.3.3	Number of work opportunities reported in the EPWP Reporting System (EPWP – RS) by public bodies.	85 671	19 599	42 123	52 976	55 784	55 784 ¹	55 784 ²	PO 5; NDP Ch 6 & 9; VTSD; SS

10.2 QUARTERLY TARGETS

Perfor	mance indicator	Reporting	Annual target	Quarterly targets	S		
		period	2018/19	1st	2nd	3rd	4th
SUB-P	ROGRAMME: COMMUNITY DEVELOPMENT						
4.1.1	Number of EPWP work opportunities created by the DPW&R (Public Works sector)	Quarterly	1 500	1 000	500	0	0
4.1.2	Number of Full-Time Equivalents created by the DPW&R (Public Works sector)	Quarterly	1 172	260	130	391	391
4.1.3	Number of EPWP work opportunities created by the DPW&R (Transport Infrastructure sector)	Quarterly	8 500	7 025	1 000	475	0
4.1.4	Number of Full-Time Equivalents created by the DPW&R (Transport Infrastructure sector)	Quarterly	3 709	733	890	1 043	1 043

¹The Phase 4 targets to be finalized @ national level ²The Phase 4 targets to be finalized @ national level



Perform	mance indicator	Reporting	Annual target	Quarterly targe	ets		
		period	2018/19	1st	2nd	3rd	4th
4.1.5	Number of youth employed (Transport Infrastructure sector)	Quarterly	4 675	3 400	800	300	175
4.1.6	Number of women employed (Transport Infrastructure sector)	Quarterly	4 675	3 200	800	325	350
4.1.7	Number of people living with disabilities employed (Transport Infrastructure sector)	Quarterly	170	65	30	35	40
SUB-P	ROGRAMME: INNOVATION AND EMPOWERM	ENT			· ·		
4.2.1	Number of beneficiary empowerment interventions implemented	Quarterly	5	3	1	0	1
SUB-P	ROGRAMME: COORDINATION AND COMPLIA	NCE MONITORI	NG				
4.3.1	Number of public bodies reporting on EPWP targets within the Province	Quarterly	33	33	33	33	33
4.3.2	Number of interventions implemented to support public bodies in the creation of targeted number of work opportunities in the Province	Quarterly	32	8	11	7	6
4.3.3	Number of work opportunities reported in the EPWP Reporting System (EPWP – RS) by public bodies.	Quarterly	55 784	8 500	12 500	17 392	17 392

10.3 RISK MANAGEMENT

The following risks and related mitigation plans have been identified:

Strategic Objective 4	To provide 242 348 work opportunities and income support to poor and unemployed people through the labour-intensive delivery of public and community assets and services, thereby contributing to development in the Province by 2020.
Risk Title 1	Lack of commitment by public bodies in implementing EPWP guidelines in terms of EPWP implementation and monitoring.
Mitigation/Treatment Plan	 Enforce the directives in the EPWP Incentive Grant Agreement. Hold quarterly Provincial Steering Committee meetings. Hold quarterly District Steering Committee meetings with public bodies implementing EPWP.

10.4 RECONCILING PERFORMANCE TARGETS WITH THE BUDGET AND MTEF

Tables 6.1 and 6.2 below provide a summary of payments and estimates by economic classification pertaining to the Programme over the 2018/19 MTEF period.

		Outcome		Main appropriation	Adjusted appropriation	Revised estimate	Med	lium-term estimates	
R thousand	2014/15	2015/16	2016/17		2017/18		2018/19	2019/20	2020/21
1. Programme Support	5 525	5 326	3 332	7 295	4 025	4 025	5 581	6 186	7 038
2. Community Development	608 281	152 806	124 857	55 369	72 259	80 558	63 739	61 470	64 851
3. Innovation And Empowerment	1 113	4 820	5 752	6 066	2 566	2 566	6 418	6 777	7 150
4. Epwp Co-Ordination And Monitoring	2	-	-	284	164	164	300	317	335
Total payments and estimates	614 921	162 952	133 941	69 014	79 014	87 313	76 038	74 750	79 374

Table 6.1 : Summary of payments and estimates by sub-programme: Programme4: Community Based Programme

Table 6.2 : Summary of payments and estimates by economic classification: Programme4: Community Based Programme

		Outcome		Main appropriation	Adjusted appropriation	Revised estimate	Med	lium-term estimates	
R thousand	2014/15	2015/16	2016/17		2017/18		2018/19	2019/20	2020/21
Current payments	536 925	130 328	133 907	68 791	78 861	87 160	75 961	74 625	79 242
Compensation of employees	5 038	4 752	2 957	6 630	3 630	3 630	5 087	5 569	6 387
Goods and services	531 887	125 576	130 950	62 161	75 231	83 530	70 874	69 056	72 855
Interest and rent on land	-	-	-	-	-	-	-	-	-
Transfers and subsidies to:	40 000	-	-	23	33	33	24	25	26
Provinces and municipalities	-	-	-	-	-	-	-	-	-
Departmental agencies and accounts	-	-	-	-	-	-	-	-	-
Higher education institutions	-	-	-	-	-	-	-	-	-
Foreign governments	-	-	-	-	-	-	-	-	-
Public Corporations & Public Enterprises	40 000	-	-	-	-	-	-	-	-
Non-profit institutions	-	-	-	-	-	-	-	-	-
Households	-	-	-	23	33	33	24	25	26
Payments for capital assets	37 996	32 624	34	200	120	120	53	100	106
Buildings and other fixed structures	37 996	32 624	-	-	-	-	-	-	-
Machinery and equipment	-	-	34	200	120	120	53	100	106
Heritage Assets	-	-	-	-	-	-	-	-	-
Specialised military assets	-	-	-	-	-	-	-	-	-
Biological assets	-	-	-	-	-	-	-	-	-
Land and sub-soil assets	-	-	-	-	-	-	-	-	-
Software and other intangible assets	-	-	-	-	-	-	-	-	-
Payments for financial assets	-	-	-	-	-	-	-	-	-
Total economic classification	614 921	162 952	133 941	69 014	79 014	87 313	76 038	74 750	79 374

General: The Programme has a low growth percentage from 2017/18 to 2018/19 where after the growth pattern increases by 6.3% in 2019/20 and 5.5% in 2020/21.

Programme Support: The aim of the sub-programme is to provide operational support to the Programme. The Programme is currently staffed with four officials and two contract workers. The latter assists with data capturing. It is envisaged that vacant positions will be filled by the end of the financial year 2017/18.

Community Development: The aim of the sub-programme is to develop and assist emerging contractors with guidance and support to develop into sustainable enterprises. The decrease in expenditure in 2015/16 is as a result of the EPWP Exit Strategy that was implemented in that year, which purpose was to assist beneficiaries to explore other options of employment through training or by establishing cooperatives. The sub-programme continues to monitor and support the development of cooperatives in the Department.

The provincial oversight in this regard resides with the Department of Finance, Economy and Enterprise Development. The decrease in the allocation for the EPWP Integrated Grant in previous years affected the overall EPWP intake and performance. An increase is programme.

Innovation and Empowerment: The aim of the sub-programme is to develop new training programmes and identify new opportunities. The 2018/19 allocation shows an increase of 5.5%.

Coordination and Monitoring: The aim of the sub-programme is to coordinate and monitor the implementation of EPWP related plans and strategies. The growth in the allocation is marginal but may increase further as it is performance-based.

PART C:

Links to Other Plans



PART C: LINKS TO OTHER PLANS

11. LINKS TO THE LONG-TERM INFRASTRUCTURE AND OTHER CAPITAL PLANS

Conditional grants supplement the Department's funding for specific purposes as indicated under each type/name of grant. The conditional grants are subject to the provisions of the annual Division of Revenue Act.

Name of grant	Provincial Roads Maintenance Grant
Purpose	 To supplement provincial investments for preventative, routine and emergency maintenance and road rehabilitation of provincial road networks. To ensure all roads are classified as per the Roads Infrastructure Strategic Framework for South Africa and the Road Classification and Access Management guidelines. To implement and maintain road asset management systems. To supplement provincial projects for the repair of roads and bridges damaged by declared natural disasters. To improve the state of the road networks serving electricity generation infrastructure.
	✓ To improve road safety with a special focus on pedestrian access bridges in rural areas.
Performance indicators	Number of kilometres of access roads upgraded/rehabilitated/resealed
Continuation	Yes, the grant will continue
Motivation	Insufficient equitable share allocation. Lifecycle of the grant is determined by National Treasury.

Name of grant	Expanded Public Works Programme Integrated Grant for Provinces
Purpose	To incentivise Provincial Departments to expand work creation efforts through the use of labour intensive delivery methods in the following identified focus areas, in compliance with the Expanded Public Works Programme guidelines: road maintenance and the maintenance of buildings, low traffic volume roads and rural roads, other economic and social infrastructure, tourism and cultural industries, sustainable land based livelihoods and waste management.
Performance indicators	Number of work opportunities created provincially
Continuation	Continuation is determined by the National Treasury and is dependent on performance of the programme in terms of output.
Motivation	Lifecycle of the grant is determined by National Treasury.

12. PUBLIC/PRIVATE SECTOR PARTNERSHIPS

The Department does not have existing public/private partnership projects but is exploring potential partnerships with the view of enhancing our capacity to respond and contribute towards the realization of the objectives of the National and Provincial Development Plans.

13. PUBLIC ENTITIES

The Department does not have any public entities reporting to it.



PART D:

Annexures



ANNEXURE A:

STRATEGIC PLAN 2015 - 2020 CHANGES TO THE

and minor changes to the strategic objectives were made as indicated in the tables below. In order to ensure that the objective statements as contained in the Plan are measurable and in compliance with prescripts, changes were effected to the following The Department reviewed the Strategic Plan 2015 - 2020 in the 2014/15 financial year Strategic Objectives:

Strategic Objective 1

Objective	Medium Term Targets	Fargets		
	2016/17	2017/18	2018/19	2019/20
Development and		60% of KPAs 80 % of KPAs 100% of KPAs 100% of KPAs	100% of KPAs	100% of KPAs
monitoring of strategic	moderated at	moderated at	moderated at	moderated at
corporate governance	level 3	level 3	level 3	level 3
measures and plans in				
order to achieve a				
moderated MPAT score				
of level 3 on all key				
performance areas				
(KPAs) by 2020.				

Strategic Objective 3

Objective	Medium Term Targets	Fargets		
	2016/17	2017/18	2018/19	2019/20
To reduce the number of	1.0%	1.0%	1.0%	1.0%
kilometres of road	(150 km)	(150 km)	(150 km)	(150 km)
network in a poor or very				
poor condition by 1%				
annually over the next				
five years.				

Strategic Objective 4

Objective	Medium Term Targets	Fargets		
	2016/17	2017/18	2018/19	2019/20
To provide 242 348 work	45 140	48 292	55 784	55 784
opportunities and income				
support to poor and				
unemployed people				
through the labour-				
intensive delivery of				
public and community				
assets and services,				
thereby contributing to				
development in the				
Province by 2020.				

Ω
Ш
R
×
Ш
Ζ
Ζ
4

PROGRAMME 2. PUBLIC WORKS INFRASTRUCTURE
ANNUAL OUTPUTS
Immovable Asset Management
Number of immovable assets verified in the Immovable Asset Register (IAR) in accordance
With the mandatory requirements of National Treasury
C-AIMP SUDMILLED TO THE PLOVINCIAL FLEASURY IN ACCOLOANCE WITH GIAMA QUARTERLY OUTPUTS
Facilities operations
Number of condition assessments conducted on state-owned buildings
QUARTERLY OUTPUTS
Number of infrastructure designs ready for tender
Construction
Number of capital infrastructure projects completed within the agreed time period
Number of capital infrastructure projects completed within agreed budget
Maintenance
Number of planned maintenance projects awarded Number of planned maintenance projects completed within the acreed contract period
Number of planned maintenance projects completed within agreed contract period
PROGRAMME 3: TRANSPORT INFRASTRUCTURE
ANNUAL OUTPUTS
Planning
Number of kilometer of surfaced roads visually assessed as per the applicable TMH Manual
Number of kilometers of gravel roads visually assessed as per the applicable TMH Manual
Construction
Number of kilometres of gravel roads upgraded to surfaced roads
Maintenance
Number of square metres of surfaced roads rehabilitated
Number of square metres of surfaced roads resealed
Number of kilometres of gravel roads re-gravelled
Number of square metres of blacktop patching
Number of kilometres of gravel roads bladed
EPWP (Community Development) Number of work opportunities created
Number of Full-time Equivalents (FTEs) created
Number of youth employed
Number of women employed
Number of people living with disabilities employed
PROGRAMME 4: COMMUNITY-BASED PROGRAMME
Community Development
I prunited of EEVVE work opportunities created by the FLOVINCIAL Department of Fublic Works and Roads
Number of Full-Time Equivalents (FTEs) created by the Provincial Department of Public
Innovation and Empowerment
Number of Beneficiary Empowerment Interventions
Coordination and Compliance Monitoring
Number of public bodies reporting on EPWP targets within the Province Number of interventions implemented to support public hodies in the creation of terrated
number of milerventions implemented to support public bourds in the creation of targeted number of work opportunities in the Province

ANNEXURE C

Table B5: Public Works Infrastructure

Project No.	Project name	Ward No	VTSD Type	Project Status	Municipality / Region	Economic Classification (Buildings and Other fixed Structures, Goods &	Type of infrastructure	Project	duration	Source of funding			Total project cost			
						Services, Plant,machinery &					name	(Individual project or Packaged				
						Equipments, COE)	School - primary/ secondary/ specialised; admin block; water; electricity; sanitation/toilet; fencing etc	Date: Start	Date: Finish			Program)		MTEF 2018/19	MTEF 2019/20	MTEF 20/21
R thousands																
1. New and replace	cement assets					-										
1	Madikwe Sub District Offices (FA)	15	Village	Final Account	Moses Kotane	Buildings and other fixed structures	New Sub- District Office & stores (3000 sq.m)	2014/12/16	2015/12/0	Equitable share	Public Works	Individual project	19 000	100	-	
2	Pilanesberg International Airport Infrastructure: Terminal Buildings and Tower	10	Village	Working Drawings in progress	Moses Kotane	Buildings and other fixed structures	New Teminal Buiding	On Hold	On Hol	Equitable share	Public Works	Individual project	100 000	100		
3	Replacement of High Volatge Switchgear at Garona	All	Town	Planning	Mahikeng	Buildings and other fixed structures	Replace Government Buildings Infrastructure	2017/04/01	2018/03/3	Equitable share	Public Works	Individual project	6 700	5 000		
4	Installation of transformer and generators at Garona	All	Town	Planning	Mahikeng	Buildings and other fixed structures	Replace Government Buildings Infrastructure	2018/04/01	2021/03/3	Equitable share	Public Works	Individual project	18 775	5 000	3 000	10 775
5	Wellness centre phase 2 (FA)	6	Town	Final Account	Mahikeng	Buildings and other fixed structures	Creation of Integrated Health and Wellness Facilities (new building)	2015/01/31	2017/07/3	Equitable share	Public Works	Individual project	18 500	1 000		
6	Construction of Premier's house	6	Town	Planning	Mahikeng	Buildings and other fixed structures	Premiers state house	2016/04/01	2021/03/3	Equitable share	Public Works	Individual project	70 000	10 000	20 000	33 300
7	New Brickmaking plant and construction Ditsobotla	14	Village	In Construction	Mahikeng	Buildings and other fixed structures	New brick making plant, also supplying bricks to Itsoseng internal roads	2015/01/05	2021/03/3	Equitable share	Public Works	Individual project	4 073	500	500	500
8	Design - Construction	N/A	N/A	Design	N/A	Buildings and other fixed structures	Design - Construction	2016/04/01	2021/03/3	Equitable share	Public Works		45 202	12 868	13 589	14 676
9	New Brickmaking plant and construction: Ventersdorp	3	Town	In Construction	Ventersdorp	Buildings and other fixed structures	New brick making plant	2016/04/01	2021/03/3	Equitable share	Public Works	Individual project	5 613	500	500	500
10	Enviro Loo Toilets and Brick Making Plant (B) (Brickmaking)	11	Village	Final Account	Greater Taung Municipality	Buildings and other fixed structures	4277 Toilets	2015/01/05	2021/03/3	Equitable share	Public Works	Individual project	17 200	500	500	500
11	Construction of New Offices for PWR Sub-District Workshop, Vryburg Roads camp	7	Town	Planning	Naledi Local Municipality	Buildings and other fixed structures	Construction of new sub-district offices	2016/04/01	2021/03/3	Equitable share	Public Works	Individual project	20 000	1 000	4 000	15 000
12	Mahikeng New Brickmaking plant and construction	All	Village	In Construction	Greater Taung Municipality	Buildings and other fixed structures	Brick Making Plant	2015/01/05	2021/03/3	Equitable share	Public Works	Individual project	5 000	500	500	500
Total New and Re	placement Assets												330 063	37 068	42 589	75 751
2. Upgrades and a			1		1	1	1 1			1		1		r		,
13	Paving of Auction Yard and Internal Roads in Bojanala District	18	Town	Ongoing	Rustenburg	Buildings and other fixed structures	Paving of internal road	2017/01/10	2019/03/3	Equitable share	Public Works	Individual project	2 200	200		
14	Rustenburg District Offices: 2 x UPS's	18	Town	Ongoing	Rustenburg	Buildings and other fixed structures	Uninterrupted puwer suplies	2018/04/01	2019/08/3	Equitable share	Public Works	Individual project	2 800	2 800		
15	Garona Office space phase 3	6	Town	Design	Mahikeng	Buildings and other fixed structures	Upgrading of Legal and other offices	2018/01/10	2021/01/3	Equitable share	Public Works	Individual project	20 000	1 000	1 000	15 000
16	Old Parliament phase 3 (a) - Ablution Facilities	6	Town	Planning	Mahikeng	Buildings and other fixed structures	Old Parliament Renovations (Lifts, Electrical installation, Airconditioning, rest rooms)	2017/04/01	2020/03/3	Equitable share	Public Works	Individual project	19 500	5 000	10 000	
17	Old Parliament phase 3 (b) - Renovations to offices	6	Town	Planning	Mahikeng	Buildings and other fixed structures	Old Parliament Renovations (Lifts, Electrical installation, Airconditioning, rest rooms)	2017/04/01	2020/03/3	Equitable share	Public Works	Individual project	110 000	2 000	39 200	
18	Garona West Carport	6	Town	Planning	Mahikeng	Buildings and other fixed structures	Carports	2018/08/01	2019/05/3	Equitable share	Public Works	Individual project	4 000	2 000		
19	Garona West Perimeter Wall	6	Town	Planning	Mahikeng	Buildings and other fixed structures	Perimeter wall	2018/08/01	2021/05/3	Equitable share	Public Works	Individual project	3 000		1 000	2 000

20	Guard House - MEC's houses	6,9,28	Town	Planning	Mahikeng	Buildings and other fixed structures	Construction of Guard House	2018/08/01	2020/05/20	Equitable share	Public Works	Individual project	5 500	2 341	683	
					Ŭ	ů.	Additions to Carpenter's							Z 341		
21	Prestige Carpenter's Workshop	6	Town	Planning	Mahikeng	Buildings and other fixed structures	workshop	2019/08/01	2021/10/30	Equitable share	Public Works	Individual project	20 000		4 000	14 000
22	Installation of Stand by Generator at Kameeldoring Road Camp	14	Town	Planning	Ramotshere Moilwa	Buildings and other fixed structures	Installation of Stand by Generator at Kameeldoring Road Depot	2018/04/01	2019/03/31	1 Equitable share	Public Works	Individual project	700	700		
23	Construction of offices and stores at Reitsdraai road depot	3	Village	Planning	Disobotla	Buildings and other fixed structures	Construction of offices and stores at Reitsdraai road depot (VUKUPHILE)	2018/04/01	2019/03/31	I Equitable share	Public Works	Individual project	4 000	400		
24	Ugrading at Mmabatho Workshop (yellow and white fleet)	6	Town	Planning	Mahikeng	Buildings and other fixed structures	Ugrading at Mmabatho Workshop (yellow and white fleet) (VUKUPHILE)	2018/04/01	2019/03/31	I Equitable share	Public Works	Individual project	4 000	4 000		
25	Construction of Workshops and stores at Atamelang Sub District Office		Village	Planning	Tswaing local municipality	Buildings and other fixed structures	Construction of offices and stores	2018/04/01	2018/03/30	Equitable share	Public Works	Individual project	2 900	200		
26	Upgrading of roof at Ditsabotla Sub District Office		Township	Planning	Ngaka Modiri Molema District Municipality	Buildings and other fixed structures	Construction of new store	2018/07/01	2019/03/30	Equitable share	Public Works	Individual project	2 800	2 800		
27	Installations of Stand By Gen at Kameeldoring		Village	Planning	Ratlou local municipality	Buildings and other fixed structures	Intallation of 30m Scissors Mast Light	2018/10/01	2019/03/30	Equitable share	Public Works	Individual project	450	650		
28	Installation of High Mast Light at Kameeldoorn Road Depot		Small Dorpie	Planning	Ramotshere Moiloa	Buildings and other fixed structures	Intallation of 30m Scissors Mast Light	2019/07/01	2020/03/30	Equitable share	Public Works	Individual project	500	500	-	
29	Upgrading of Itsoseng Sub District Stores		Township	Planning	Ditsobotla local municipality	Buildings and other fixed structures	Upgrade roof struccture	2019/07/01	2020/03/30	Equitable share	Public Works	Individual project	1 600		1 600	
30	Potchefstroom Agriculture cluster A (FA)	4	Town	Final Account	Tlokwe	Buildings and other fixed structures	Renovation and repairs of Potch College	2016/04/01	2018/03/31	Equitable share	Public Works	Individual project	1 500	100		
31	Potchefstroom Agriculture cluster B	4	Town	Final Account	Tlokwe	Buildings and other fixed structures	Upgrading of accommodation (hostels),	2016/04/01	2019/03/31	I Equitable share	Public Works	Individual project	21 000	2 850		
32	Supply and Installation of Standby Generator District Office, Vryburg	2	Town	Planning	Naledi Local Municipality	Buildings and other fixed structures	Supply, Delivery, Installation of a 200KVa Standby Gerator Set	2017/04/01	2018/06/01	I Equitable share	Public Works	Individual project	600	10		
33	Additions of Offices and Board room for Vryburg District offices	2	Town	Construction 10%	Naledi Local Municipality	Buildings and other fixed structures	Upgrading of offices, store- room and carports	2018/02/01	2020/03/31	1 Equitable share	Public Works	Individual project	15 000	4 000	11 000	
34	Upgrade of the Mech. Workshop with 3 offices and toilets	5	Village	Planning	Kagisano-Molopo	Buildings and other fixed structures	Offices and Toilet	2019/04/01	2020/03/31	I Equitable share	Public Works	Individual project	3 000		3 000	
35	Construction of Outbuilding for the Mini GaRona, Vryburg	7	Town	Planning	Naledi Local Municipality	Buildings and other fixed structures	Cleaners room, Store-room for Equipments, Toilets and Tuck- shop	2018/06/01	2021/02/01	1 Equitable share	Public Works	Individual project	5 000		-	5 000
36	Construction of 4 Offices and Training Hall at Morokweng Roads Camp for PWR	5	Village	Planning	Kagisano-Molopo	Buildings and other fixed structures	Offices and Hall	2019/07/01	2021/01/31	1 Equitable share	Public Works	Individual project	5 000		2 000	3 000
Total Upgrades an	d additions												255 050	31 551	73 483	39 000
2 Debrillion	enovations and refurbishments															
3. Renabilitation, r 37	enovations and refurbishments Information Technology Infrastructure throughout Boj district	ALL	N/A	Ongoing	Bojanala	Buildings and other fixed structures	Renovations and repairs to data cabling in offices	2016/04/01	2021/03/31	1 Equitable share	Public Works	Individual project	4 000	1 000	1 000	1 000
38	Moretele Office Park phase 2a (Generator, paving, sewer, carports) (FA)	25	Village	Construction 75%	Moretele	Buildings and other fixed structures	Upgrading of Sewerage, internal roads, covered carports, high mast ligths, electrical works and Generator	2015/06/01	2016/05/31	l Equitable share	Public Works	Individual project	37 000	300		
39	Moretele Office Park phase 2b (Repairs and Renovations to offices)	25	Village	Planning	Moretele	Buildings and other fixed structures	Upgrading of Auditorium kitchen, covered carports, Health Store, Gate House, DPWRT Maintenance Warehouse.	2018/04/01	2020/04/01	I Equitable share	Public Works	Individual project	33 000	15 000	22 000	1 000
40	Moretele Office Park Storm Damage		Village	Practical completion	Moretele L M	Buildings and other fixed structures	Repairs and renovation of Moretele Office Park	2014/12/04	2016/08/06	Equitable share	Public Works	Individual project				
41	Rustenburg Water Reticulatio (FA)	18		Final Account	Rustenburg	Buildings and other fixed structures	Renovation and repiars of Rustenburg Water reticulation	2014/05/01	2015/05/01	I Equitable share	Public Works	Individual project	1 500			

42	Rustenburg Sub District Offices,Stores & Workshops NW02739	18	Town		Rustenburg	Buildings and other fixed structures	Renovations and repairs,painting internally & extarnally	2018/05/01	2019/10/31	Equitable share	Public Works	Individual project	5 000	4 000		
43	Rustenburg District Roads Stores and Workshops NW02741	18	Town		Rustenburg	Buildings and other fixed structures	Renovations and repairs,painting internally & extarnally	2018/05/01	2020/02/28	Equitable share	Public Works	Individual project	2 100	3 100		
44	Bojanala x 6 houses R & R Project 2	30	Town		Moses Kotane	Buildings and other fixed structures	Renovations and repairs,painting internally & externally,replacing gutters & garage doors	2018/05/01	2020/02/28	Equitable share	Public Works	Individual project	2 400	2 400		
45	Rustenburg Waterval &Zendeling street House	18	Town		Rustenburg	Buildings and other fixed structures	Renovations and repairs,painting internally & externally,replacing gutters & garage doors	2019/05/01	2020/02/28	Equitable share	Public Works	Individual project	600		600	
46	Swartruggens Service Point Offices and Workshops	18	Town		Swartruggens	Buildings and other fixed structures	Renovations and repairs, painting internally & externally, replacing gutters & garage doors	2019/05/01	2020/02/28	Equitable share	Public Works	Individual project	3 500	3 000	500	
47	Information Technology Infrastructure Programme Throughout NMM District	ALL	N/A	N/A	Mahikeng Ward ALL	Buildings and other fixed structures	Renovations and repairs to data cabling in offices	2016/04/01	2021/03/31	Equitable share	Public Works	Packaged program	4 000	3 000	1 000	15 000
48	Lowe Residences (FA)	6	Town	Planning	Mahikeng	Buildings and other fixed structures	Renovation of Lowe Residences	2016/01/20	2017/03/31	Equitable share	Public Works	Individual project	100			
49	Rehabilitation of Head Office building (Roads and Transport)	6	Town	Construction	Mahikeng	Buildings and other fixed structures	Repairs to bridge and offices of new building	2015/01/07	2019/01/07	Equitable share	Public Works	Individual project	61 000	11 814		
50	Restoration of Fire damage to Justice building (Final account)	6	Town	Planning	Mahikeng	Goods & Services	Repair of fire damage	2016/04/01	2017/03/31	Equitable share	Public Works	Individual project	100			
51	Park City Town Houses repairs and renovations	7	Town	Planning	Mahikeng	Buildings and other fixed structures	Renovations of 8 block of flats	2018/06/01	2019/02/01	Equitable share	Public Works	Individual project	1 900	1 900		
52	Information Technology Infrastructure (Throughout KK district)	N/A	Town	N/A	Tlokwe	Buildings and other fixed structures	Renovations and repairs to data cabling in offices	2017/04/02	31/03/2021	Equitable share	Public Works	Packaged program	2 500	1 000	1 000	1 000
53	Ramosa Riekert Phase 2 (FA)	6	Town	Final Account	Tlokwe	Buildings and other fixed structures	Renovations and repairs	2016/04/01	2017/03/31	Equitable share	Public Works	Individual project	100	-		
54	PWR:Unit 'W' 7 Official Residents Package 1	1	Town	Planning	JB Marks LM	Buildings and other fixed structures	Renovations of official residences to ceilings, floor and wall tiles including painting of internal walls,toilets,etc.	2020/05/01	2021/03/31	Equitable share	Public Works	Individual project	610			610
55	PWR:Unit 'W' 7 Official Residents Package 2	1	Town	Planning	JB Marks LM	Buildings and other fixed structures	Renovations of official residences to ceilings, floor and wall tiles including painting of internal walls,toilets,etc.	2020/05/01	2021/03/31	Equitable share	Public Works	Individual project	610			610
56	PWR:Unit 'W' 7 Official Residents Package 3	1	Town	Planning	JB Marks LM	Buildings and other fixed structures	Renovations of official residences to ceilings, floor and wall tiles including painting of internal walls,toilets,etc.	2020/05/01	2021/03/31	Equitable share	Public Works	Individual project	610			610
57	PWR:Unit 'W' 5 Official Residents and a hall: Package 4	1	Town	Planning	JB Marks LM	Buildings and other fixed structures	Renovations of official residences to ceilings, floor and wall tiles including painting of internal walls,toilets,etc.	2020/05/01	2021/03/31	Equitable share	Public Works	Individual project	610			610
	Renovations of PWR workshop at Tshepong Hospital		Town	Planning	Matlosana	Buildings and other fixed structures	Renovations of office to ceilings, floor and wall tiles including painting of internal walls.toilets.etc.	2018/05/01	2019/03/31	Equitable share	Public Works	Individual project	1 500	1 500		

59	Renovations of PWR workshop at Klerksdorp Hospital		Town	Planning	Matlosana	Buildings and other fixed structures	Renovations of office to ceilings, floor and wall tiles including painting of internal walls, toilets, etc.	2018/05/01	2019/03/31	Equitable share	Public Works	Individual project	1 500	1 500		
60	Renovations of PWR workshop at Witrand Hospital		Town	Planning	Tlokwe	Buildings and other fixed structures	Renovations of office to ceilings, floor and wall tiles including painting of internal walls.toilets.etc.	2018/05/01	2019/03/31	Equitable share	Public Works	Individual project	1 500	1 500		
61	Renovations of PWR workshop at Potchefstroom Hospital		Town	Planning	Tlokwe	Buildings and other fixed structures	Renovations of office to ceilings, floor and wall tiles including painting of internal walls,toilets,etc.	2019/05/01	2020/03/31	Equitable share	Public Works	Individual project	1 500		1 500	
62	Renovations of PWR workshop at Wolmaranstad Hospital		Town	Planning	Maquassie	Buildings and other fixed structures	Renovations of office to ceilings, floor and wall tiles including painting of internal walls.toilets.etc.	2019/05/01	2020/03/31	Equitable share	Public Works	Individual project	1 500		1 500	
63	Renovations of PWR four Official residence at Wolmaransstad		Town	Planning	Maquassie	Buildings and other fixed structures	Renovations of office to ceilings, floor and wall tiles including painting of internal walls,toilets,etc.	2019/05/01	2020/03/31	Equitable share	Public Works	Individual project	1 000		1 000	
64	Information Technology Infrastructure throughout district RSM	all wards	Towns/villages	Planning	Dr Ruth segomotsi Mompati	Buildings and other fixed structures	Renovations and repairs to data cabling in offices	01/04/2016	31/03/2021	Equitable share	Public Works	Packaged program	5 000	1 000	1 000	1 000
65	PWR Office at Nelson Street Vryburg	7	Town	Planning	Naledi Local Municipality	Buildings and other fixed structures	Renovations and repairs	2018/07/31	2021/02/28	Equitable share	Public Works	Individual project	2 900	2 000	900	3 000
Total Rehabilitati	ion, renovations and refurbishments	İ											177 640	54 014	32 000	24 440
-		1	1	1		1						1				
4. Maintenance a	and repairs															
	ind repaire															
66	Day to Day Maintananace of all government facilities in Bojanala	All	All	On Going	All	Goods & Services	Day to day maintanace of houses, government building and purchasing of equipment	2018/04/01	2021/03/31	Equitable share	Public Works	Individual project	20 000	6 000	6 360	10 000
66	government facilities in Bojanala Rustenburg District Admin Buildings NW02741	All 18	All Town	On Going	All Rustenburg	Goods & Services Goods & Services	houses, government building and purchasing of equipment etc Maintenance and repairs,painting internally & extarnally	2018/04/01 2018/06/01		Equitable share Equitable share	Public Works Public Works	Individual project Individual project	20 000	6 000 2 000	6 360	10 000
	government facilities in Bojanala Rustenburg District Admin Buildings			On Going	All Rustenburg Madibeng L M		houses, government building and purchasing of equipment etc Maintenance and repairs,painting internally &		2019/11/28						6 360	10 000
67	government facilities in Bojanala Rustenburg District Admin Buildings NW02741 Brits DPWR Service point Roads	18	Town	On Going	, , , , , , , , , , , , , , , , , , ,	Goods & Services	houses, government building and purchasing of equipment elc Maintenance and repairs, painting internally & extamally Reseal & paint roofs Painting	2018/06/01	2019/11/28 2018/11/30	Equitable share	Public Works	Individual project	4 000	2 000	6 360	10 000
67	government facilities in Bojanala Rustenburg District Admin Buildings NW02741 Brits DPWR Service point Roads and Workshops	18 23	Town	On Going	Madibeng L M	Goods & Services Goods & Services	houses, government building and purchasing of equipment elc Maintenance and repairs, painting internally & extamally Reseal & paint roots Painting internally & externally Reseal & paint roots Painting	2018/06/01 2018/05/01	2019/11/28 2018/11/30 2018/11/30	Equitable share Equitable share	Public Works Public Works	Individual project Individual project	4 000	2 000	6 360	10 000
67 68 69	government facilities in Bojanala Rustenburg District Admin Buildings NW02741 Brits DPWR Service point Roads and Workshops Mantsho Road Camp: Renovation	18 23 1	Town Town Town Township	On Going	Madibeng L M Moses Kotane	Goods & Services Goods & Services Goods & Services	houses, government building and purchasing of equipment etc. Maintenance and repairs, painting internally & extarnally Reseal & paint roofs Painting internally & externally Reseal & paint roofs Painting internally & externally Reseal & paint roofs Painting	2018/06/01 2018/05/01 2018/05/01	2019/11/28 2018/11/30 2018/11/30 2020/11/30	Equitable share Equitable share Equitable share	Public Works Public Works Public Works	Individual project Individual project Individual project	4 000 3 000 1 500	2 000		10 000
67 68 69 70	government facilities in Bojanala Rustenburg District Admin Buildings NW02741 Brits DPWR Service point Roads and Workshops Manisho Road Camp: Renovation Bridge 16 Camp: Renovation	18 23 1 1	Town Town Township Township	On Going	Madibeng L M Moses Kotane Moses Kotane	Goods & Services Goods & Services Goods & Services Goods & Services	houses, government building and purchasing of equipment elc Maintenance and repairs, painting internally & extamally Reseal & paint roofs Painting internally & externally Reseal & paint roofs Painting internally & externally Reseal & paint roofs Painting internally & externally Reseal & paint roofs Painting internally & externally	2018/06/01 2018/05/01 2018/05/01 2019/05/01	2019/11/28 2018/11/30 2018/11/30 2020/11/30 2020/11/30	Equitable share Equitable share Equitable share Equitable share Equitable share	Public Works Public Works Public Works Public Works Public Works	Individual project Individual project Individual project Individual project	4 000 3 000 1 500 1 500	2 000	1 000	10 000
67 68 69 70 71	government facilities in Bojanala Rustenburg District Admin Buildings NW02741 Brits DPWR Service point Roads and Workshops Manisho Road Camp: Renovation Bridge 16 Camp: Renovation Koster Road Camp: Renovation Brits DPWR Sub Dist Office	18 23 1 1 6	Town Town Township Township Small Dorpie	On Going	Madibeng L M Moses Kotane Moses Kotane Moses Kotane	Goods & Services Goods & Services Goods & Services Goods & Services Goods & Services	houses, government building and purchasing of equipment etc. Maintenance and repairs, painting internally & extarnally Reseal & paint roots Painting internally & externally Reseal & paint roots Painting internally & externally Painting internally &	2018/06/01 2018/05/01 2018/05/01 2019/05/01 2019/05/01	2019/11/28 2018/11/30 2018/11/30 2020/11/30 2020/11/30 2020/11/30 2019/03/29	Equitable share Equitable share Equitable share Equitable share Equitable share Equitable share	Public Works Public Works Public Works Public Works Public Works Public Works	Individual project Individual project Individual project Individual project Individual project	4 000 3 000 1 500 1 500 1 500	2 000 3 000 2 000	1 000	10 000
67 68 69 70 71 72	government facilities in Bojanala Rustenburg District Admin Buildings NWUZ741 Brits DPWR Service point Roads and Workshops Mantsho Road Camp: Renovation Bridge 16 Camp: Renovation Koster Road Camp: Renovation Koster Road Camp: Renovation Brits DPWR Sub Dist Office NW00068 Day to Day Maintenance of all government facilities in NIMM Services and maintanace of electrical and Mechanical Equipment.	18 23 1 1 6 23 N/A	Town Township Township Small Dorpie Town		Madibeng L M Moses Kotane Moses Kotane Moses Kotane Madibeng L M Ngaka Modiri Molema	Goods & Services Goods & Services Goods & Services Goods & Services Goods & Services Goods & Services	houses, government building and purchasing of equipment elc Maintenance and repairs, painting internally & extamally Reseal & paint roofs Painting internally & externally Reseal & paint roofs (695sq.m) Painting internally & externally(6540sq.m)	2018/06/01 2018/05/01 2019/05/01 2019/05/01 2019/05/01 2017/09/30	2019/11/28 2019/11/30 2019/11/30 2020/11/30 2020/11/30 2020/11/30 2019/03/29 31/03/2021	Equitable share Equitable share Equitable share Equitable share Equitable share Equitable share	Public Works	Individual project Individual project Individual project Individual project Individual project Individual project	4 000 3 000 1 500 1 500 1 500 3 000	2 000 3 000 2 000 1 000	1 000	
67 68 69 70 71 72 73	government facilities in Bojanala Rustenburg District Admin Buildings NW02741 Brits DPWR Service point Roads and Workshops Mantsho Road Camp: Renovation Bridge 16 Camp: Renovation Koster Road Camp: Renovation Koster Road Camp: Renovation Brits DPWR Sub Dist Office NW00068 Day to Day Maintenance of all government facilities in NMM	18 23 1 1 6 23 N/A	Town Township Township Small Dorpie N/A N/A	N/A	Madibeng L M Moses Kotane Moses Kotane Moses Kotane Madibeng L M Ngaka Modri Molema District Municipality Ngaka Modri Molema	Goods & Services	houses, government building and purchasing of equipment etc Maintenance and repairs, painting internally & extamally Reseal & paint roots Painting internally & externally Reseal & paint roots Painting internally & externally Painting internally & externally Painting internally & externally(6540sq.m) Maintenance	2018/06/01 2018/05/01 2018/05/01 2019/05/01 2019/05/01 2019/05/01 2017/09/30 01/04/2016	2019/11/28 2019/11/30 2019/11/30 2020/11/30 2020/11/30 2020/11/30 2019/03/29 31/03/2021 31/03/2021	Equitable share Equitable share Equitable share Equitable share Equitable share Equitable share Equitable share	Public Works Publi	Individual project Individual project Individual project Individual project Individual project Individual project Packaged program	4 000 3 000 1 500 1 500 1 500 3 000 4 000	2 000 3 000 2 000 1 000 6 999	1 000	
67 68 69 70 71 72 73 74	government facilities in Bojanala Rustenburg District Admin Buildings NW02741 Brits DPWR Service point Roads and Workshops Manisho Road Camp: Renovation Bridge 16 Camp: Renovation Koster Road Camp: Renovation Koster Road Camp: Renovation Brits DPWR Sub Dist Office NW00068 Day to Day Maintenance of all government facilities in NMM Services and maintanace of electrical and Mechanical Equipment Renovations and Repairs at Zeerust	18 23 1 1 6 23 N/A	Town Township Township Small Dorpie Town N/A N/A	NA	Madibeng L M Moses Kotane Moses Kotane Moses Kotane Madibeng L M Ngaka Modiri Molema District Municipality Ngaka Modiri Molema	Goods & Services	houses, government building and purchasing of equipment elc Maintenance and repairs, painting internally & extamally Reseal & paint roofs Painting internally & externally Reseal & paint roofs(955s.m) Painting internally & externally(6540s.m) Maintenance	2018/06/01 2018/05/01 2019/05/01 2019/05/01 2019/05/01 2017/09/30 01/04/2016 01/04/2016	2019/11/28 2019/11/30 2019/11/30 2020/11/30 2020/11/30 2019/03/29 31/03/2021 31/03/2021 31/03/2019 2019/03/30	Equitable share Equitable share Equitable share Equitable share Equitable share Equitable share Equitable share Equitable share	Public Works Publi	Individual project Individual project Individual project Individual project Individual project Individual project Packaged program Packaged program	4 000 3 000 1 500 1 500 1 500 3 000 4 000 1 000	2 000 3 000 2 000 1 000 6 999 1 000	1 000	

91	9 houses in the Pudimoe residential area	5	Village	Planning	Greater Taung Municipality	Goods & Services	Maintenance and repairs of State Houses	2017/01/04	2019/03/31	Equitable share	Public Works	9 Separate Projects	2 500	70		
92	Data Cabling 20 Malt Street	7	Town	Planning	Naledi Local Municipality	Goods & Services	Data Cabling	2018/01/04	2019/03/31	Equitable share	Public Works	Individual project	800	800		
93	5 houses in the Vryburg residential area	6	Town	Planning	Naledi Local Municipality	Goods & Services	Maintenance and repairs of State Houses	2018/01/04	2020/03/31	Equitable share	Public Works	9 Separate Projects	2 200	1 000	1 000	
94	Day to Day mantainanace:DRSM	all wards	Towns/villages	as and when required	all local municipalities	Goods & Services	Maintenance	2016/01/04	2021/03/31	Equitable share	Public Works	Packaged program	1 440	6 500	6 890	10 462
Total Maintenance	e Budget												92 740	45 159	46 220	43 762
	QUARTERLY TARGETS		·											45 159	46 220	43 762
	APP TOTALS													'		
5. Infrastructure to	ransfers - current															
Total Infrastructur	re transfers - current															
6. Infrastructure to	ransfers - capital		-	-	1	1	r	ı		r	1					
	re transfers - capital															
7. Programe Mana	agement Fees 1			1	1	1	1	1			1	1				-
			-													
0.0-F (UD	itation; EIG / HRFG)															
	Technical Capacity (Budget for	1	1		1		1	1			1					
	seperately)	N/A	N/A	Planning	N/A	CoE	Technical Capacity provision	2016/01/04	2019/03/31	Equitable share	Public Works		100	10 000	10 800	11 664
Total CoE (HR cap	pacitation; EIG / HRFG)												100	10 000	10 800	11 664
Total Public Work	s & Roads (DPW Sector) Infrastruct	ure												177 792	205 092	194 617
														177 792	205 092	194 617
																-0
		nd Renovations Budgets only, exc	luding Designs and Capacity Buildin	ng, as well as Maintena	ance								855 593	119 765	145 283	136 179
Building Infrastru	cture Budgets													119 765	145 283	136 179

Building Infrastructure Budgets

119 765 145 283 136 179

. . .

Table B5: Transpsort Infrastructure

No.						Economic Classification (Building and Other Fixed Structures, Goods		Proiect	duration	Source	Budget					MTEF	
R thousands	Project name	Project Status	Ward Number	VTSD Type	Municipality / Region	& Services, Plant, Machinary & Equipment, COE)	Type of infrastructure	Date: Start	Date: Finish	of funding	programme name	Implementing Agent	Total project cost	Expenditure to date from previous years	MTEF 2018/19	MTEF 2019/20	MTEF 2020/21
4 No. 14 . 4																	
1. New infrastru	cture assets																
	Construction of Bridge over rail (level crossing) on Dr Moroka Street in Rustenburg	Construction	15,8,14	Town	Bojanala Platinum District Municipality	Bulding and Other fixed Structures	Bridge	1-May-18	1-Dec-21	PRMG	Transport Infrastructure	DPWR	190 000	23 770	45 000	60 000	45 000
	Repair and construction of Madidi bridge road D637 over Sand River	Construction	3	Village	Bojanala Platinum District Municipality	Bulding and Other fixed Structures	Bridge	1-Jul-17	1-Nov-19	PRMG	Transport Infrastructure	DPWR	48 442	4 558	30 600	2 250	
	Upgrading Wolmaransstad Weighbridge	Planning & Design	3	Small dorpie	Dr Kenneth Kaunda District Municipality	Bulding and Other fixed Structures	Bridge	1-May-20	30-Nov-21	E.S	Transport Infrastructure	DPWR	57 500	172	-	-	10 000
	Bridge repairs over the vaal river in the Dr Kenneth Kaunda District	Planning & Design					Bridge	15-Oct-18	15-Jun-19	PRMG			25 000		15 000	10 000	-
ew infrastructure	assels												320 942	28 500	90 600	72 250	55 000
grades and addi	tions																
	Upgrading of Dwarsberg Derdepoort Road - P124/1 (Dwarsberg to Limpopo border) (19.2 km) - D53 (P124/1 to Molatedi to Madikwe) (18.8 km) - P124/1 (River to Bolswana Border) (Including 50% of Bridge Widening) (1.7 km) –				Bojanala Platinum District	Bulding and Other fixed Structures					Transport						
PWR 46/16	(39.7km) Upgrading from gravel to surface standard of Road D402	Construction	1	Villages	Municipality Ngaka Modiri Molema		Road	1-Sep-17	1-Dec-21	ES	Infrastructure Transport	DPWR	280 000	10 587	45 000	10 000	5 000
PWRT 103/11	through villages of Manamolela to Deelpan to Kopela (23km)	Construction	1,4	Villages	District Municipality	Bulding and Other fixed Structures	Road	1-Sep-17	1-Jul-20	ES	Infrastructure	DPWR	235 000	-	32 500	5 000	-
	Upgrading of Roads D406 (Mareetsane, Kopela and Witpan Villages); D2126 (Kopela to Ganalaagte Villages) and D1401 (Deelpan Road)	Project Initiation	2,3,4	Villages	Ngaka Modiri Molema District Municipality	Bulding and Other fixed Structures	Road	1-Apr-21	1-May-22	ES	Transport Infrastructure	DPWR	141 600	_	-	-	9 000
PWRT 121/12	Upgrading of Road D966 and D104 to P68/1 from Cassel via Louwna	Planning & Design	9	Villages	Dr Ruth Segomotsi Mompati District Municipality	Bulding and Other fixed Structures	Road	1-Apr-21	1-May-22	ES	Transport Infrastructure	DPWR	168 000	8 946	-		8713
PWRT 84/13	Upgrading of Road D608 between Mogogela to Mathibestad	Planning & Design	24,12	Villages	Bojanala Platinum District Municipality	Bulding and Other fixed Structures	Road	1-Apr-21	1-May-22	ES	Transport Infrastructure	DPWR	50 000	2 460		-	8 000
PWRT 91/13	Upgrading of Road D201 from Pampierstad to Matlapaneng	Planning & Design	23	Villages	Dr Ruth Segomotsi Mompati District Municipality	Bulding and Other fixed Structures	Road	1 Apr 01	1 May 22	ES	Transport Infrastructure	DPWR	302 400	10 420			10 000
FWRI 31/13	opgrauling of Road D201 from Partipletstad to matiapartering	Fidililliy & Design	23	villayes	iviunicipality		Nudu	1-Apr-21	1-May-22	Eð	Initiasti ucture	DEMIN	302 400	10 420	-	-	10 000
PWRT 92/13	Upgrading of Road D3462 from P71/7 (N14) to Dithakwaneng (10km) (Paving bricks,labour intensive)	Construction	5	Villages	Ngaka Modiri Molema	Bulding and Other fixed Structures	Road	1-Nov-17	1-Dec-18	ES	Transport Infrastructure	DPWR	130 000	14 176	50 000	5 000	
PWRT 93/13	Upgrading of Road D634 from Swartdam to Jonathan	Planning & Design	7	Villages	Bojanala Platinum District Municipality	Bulding and Other fixed Structures	Road	1-Sep-19	1-Sep-21	ES	Transport Infrastructure	DPWR	130 000	19 803	-	34 403	2 500
	Upgrading of Road Z411 from P87/1 Kopfontein border to Madikwe game reserve	Construction	19	Small dorpie	Bojanala Platinum District Municipality	Bulding and Other fixed Structures	Road	1-Jul-17	20-Jul-18	ES	Transport Infrastructure	DPWR	67 480	20 806	46 000	3 000	

				T													
PWRT 92/13	Upgrading of Road D3462 from P71/7 (N14) to Dithakwaneng (10km) (Paving bricks,labour intensive)	Construction	5	Villages	Ngaka Modiri Molema	Bulding and Other fixed Structures	Road	1-Nov-17	1-Dec-18	ES	Transport Infrastructure	DPWR	130 000	14 176	50 000	5 000	
PWRT 93/13	Upgrading of Road D634 from Swartdam to Jonathan	Planning & Design	7	Villages	Bojanala Platinum District Municipality	Bulding and Other fixed Structures	Road	1-Sep-19	1-Sep-21	ES	Transport Infrastructure	DPWR	130 000	19 803	-	34 403	2 500
PWRT 94/13	Upgrading of Road Z411 from P87/1 Kopfontein border to Madikwe game reserve	Construction	19	Small dorpie	Bojanala Platinum District Municipality	Bulding and Other fixed Structures	Road	1-Jul-17	20-Jul-18	ES	Transport Infrastructure	DPWR	67 480	20 806	46 000	3 000	
PWRT 97/13	Upgrading from gravel to surface standard of Road D1537 and D1437 at Buffelspoort Dam (20km)	Planning & Design		Small dorpie	Bojanala Platinum District Municipality	Bulding and Other fixed Structures	Road	1-Apr-20	1-Oct-21	ES	Transport Infrastructure	DPWR	100 000	4 263	_	_	10 000
PWRT 99/13	Upgrading of Road D520 from Mokolokwe to Bethani	Planning & Design	30,29	Villages	Bojanala Platinum District Municipality	Bulding and Other fixed Structures	Road	1-Sep-19	1-Oct-20	ES	Transport Infrastructure	DPWR	75 000	2 801	-	20 000	5 000
PWR 127/14	Upgrading from gravel to surface standard of Road D479 from Khunotsoana village to T Junction of N4 and Tweefontein (27 km)	Construction	14	Village,Small dorpie	Ngaka Modiri Molema	Bulding and Other fixed Structures	Road	1-Sep-17	1-Oct-21	ES	Transport Infrastructure	DPWR	175 500	16 324	15 000	5 000	_
PWR 239/14	Upgrading from gravel to surface standard of Road D208, D206, D209, from Manthe through villages of Pitsong, Dikhuting, Graspan, Mothanthanyane, Longaneng, Molelema up to Matsheng (45km)	Planning & Design	16,26,15	Villages	Dr Ruth Segomotsi Mompati District Municipality	Bulding and Other fixed Structures	Road	1-Sep-20	1-0ct-21	ES	Transport Infrastructure	DPWR	225 000	25 003	-	_	10 000
PWR 30/15	Upgrading of Road P66/1 (Kgomo Kgomo to P66/1) and Road D614 / 2514 (P65/1 to Lebothwaane to Tiholwe) and Road 2519 from Tiholwe to Ga - Habedi) and D639 from Moretele to Ga - Habedi)	Construction	5,17,21	Villages	Bojanala Platinum District Municipality	Bulding and Other fixed Structures	Road	1-Sep-17	1-0ct-21	ES	Transport Infrastructure	DPWR	298 000	13 197	28 000	10 000	7 000
PWR 68/15	Upgrading from gravel to surface standard (tar) of Road D1325 from Buffelspoort to Tlapa through Marikana and Road P2/4 to D314 and Road D314 to Road P51/1	Planning & Design	31	Small dorpie,villages	Bojanala Platinum District Municipality	Bulding and Other fixed Structures	Road	1-Sep-20	1-Oct-21	ES	Transport Infrastructure	DPWR	110 000	9 123	-	-	10 000
PWR 44/16	Upgrading of Road Z483 from intersection of Road of Road D40 to Nooitegedacht 8km and Road D433 from Nooitgedacht to Makouspan 7km (Paving blocks, labour intensive)	Planning & Design	25	Villages	Ngaka Modiri Molema District Municipality	Bulding and Other fixed Structures	Road	1-Sep-19	1-Oct-21	ES	Transport Infrastructure	DPWR	105 000	6 221	_	20 000	35 000
PWR 45/16	Upgrading of Road D3545 from Setlopo (Utlwanang) through Mantsa to the intersection of Road P183/1 in Mareetsane (42km)	Planning & Design	24,26	Villages	Ngaka Modiri Molema District Municipality	Bulding and Other fixed Structures	Road	1-Sep-19	1-Oct-21	ES	Transport Infrastructure	DPWR	294 000	11 386	_	20 000	35 000
PWR 75/16	Upgrading of Road Z422 from intersection of Albert Luthuli Road through Lokaleng and Mogosane village to Tlapeng (30km)	Planning & Design		Villages	Ngaka Modiri Molema District Municipality	Bulding and Other fixed Structures	Road	1-Sep-19	1-Oct-21	ES	Transport Infrastructure	DPWR	210 000	937	-	20 000	35 000
PWRT 391/10B(i)	Upgrading of Road D221 from Road P25/1 in Taung through the vilages of Manokwane, Maphoitsile to end of tar at Magogong	Construction	8,11,17	Villages	Dr Ruth Segomotsi Mompati District Municipality	Bulding and Other fixed Structures	Road	1-Sep-16	1-Oct-18	ES	Transport Infrastructure	DPWR	127 000	74 163	44 488	8 085	
PWRT 120/12	Upgrading of Road D327 from Ganyesa to Vragas to Madinonyane (57km)	Practical Completion	15,8 & 9	Villages	Dr Ruth Segomotsi Mompati District Municipality	Bulding and Other fixed Structures	Road	1-Mar-14	1-Jul-21	ES	Transport Infrastructure	DPWR	312 597	272 122	25 000	20 000	35 000
	Upgrading from gravel to surface standard of Road D1309 from Mokgwalaleng to North West - Limpopo border (PPC Dwaalboom)	Project Initiation	5,29	Village	Bojanala Platinum District Municipality	Bulding and Other fixed Structures	Road	1-Mar-16	1-Mar-17	ES	Transport Infrastructure	DPWR	55 000	53 991	_	-	-

			1	1	Dr Ruth Segomotsi			1	1	1	1			1			
DIND 70/40	Upgrading from gravel to surface standard (tar) of Road D210	D : 11 m r	10		Mompati District	Bulding and Other fixed Structures				50	Transport						
PWR 78/16	from Modimong to Taung (5km)	Project Initiation	10	Villages	Municipality Dr Ruth Segomotsi		Road	1-Apr-20	1-Jul-21	ES	Infrastructure	DPWR	12 000	-	-	-	5 000
	Upgrading from gravel to surface standard(tar) of Road D212				Mompati District	Bulding and Other fixed Structures					Transport						
PWRT 103/11C	between Moretele and Maganeng Phase 2	Phase 2 initial	2	Villages	Municipality Dr Ruth Segomotsi		Road	1-Mar-14	1-Jul-21	ES	Infrastructure	DPWR	12 347	-	-	-	5 000
	Upgrading from gravel to surface standard(tar) of Road Z242				Mompati District	Bulding and Other fixed Structures					Transport						
PWRT 103/11D	from Moretele to Khaukwe	Phase 2 initial	2	Villages	Municipality		Road	1-Mar-14	1-Jul-21	ES	Infrastructure	DPWR	13 260	-	-	-	5 000
PWRT 103/11A Phase 2	Upgrading from gravel to surface standard(tar) of Road D509 between Leeuwdoringstad and Road D1139	Phase 2 initial	8,6	Small dorpie	Dr Kenneth Kaunda District Municipality	Bulding and Other fixed Structures	Road	1-Mar-14	1-Jul-21	ES	Transport Infrastructure	DPWR	22 000		-	-	5 000
	Upgrading from gravel to surface standard(tar) of Road Z482				Maalaa Madii Malaasa						Transid						
PWR 58/17	from Madibogo through Madibogopan to the intersection at D1727 between Stella and Delareyville, 13km	Planning & Design		Villages	Ngaka Modiri Molema District Municipality	Bulding and Other fixed Structures	Road	1-Mar-20	1-Jul-21	ES	Transport Infrastructure	DPWR	94 500	-	-	9 000	2 000
					Dr Ruth Segomotsi												
PWR 97/17	Upgrading of Road Z374 from Austrey to Goodwood for 42 km	Project Initiation		Villages	Mompati District Municipality	Bulding and Other fixed Structures	Road	1-Mar-20	1-Jul-21	ES	Transport Infrastructure	DPWR	156 000			9 000	2 000
	Upgrading of Road D433 from N18 to Madibana-a-ga-Kubu	1 Tojoot Initiation		Villagoo	manopany		Houd	1-IVIdI-20	I-JUI-Z I	20	initabilation	DIWIX	100 000	-	-	5 000	2 000
PWR 98/17	through Tsunyane (16 km) to Mantja and to Makouspan (7.5	Project Initiation		Villages	Ngaka Modiri Molema District Municipality	Bulding and Other fixed Structures	Road	1-Mar-20	1-Jul-21	ES	Transport Infrastructure	DPWR	152 750			9 000	0.000
F WR 30/17	Upgrading from gravel to surface standard of Road D968	FIUJEULIIIIUduUII		villayes	District Multicipality Dr Ruth Segomotsi		Nudu	I-Mar-20	I-JUI-Z I	Eð	IIIIdStructure	DPWR	102 / 00	-	-	9 000	2 000
5005 (AA)/7	(R377) from Stella to Piet Plessis through Stroebelsrus,				Mompati District	Bulding and Other fixed Structures				50	Transport						
PWR 100/17	Pietersdal, Dirkiesrus and Edwardsdam, 73km	Project Initiation		Villages	Municipality		Road	1-Mar-20	1-Jul-21	ES	Infrastructure	DPWR	474 500	-	-	9 000	2 000
	Upgrading of Road D2279 from Lekubu to Dinokana and				Ngaka Modiri Molema	Bulding and Other fixed Structures					Transport						
PWR 43/16	Road Z477 from Marage to Dinokana, 35km	Project Initiation		Villages	District Municipality	Ŭ	Road	1-Mar-20	1-Jul-21	ES	Infrastructure	DPWR	227 500	-	-	9 000	2 000
PWR 74/16	Upgrading of Road D2154 from Gamokgatla to Uitkyk	Project Initiation		Villages	Ngaka Modiri Molema District Municipality	Bulding and Other fixed Structures	Road	1-Mar-20	1-Jul-21	ES	Transport Infrastructure	DPWR	100 000	-	-	9 000	2 000
	Upgrading of Road from Gopane passing villages																
	Maphephane, Mmutshweu, Ga-seane to Lobatleng; Road	Device the Westing			Ngaka Modiri District	Bulding and Other fixed Structures	Deed	4.14	4.1.104	50	Transport	DPWR	175 500			0.000	0.000
PWR 105/17	D417 (Lobatleng to Motswedi),27km Upgrading of Road D414 (End of tar - Mabule at Road	Project Initiation			Municipality		Road	1-Mar-20	1-Jul-21	ES	Infrastructure Transport	DPWR	1/0 000		-	9 000	2 000
PWR 106/17	Z466)34km	Project Initiation				Bulding and Other fixed Structures	Road	1-Mar-20	1-Jul-21	ES	Infrastructure	DPWR	221 000		-	9 000	2 000
	Upgrading of Road Z434 (Phitshane to Loporung to Semashu					Bulding and Other fixed Structures					Transport						
PWR 107/17	to D414) & rehabilitation of Road Z434 (1.5km), 25km	Project Initiation				Solaring and Schor Inted Statistics	Road	1-Mar-20	1-Jul-21	ES	Infrastructure	DPWR	162 500		-	9 000	2 000
	Upgrading of Road D419 (Shupingstad through villages of Kwa-Ntsweng, Kekgopung to P48/1 (Swartkopfontein gate					Bulding and Other fixed Structures					Transport						
PWR 108/17	border post))31km	Project Initiation				building and outor fixed oblictates	Road	1-Mar-20	1-Jul-21	ES	Infrastructure	DPWR	201 500		-	9 000	2 000
	Rehabilitation of Road P34/1 (R502 (Koster) to N4				Bojanala Platinum District	Bulding and Other fixed Structures					Transport						
PWR 109/17	(DanMarie)) incl culvert design at Koster River	Project Initiation			Municipality		Road	1-Mar-20	1-Jul-21	ES	Infrastructure Transport	DPWR	150 000		-	9 000	2 000
PWR 99/17	Upgrading of Road D534 from Matau to Khayakulu for 21 km	Project Initiation						1-Mar-20	1-Jul-21	ES	Infrastructure	DPWR	136 500	-	-	9 000	2 000
pgrades and ad	dditions												5 766 934	576 729	285 988	288 488	269 213
ishment and rel																	
PWRT 83/13	Rehabilitation, repair and reseal of Road P47/3 from Swartruggens to Road P34/2 (Lichtenburg -Koster Road)	Planning & Design	3	Small dorpies	Dr Kenneth Kaunda District Municipality	Bulding and Other fixed Structures	Road	1 Mar 20	4 6-104	PRMG		סשמת	422.000	0.074		25 000	50.000
1.00/12	Swarnuyyens to Rodu F 34/2 (Lichtenbury -ROSter Rodu)	r idillilling a Design	3	oniali uurpies	District multicipality		Nudu	1-Mar-20	1-Jul-21	FRING		DPWR	133 280	8 671	-	20 000	50 000
	Rehabilitation of Road P175/1 from Potchefstroom to				Dr Kenneth Kaunda	Bulding and Other fixed Structures											
PWRT 85/13	Vanderbijlpark Road (Gauteng border) 35km	Construction	2	Village	District Municipality		Road	1-Nov-17	25-Apr-21	PRMG		DPWR	144 550	10 429	58 546	25 000	6 500
	Debels Weiter and second of David D4044 from 1991				De Konseth Kousede	Buildian and Other fired Christian											
PWRT 86/13	Rehabilitation and reseal of Road P13/4 from Wolmaranstad to Wesselsbron(Free state border)	Construction	11,10,9,4	Small dorpies	Dr Kenneth Kaunda District Municipality	Bulding and Other fixed Structures	Road	1-Sep-18	10-Dec-21	PRMG		DPWR	169 872	10 503	50 000	60 665	15 000
			,,.,.,.	1.				1 000 10	10 000 21			Pi mit	100 012	10 000	00.000	00 000	10 000

		1	r	1	Dr Ruth Segomotsi				1	r		1					
PWRT 88/13	Rehabilitation of Road D201 from Pampierstad to Kgomotso	Construction	20 & 21	Villages	Mompati District Municipality	Bulding and Other fixed Structures	Road	1-Jul-17	20-Jul-20	PRMG		DPWR	115 000	29 536	50 000	3 000	
	Rehabilitation, repair and reseal of Road P152/1 from N18 at Setlagole to P34/4 in Delareyville 58km	Construction	14,12,8,6-9,7,4	Village,Small dorpie	Ngaka Modiri Molema District Municipality	Bulding and Other fixed Structures	Road	1-Sep-18	10-Dec-22	PRMG		DPWR	337 606	8 594	65 000	20 000	8 000
	Rehabilitation of Road P34/5(R506) from Schweizer-Reneke to Christiana (89km)	Construction	6,5-8,7,5,3	Small dorpies	Dr Kenneth Kaunda District Municipality	Bulding and Other fixed Structures	Road	1-Sep-10	10-Dec-22	PRMG		DPWR	383 701	7 939	50 000	25 000	8 000
	Rehabilitation of Road D933 from Lichtenburg to Gelukspan and a portion of Road D2095 to Road P183/1 passing through Dudefield and Sephaku mines - approximately 40km	Construction	21,10.6.3	Village,Small dorpie	Ngaka Modiri Molema District Municipality	Bulding and Other fixed Structures	Road	1-Sep-18	10-Dec-19	PRMG		DPWR	228 730	10 146	55 000	20 000	7 000
	Rehabilitation of Road P34/2 (R52) from Koster to Lichtenburg (25km)	Planning & Design	13 - 3	Small dorpies	Ngaka Modiri Molema District Municipality	Bulding and Other fixed Structures	Road	1-Sep-18	10-Dec-19	PRMG		DPWR	197 060	5 930		20 000	60 000
	Rehabilitationof Road P44/1 and Upgrading of a bridge infrastructure between Bophelong and N18 (Vryburg) of approximately 5km	Planning & Design	15,14	Town	Ngaka Modiri Molema District Municipality	Bulding and Other fixed Structures	Road	1-Mar-20	1-Jul-21	PRMG		DPWR	47 200	1 427	-	-	30 000
	Rehabilitation of Road D804 of 25km and upgrading and rehabilitaton of Road D410 from R49 to Ramatlabama Border	Planning & Design	28	Town	Ngaka Modiri Molema District Municipality	Bulding and Other fixed Structures	Road	1-May-19	1-Jul-21	PRMG		DPWR	103 250	5 892	-	25 000	60 000
PWRT 101/13	Rehabilitation of Road P34/4 (R506) from Delareyville to Schweizer-Reneke	Planning & Design	9-7,2,1	Town	NMM - DR RSM	Bulding and Other fixed Structures	Road	1-May-19	1-Jul-21	PRMG		DPWR	291 413	10 835	-	25 000	60 000
PWRT 113/13	Rehabilitation of Road P117/1 from Ottosdal (P13/2) to Hartbeesfontein	Construction	1	Small dorpies	Ngaka Modiri Molema District Municipality	Bulding and Other fixed Structures	Road	1-Apr-18	1-Jul-20	PRMG		DPWR	214 660	5 086	50 000	50 000	10 000
PWRT 114/13		Planning & Design	2,1	Small dorpie	Bojanala Platinum District Municipality	Bulding and Other fixed Structures	Road	1-Sep-19	10-Dec-21	PRMG		DPWR	99 485	3 822	-	25 000	50 000
PWRT 115/13B	·· · · · ·	Construction	23,28	Town,village	Bojanala Platinum District Municipality	Bulding and Other fixed Structures	Road	1-Mar-19	1-Jul-21	PRMG		DPWR	109 000	3 558	45 000	50 000	10 000
	Rehabilitation,repair and reseal of Road sections of Road P47/2 to N4 standard from Swartruggens to Koster to Magaliesburg	Planning & Design	6,5,3,2,1	Small dorpies	Bojanala Platinum District Municipality	Bulding and Other fixed Structures	Road	1-Sep-19	10-Dec-21	PRMG		DPWR	595 205	30 556	-	25 000	60 000
	Rehabilitation of sections of Road P28/4 (Rooigrond) from Mafikeng to Lichtenburg Phase2	Construction	27 - 12	Town	Ngaka Modiri Molema District Municipality	Bulding and Other fixed Structures	Road	1-Dec-16	1-Jul-21	PRMG		DPWR	539 200	89 132	100 000	103 506	100 000
	Rehabilitation of Road D408 from Itsoseng to Goedgevonden through Springbokpan 48km	Practical Completion	19,12,10,9 - 27,25,24	Village,Small dorpie	Ngaka Modiri Molema District Municipality	Bulding and Other fixed Structures	Road	1-Mar-15	1-Jul-17	PRMG		DPWR	81 000	76 099	4 000	-	
PWR 104/17	Rehabilitation Road P31/1 (Gauteng border to P123/1)	Planning & Design			Bojanala Platinum District Municipality	Bulding and Other fixed Structures	Road	1-Sep-18	10-Dec-21	PRMG		DPWR	80 000		12 000	45 000	20 000
PWR 110/17	Investigate sinkhole & required intervention on Road P137/1 (Hartbeesfontein near Orkney)	Planning & Design			Dr Kenneth Kaunda District Municipality	Bulding and Other fixed Structures	Road	1-Mar-18	1-Jul-20	PRMG		DPWR	70 000		15 000		
bishment and re	shabilitation												3 940 211	318 155	554 546	552 171	554 500
intenance and re	epairs																
	Rehabilitation, Repair and Reseal of Road P3/4 from P56/1 (R503) to P32/1 (R30) and P3/5 from P32/1 (R30) in Klerksdorp to end of section (Limit) Phase 2	Construction	19.9.8.5	Town	Dr Kenneth Kaunda District Municipality	Bulding and Other fixed Structures	Road	1-Apr-17	1-Feb-17	PRMG		DPWR	59 130	49 130	10 000		
	Pothole patching of Road D414 from Dinokana (N4) to Gopane Phase 3	Construction	9,5	Village	Ngaka Modiri Molema District Municipality	Bulding and Other fixed Structures	Road	1-Apr-17 1-Apr-16	1-Feb-17	PRMG		DPWR	22 571	49 130	2 000	-	-

	Rehabilitation, Repair and reseal D1382 and P63/1 from K8 In Brits through Letthabile and villages of Lerulaneng, Kgabalaisane and Kameelfontein up to Hebron (Gauleng border)	Practical completion	2,1		Bojanala Platinum District Municipality	Bulding and Other fixed Structures	Road	1-Apr-20	1-Feb-21	PRMG	DPWR	60 000	9 803	_	-	40 000
New	Road routine maintenance	Project initiation	All Districts	N/A	All Districts	Bulding and Other fixed Structures	Road	ongoing	ongoing	PRMG	DPWR	350 000	-	105 428	100 000	106 636
New	Management of brickmaking Plant operation in the Province	Project initiation	All Districts	N/A	All Districts	Bulding and Other fixed Structures	Road	ongoing	ongoing	ES	DPWR	35 000	-	-	10 000	10 000
New	Special maintenance / Term contracts	Project initiation	All Districts	N/A	All Districts	Bulding and Other fixed Structures	Road	ongoing	ongoing	PRMG	DPWR	240 000	-	80 000	80 000	80 000
New	Re-gravelling in all districts	Project Initiation	31		Bojanala Platinum District Municipality	Bulding and Other fixed Structures	Road	ongoing	ongoing	PRMG	DPWR	170 000	-	60 000	44 597	60 000
Total Maintenan	ice and repairs											936 701	77 066	257 428	234 597	296 636
5. Non infrastru	cture															
New	Appointment of relevant technical experts for roads infrastructure	Project initiation	N/A	N/A	All Districts	Compensation of employees	Road	1-Apr-20	1-Feb-21	PRMG		30 000		-	-	10 000
New	Road Safety Appraisals and Improvements (5% of PRMG)	Project Initiation	N/A					1-Apr-18	1-Feb-21	PRMG		150 000		48 030	45 212	47 691
New	Road Asset Management System (RAMS)	Project Initiation	N/A	N/A	All Districts	Bulding and Other fixed Structures	Road	1-Apr-18	1-Feb-21	PRMG		40 000	6 645	10 000	10 000	10 000
PWR 80/16	Capex manager programme	Planning & Design	N/A	N/A	All Districts	Bulding and Other fixed Structures	Road	1-Apr-19	1-Feb-21	ES		210 000	177 826	_	10 000	15 000
Total Non infras												430 000	184 471	58 030	65 212	82 691

Total Roads Sector Infrastructure

11 394 788 1 184 921 1 246 592 1 212 718 1 258 040

ANNEXURE D

Definitions

Term	Definition
Local Authority	A District, Local or Metropolitan Municipality. In certain rural areas Traditional Authorities may be able to advise on some Local Authority functions
Roads Authority	A generic term for National, Provincial or Municipal roads Departments empowered as such by Law. Roads Agencies may be included in the definition.
Performance Agreement	An agreement between two parties to govern the performance of one or both in terms of the agreement
Road Asset Management System	A cohesive and integrated collection of procedures, processes, documents, norms, standards, computer systems and institutional support designed and implemented with the purpose to improve the management of the Road Network Infrastructure.
Pavement Management System	As per required Legislation, there are various sub- systems in the RAMS as set of tools or methods that
Gravel Management System	assist decision makers in tinding optimal strategies for providing, evaluating, and maintaining road infrastructure including Construction Plant in a
Traffic Information System	serviceable condition over time.
Geographic Information System	
Bridge Management System	
Road Sign Management System	
Construction Plant Management System	
Vehicle kilometer	The sum of the distances collectively travelled by all the vehicles on a particular road, or roads as the case may be.
Rural Transport Infrastructure	Transport infrastructure (mostly roads) in rural areas, typically characterised by general low levels of service, poverty and remoteness.
Road Classification	Roads are classified in terms of different parameters for different purposes as per RIFSA. For example, the functional classification refers to the service the road renders, or the function it performs, in the Provincial context. Others include Legal classification, Traffic related classification and tourist related classification (the route numbers that we see on many roads). All these classifications are contained in the RAMS for every section of road.

Term	Definition
Road Type	
Paved / Surfaced	Roads provided with a water resistant surface seal designed to withstand traffic wear. They include bituminous surface dressings, asphalt pavements and also concrete roads. The old term "tarred roads" referred to the specific material, "tar", which is no longer used but has been replaced by bitumen as the binder of the aggregate material.
Unpaved / Gravel	Engineered and provided with drainage and a riding surface of gravel materials.
Unpaved - Earth	Roads formed or shaped using compacted local material, or not even constructed at all, like tracks. Very few such roads are part of the Provincial network. The current inventory of this category is not well established.
Road Condition	
Very good, good, fair, *poor or very poor	Very Good=85-100%; Good= 70-84%; Fair=50-69%; Poor= 30-49% and Very Poor= 0-29%.
Bridge Condition	
Beyond Repair, Critical, Very Poor, Poor, Marginal, Fair, Satisfactory, Good, Very Good and Excellent	The overall condition rating of a bridge is calculated in five condition ratings for the five bridge components (approach, waterway, substructure, superstructure and roadway).
Road Maintenance and Development	elopment
Routine Maintenance	All maintenance works required continuously or at intervals on every road whatever its engineering characteristics or traffic volume, and comprises of activities such as grass cutting, drain cleaning, culvert and bridge cleaning and - maintenance, road furniture and bridge guide rails maintenance, paved road patching, edge repair, crack sealing, and line remarking, and also unpaved road grading, shaping, and pothole repairs. The work is normally performed by routine maintenance teams. Contractors are used for some activities, like grass cutting.

Term	Definition
Spot Maintenance	Although not a formal category of the maintenance program, it demonstrates a principle. It includes localised maintenance works carried out on short sections (typically 1 km or less) of roads in order to ensure a reasonable level of trafficability, and comprises of activities such as road surface repairs, embankment repairs, culvert and drainage repairs, localised road reshaping and re-gravelling. Spot maintenance is usually done due to the excessively poor condition of a road over a short section that threatens the flow of traffic. Spot Maintenance can be used on both paved and unpaved roads, and includes some works previously defined as emergency
Periodic Maintenance / Preventative Maintenance	ance works carried out at inter These activities aim to extend to or at least prevent or retard th ypical activities on paved road ays of less than 50 mm, fog sp ming. Periodic maintenance is red project basis.
Emergency Maintenance	This is also not an established programme in the Department, but is included for reference. It consists of maintenance activities required to open or repair roads, bridges and other parts of the road infrastructure after a natural or other unforeseen disaster like fire, major accidents that cause damage to the road and natural events like floods.
Backlog maintenance	Backlog maintenance includes all maintenance works needed as a result of insufficient maintenance works previously as a result of a lack of funds. Therefore all maintenance on roads in poor condition can be included under this definition, because they should never have deteriorated into a poor condition if sufficient maintenance funds were available. Many, or even most, rehabilitation projects may fall into this category as well. Due to the potential large scale of activities under this definition, as well as the duplication with other activities, no activities should be recorded as such but the other categories of maintenance should be used. The expenditure on backlog maintenance can be calculated by adding the expenditure on various activities on all roads in poor condition. Note that this result should be reported separately, and not included in the total expenditure as it would result in duplication.

Term	Definition
Re-gravelling	Typical activities on unpaved roads include re-gravelling, rip and re-compact and cross-section reforming. Periodic maintenance is usually done on a defined project basis.
Rehabilitation	Includes activities that aim to restore the original condition of the road through relatively extensive works like pavement layer reconstruction, mill and replace, reshaping of the cross-section, reconstruction of the shoulders, drainage works and thick overlays.
Upgrading	Upgrading of Gravel Road to a Surfaced standard, it includes widening, geometric changes and improvements, pavement works and related ancillary works on paved roads.
Development	Construction of new Gravel or Surfaced Roads on virgin land.



Technical Indicator Descriptions



~	
O	
\simeq	
-	
œ	
ഗ	
7	
~	
=	
5	
_	
SOGRAMME1:	
SOGRAMME1:	

Indicator 1.1.1	Timely submission of the Human Resource Plan Implementation Report
Short definition	The Public Service Regulations, 2016 directs that the MTEF
	Human Resource Plan has to be submitted. The Minister of
	and Administration (MPSA) directed that Provi
	Departments should submit their Human Resource Plan
	Implementation Reports to the respective Premier's Offices.
Purpose/importance	To report to the MPSA on the plans of the Department to develop,
Source/collection of	 MPSA directive
data	
Portfolio of evidence	 The signed HR Plan
	 The covering letter signed by the Head of Department
	 Submission register Acknowledgement of receipt in writing by the Office of the
	Premier
Target set 2018/19	1 submitted by 31 May 2018
Method of calculation	Single count
Data limitation	Delays in submission of inputs by Programmes.
Type of indicator	Output
Calculation type	Non-cumulative
Reporting cycle	Annually
New indicator	No
Desired performance	As per target
Indicator	Programme Manager: Corporate Services
Responsibility	
Indicator 1.1.2	Timely submission of the Human Resource Development
	Implementation Plan
Short definition	The Public Service Act, 1994, the Public Service Regulations
	2016 and the Public Service Human Resource Development
	Strategic Framework directive on utilization of training budgets in
	the Public Service and the determination on internship
	programmes in the public service direct that the Department has to submit a Human Resource Development Implementation Plan
	to the DPSA annually. The Plan outlines the training objectives
	and the number of officials to be trained as per the objectives of
	the Department. The Plan, after approval by the Head of
	Department has to be submitted to the DPSA by the 31 st of May
Durnoso/imnoutanco	attituality. To encirre officiale are developed continually based on identified
	no ensure oniticals are developed continuarity based on identified needs that are aligned with the objectives of the Department.
Source/collection of	✓ Skills Development Plan

Source/collection of data

The approved HRD Implementation Plan	Portfolio of evidence	
		 Acknowledgement of receipt in writing by the DPSA.
	Target set 2018/19	1 submitted by 31 May 2018
	Method of calculation	Single count
	Data limitation	Delay in submission of annual Personal Development Plans of employees as submitted through managers
	Type of indicator	Output
	Calculation type	Non-cumulative
	Reporting cycle	Annually
	New indicator	N
	Desired performance	As per target
oonsibility ator 1.1.3 t definition ce/collection of ce/collection of folio of evidence folio of evidence folio of evidence folio of evidence et set 2018/19 od of calculation limitation limitation col indicator indicator et formance sator red performance	Indicator	Programme Manager: Corporate Services
t definition t definition ose/importance ce/collection of ce/collection of initation limitation limitation cod of calculation limitation limitation cod of calculation limitation cod of calculation limitation collection cycle indicator red performance cator	Responsibility	
t definition t definition ose/importance ce/collection of ce/collection of initation limitation limitation cod of calculation limitation cod of calculation cod of calculation limitation cod of calculation limitation cod of calculation limitation cod of calculation cod of calculation limitation cod of calculation limitation cod of calculation cod of calculation limitation cod of calculation cod of calculation cod of calculation cod of calculation cod of calculation cod of cod of calculation cod of calculation cod of cod of calculation cod of cod of calculation cod of cod of calculation cod of cod		
t definition cose/importance ose/importance ce/collection of folio of evidence folio of calculation folio fo	Indicator 1.1.3	Timely submission of the Departmental Procurement Plan
ose/importance ce/collection of ce/collection of folio of evidence folio of evidence folio of evidence initation limitation limitation limitation cof indicator vof indicator red performance ator cator indicator red performance	Short definition	Section 38(1) (a) (iii) of the PFMA, Treasury Regulations 16(a),
ose/importance ce/collection of folio of evidence folio of evidence et set 2018/19 od of calculation limitation limitation red performance ator consibility		1 May 2011 and the Natio
ose/importance ce/collection of ce/collection of folio of evidence folio of evidence folio of evidence initation limitation limitation limitation col of calculation limitation limitation col of calculation limitation col of calculation limitation col of calculation limitation col of calculation limitation col of col		on the Implementation
ose/importance ce/collection of folio of evidence folio of evidence et set 2018/19 od of calculation limitation limitation limitation cof indicator ving cycle indicator red performance ator consibility		Management require Departments to submit Departmental
ose/importance ce/collection of folio of evidence folio of evidence et set 2018/19 od of calculation limitation limitation limitation cof indicator red performance ator consibility		Procurements Plans annually to Provincial Treasury. The Plan,
ose/importance ce/collection of ce/collection of folio of evidence folio of evidence et set 2018/19 od of calculation limitation limitation limitation col indicator viation type orting cycle indicator red performance ator consibility		as approved by the head or Department has to be submitted by 31 March annually.
ce/collection of folio of evidence et set 2018/19 od of calculation limitation limitation dirator of indicator red performance ator consibility	Purpose/importance	The Procurement Plan is a detailed planning document that
ce/collection of folio of evidence folio of evidence et set 2018/19 od of calculation limitation limitation rindicator of indicator indicator red performance ator cator		and services should be procured.
ce/collection of folio of evidence et set 2018/19 od of calculation limitation s of indicator ulation type orting cycle indicator red performance ator		purpose of the Plan is to encourage proper procurement planning
ce/collection of folio of evidence folio of evidence et set 2018/19 od of calculation limitation limitation col indicator ulation type orting cycle indicator red performance ator cator		and compliance with legislative requirements which are meant to
ce/collection of tra ce/collection of v folio of evidence v et set 2018/19 1s od of calculation Sir limitation v v v v v or indicator 00 ulation type No orting cycle An indicator Ch		enhance efficiency value for money accountability and
ce/collection of folio of evidence folio of evidence et set 2018/19 1s limitation 5ir of of calculation 5ir ulation of indicator OL orting cycle An orting cycle An orting cycle An onsibility As cator Ch		
folio of evidence		 The signed Producement Plan
ence < < < < < < < < < < < < < < < < < < <		
r Bation Sir An No Chastron Sir An Sir Chastron Sir Chast	Portfolio of evidence	
19 19 19 10 10 10 10 10 10 10 10 10 10 10 10 10		 The signed Department Procurement Plan
19 19 18 19 18 18 18 18 18 18 18 18 18 18 18 18 18		
ance T		
ance	larget set 2018/19	1submitted by 31 March 2019
auce	Method of calculation	Single count
	Data limitation	 Late submission of Procurement Plan inputs by end-users
		 Inconsistent and unreliable inputs by end-users
auce	Type of indicator	Output
g cycle cator performance ibility	Calculation type	Non-cumulative
cator performance ibility	Reporting cycle	Annually
performance .ibility	New indicator	No
ibility	Desired performance	As per target
	Indicator Responsibility	Chief Financial Officer

Indicator 1 1 4	Timely submission of the Denartmental MTFF buildnet
Short definition	Section 27(2) of the PFMA requires each Department to submit a Departmental MTEF budget, as approved by the Head of Department annually to the Provincial Treasury for purpose of Treasury tabling a provincial budget before the Provincial Legislature within 14 days of the tabling of the national budget.
Purpose/importance	The MTEF budget is a detailed document outlining the estimates of revenue and expenditure with the purpose of outlining how the Department will spend the allocated budget towards the objectives and mandate of the Department.
Source/collection of data	Approved MTEF budget
Portfolio of evidence	 The covering letter signed by the Head of Department Submission register Acknowledgement of receipt in writing by Provincial Treasury
Target set 2018/19	1 submitted by 31 March 2019 or an alternative date com- municated by Provincial Treasury.
Method of calculation	Single count
Data limitation	Non-submission of MTEF budget inputs by Programmes
Type of indicator	Output
Calculation type	n/a
Reporting cycle	Annually
New indicator	No
Desired performance	As per target
Indicator Responsibility	Chief Financial Officer
Indicator 1.1.5	Timely submission of the Annual Financial Statements
Short definition	Sections 40(1), (2) and (3) of the PFMA require the Department to submit annual financial statements for the Department to the Provincial Treasury and the Auditor General. This must be submitted within 2 months after the financial year-end in March.
Purpose/importance	The report presents an accurate account and statements on the financial affairs of the Department. It is submitted for audit purposes by the Head of Department in compliance with section 40 (1), (2) and (3) of the PFMA and in accordance with the Audit Act.

Portfolio of evidence heritionC The covering letter signed by the HoD C AFS statements approved by the HOD C Submission register Acknowledgement of receipt in writing by Provincial Treas Acknowledgement of receipt and rec	Source/collection of data	 Financial statements - data is collected from estimates of provincial revenue and expenditure, the Vulindlela financial reporting system and basic accounting system used in the Department
ation ation	Portfolio of evidence	 The covering letter signed by the Head of Department AFS statements approved by the HOD Submission register Acknowledgement of receipt in writing by Provincial Treasury
ation	Target set 2017/18	1submitted by 31 May 2018
ance	Method of calculation	Single count
auce	Data limitation	Non-submission of AFS supporting documents
ance	Type of indicator	Output
ance	Calculation type	Non-cumulative
cator berformance ibility	Reporting cycle	Annually
berformance ibility	New indicator	No
ibility	Desired performance	As per target
	Indicator Responsibility	Chief Financial Officer

	PROGRAMME Z: PUBLIC WORRS INFRASTRUCTURE
Indicator 2.1.1	C-AMP submitted to the Provincial Treasury in accordance with GIAMA
Short definition	Section 6(1)(a)(i) of GIAMA requires the Department as the custodian of immovable assets to submit a Custodian Asset Management Plan by the 31 st of March every year.
	The plan is compiled in terms of the prescribed format and templates (as prescribed by NDPW). The final plan is approved by the Head of Department prior to submission to Provincial Treasury.
Purpose/importance	To ensure uniform management of immovable assets and coordination between the Department of Public Works and Roads as the custodian and user/client Departments.
	The C-AMP is submitted to Provincial Treasury for funding allocation appropriate to the custodian's priorities.
Source/collection of data	 V U-AMPS Immovable Asset Register Condition Assessments
Portfolio of evidence	 Cover letter to submission, as signed by the Head of Department Cover letter to submission, as signed by the Head of Department Approved C-AMP as signed by the Head of Department Submission register Letter of acknowledgement from Provincial Treasury
Toward and 2010140	 Prescribed templates/format 1 cubmitted by 31 March 2010
Method of calculation	r submitted by 31 Internation 2018 Single count
Data limitation	User Departments not submitting U-AMPs, lack of data integrity
Type of indicator	Output Non-criminative
Reporting cycle	Annually
New Indicator	No As ner tarriet
Indicator Responsibility	Programme Manager: Immovable Asset Management and Facility Operations
Indicator 2.2.1	Number of infrastructure projects in design stage – DPWR projects
Short definition	Identifies the number of detailed infrastructure projects in design stage intended to facilitate the delivery of building infrastructure to clients.
Purpose/importance	Identifies the number of detailed infrastructure designs in progress for tender purposes intended to facilitate the delivery of building infrastructure to DPW&R. The process ensures that capital infrastructure projects identified in the Infrastructure Project Implementation Plan (IPIP) are designed to be fit-for-purpose and fit-for-occupation according to the Project Execution Plan (PEP), to be put out on tender to attract qualifying contracts to deliver building infrastructure. This process culminates in the award of the tender. * Please note : This indicator is a process and not a milestone. The project can be in design in more than one quarter (i.e. quarter 1, 2, 3 and 4). One can thus not add the quarters to calculate the annual target will thus never be the total of the quarterly targets.

et set 2018/19 od of calculation limitation ulation type orting cycle indicator ator sator 2.2.2 ator 2.2.2 ator 2.2.2 celorinity onsibility t definition t definition celorine ose/importance celorine of celorine of Evidence	Source/collection of	\checkmark Minutes of the Consultants' briefing meeting by the DPWR official,
et set 2018/19 od of calculation limitation of indicator indicator stor consibility t definition t definition t definition consibility ose/importance ose/importance	data	4
et set 2018/19 ocd of calculation Imitation of indicator indicator red performance ator 2.2.2 ator 2.2.2 t definition t definition consibility onsibility onsibility onsibility cel collection of ce/collection of folio of Evidence		ure arage reviews or arage o, +, o or o by me
et set 2018/19 od of calculation limitation of indicator red performance ator ator 2.2.2 ator 2.2.2 t definition t definition cercollection of ce/collection of folio of Evidence		
et set 2018/19 od of calculation limitation iod of calculation i of indicator indicator ator ator cel performance ator celcollection of celcollection of folio of Evidence		
Imitation Imitation of indicator of indicator indicator red performance ator consibility indicator celor ose/importance ce/collection of collic of Evidence	Target set 2018/19	
limitation of indicator ulation type orting cycle indicator red performance ator onsibility t definition t definition ce/collection of ce/collection of folio of Evidence	Method of calculation	Simple count of the projects during design stage.
of indicator ulation type orting cycle indicator red performance ator ator 2.2.2 ator 2.2.2 t definition t definition ce/collection of ce/collection of folio of Evidence	Data limitation	Changes in tender specifications & scope, changes in construction and design. Withdrawal of projects by the Client.
ulation type orting cycle indicator red performance ator 2.2.2 ator 2.2.2 t definition t definition ce/collection of ce/collection of folio of Evidence	Type of indicator	Output
orting cycle indicator red performance ator ator 2.2.2 ator 2.2.2 t definition t definition celorlection of ce/collection of folio of Evidence	Calculation type	Cumulative
indicator red performance ator ator 2.2.2 ator 2.2.2 t definition t definition ce/collection of ce/collection of folio of Evidence	Reporting cycle	Quarterly
red performance ator ator 2.2.2 ator 2.2.2 t definition t definition ce/collection of ce/collection of folio of Evidence	New indicator	Yes
ator ator 2.2.2 t definition t definition ce/collection of ce/collection of folio of Evidence	Desired performance	As per target.
t definition cose/importance ce/collection of folio of Evidence	Indicator Responsibility	Programme Manager: Public Works Infrastructure
t definition t definition ce/collection of ce/collection of folio of Evidence		
t definition ce/collection of ce/collection of folio of Evidence	Indicator 2.2.2	of infrastructure designs ready for tender
t definition ose/importance ce/collection of folio of Evidence		
It refers to the number of completed architect/engineer and bills of quantities surveyor which constitutes the Production for stage 6A of project implementation as infrastructure Procurement and Delivery National Treasury Designs are ready for tender when the Proc signed off as ready for tender by the P Works Infrastructure. NB: Project designs may be completed in a being planned for outer MTEF years; henc are assumed to be implemented in the sam ose/importance To ensure that capital infrastructure infrastructure Project Implementation Plar attract qualifying contracts to deliver infrastructure infrastructure Plans or B5 List	Short definition	
ose/importance ce/collection of folio of Evidence		designs submitte Informati outlined
ose/importance ce/collection of folio of Evidence		
ose/importance ce/collection of folio of Evidence		Designs are ready for tender when the Production Information has been signed off as ready for tender by the Programme Manager: Public Works Infrastructure.
ose/importance ce/collection of folio of Evidence		NB: Project designs may be completed in anticipation of implementation
ose/importance ce/collection of iolio of Evidence		being planned for outer MTEF years; hence not all designs completed are assumed to be implemented in the same or following MTEF year.
ce/collection of Infrastructure Project Implementation Plan ce/collection of Infrastructure Project Implementation Plan Bill of Quantifies Infrastructure plans or B5 List Stage 6A Production Information document as Drorramme Manager: Dublic Works Infrastructure Drorramme Manager: Dublic Works Infrastructure	Purpose/importance	To ensure that capital infrastructure projects identified in the Infrastructure Project Implementation Plans are ready for tender to
Contection of Cuantifies Contection of Quantifies Contection of Evidence Contection Information document as Discremme Manager: Public Works Infrastructure	Source/collection of	auract quarring contracts to deriver finit astructure.
 Stage 6A Production Information document as Programme Manager: Dublic Works Infrastructure 	source/collection of data	
	Portfolio of Evidence	Stage 6A Production Information document Programme Manager: Public Works Infrastruct

Target set 2018/19 projects Type of indicator Single count Type of indicator Non- Type of indicator Non- Type of indicator Non- Type of indicator Non- Reporting cycle Output Reporting cycle Non-cumulative Reporting cycle Non-cumulative Reporting cycle Non-cumulative Pyseo indicator Non-cumulative Responsibility Non-cumulative Programme de to calculate the delivery of building infrastructure designs progress for there of the program progress in the ender of calculate the delivery of building infrastructure of calculate the delivery of calculat	Indicator 2.2.2	Number of infrastructure designs ready for tender – DPW&R
atom atom initial initial initial Non-cumulative intended to infrastructure projects in design in projects Indesign in projects intended to facialitiate the delivery of building infrastructure designs in projects Intended to facialitiate the delivery of the intestructure intedesit intend	Towat ant 2010/10	projects
and ange count. Pon-cumulative Output None None Non Cutput Non As per target Number of infrastructure projects in design stage – Client Programme Manager: Public Works Infrastructure Number of infrastructure projects in design stage – Client Programme fraget Intended to facilitate the delivery of building infrastructure to client Infrastructure in the number of detailed infrastructure designs in programme timplementation Plan (IPIP) are designed to be fit-for-purposes and infrastructure to client Infrastructure in the projects identified in the infrastructure to client Infrastructure in the projects identified in the infrastructure to client Infrastructure in the projects identified in the infrastructure to client Infrastructure in the projects in design in more the infrastructure to client Infrastructure in the projects in design in more the infrastructure to client Infrastructure in the projects in design in projects in the infrastructure to client Infrastructure in the projects in design in the projects in design in the infrastructure infrastructure in the	Mothod of coloulation	0 Sinclo count
Number Loughut Number Cumulative Non-cumulative Output Non-cumulative Output Non-cumulative Output Room Cumpt Number of infrastructure projects in design stage - Client projects Dentification Identifies the number of detailed infrastructure projects in design infrastructure projects identified in the Infrastructure designs in prog tender purposes intended to facilitate the delivery of infrastructure projects identified in the Infrastructure infrastructure project tame in the award of the tender. In the proses culminates in the award of the tender. In the project can be in design in more than one quarter (i.e. quarter i, and 4). One can thus not add the quarter i/ targets. In the project can be in design in more than one quarter is an object of the consultants. In the project can be in design in more than one quarter i.e. quarter i.e. or and 4). One can thus not add the quarter i/ tender. In the second of the quarter i/ targets. In the second of the quarter i/ targets. In the second of the quarter i/ targets. In the second of the quarter i/ targets. <	Nethod of calculation	Single count
Non-cumulative Ance As per target Association Mon-cumulative Intended to facilitate the delivery of building infrastructure projects in design in progenes intended to facilitate the delivery of infrastructure projects identified in the infrastructure in proses of infrastructure projects identified in the infrastructure in the infrastructure in the annullation on tender to attract qualifying contracts to deliver building infrast This process culminates in the award of the tender. Mon-cumulation intender to attract qualifying contracts to deliver building infrast Initiastructure in design in more than one quarter (i.e. quarter 1, and 4). One can thus not addite quarter is a atom at an intrastructure in the award of the tender. Mon-contracts of the consintants in tender to a farge 3, 4, 5 or 6 by the offici	Type of indicator	Dutrout
Quarterly No As per target As per target As per target Programme Manager: Public Works Infrastructure As per target As per target As per target Programme Manager: Public Works Infrastructure As per target Identifies the number of detailed infrastructure projects in designs in programe target Infrastructure to client Infrastructure projects Indentifies the number of detailed in the Infrastructure to client Infrastructure projects indentifies the number of detailed in the Infrastructure Infrastructure project can be pop W&R. The process ensures that Infrastructure project target indentified in the Infrastructure Infrastructure project can be in design in more stand of the tender. intrastructure Infrastructure project can be in design in more stand of the tender. intrastructure Infrastructure infrastructure infrastructure Infrastructure infrastructure infrastructure Infrastructure infrastructure infrastructure Infrastructure project can be under of the quarters to calculate the annurul targ This procese cunini	Calculation type	Non-cumulative
No As per target Programme Manager: Public Works Infrastructure Programme Manager: Public Works Infrastructure Programme Manager: Public Works Infrastructure Number of infrastructure projects in designs in programme denifies the number of detailed infrastructure designs in programme managers: intended to facilitate the delivery of infrastructure projects in designed to be fit-for-purpose an infrastructure projects indexing infrastructure Infrastructure Programme Manager: The noncess ensures that infrastructure projects in designed to be fit-for-purpose an occupation according to the Project Execution Plan (PPP) to be on tender to attract qualifying contracts to deliver building infrastructure implementation Plan (PPP) and PDMR PDMR PDMR PDMR PDMR PDMR PDMR PDMR	Reporting cycle	Quarterly
As per target Programme Manager: Public Works Infrastructure Programme Manager: Public Works Infrastructure Programme Manager: Public Works Infrastructure Identifies the number of detailed infrastructure designs in programe Intended to facilitate the delivery of building infrastructure Intender purposes intended to facilitate the delivery of unifastructure designs in programe Intender purposes intended to facilitate the delivery of infrastructure projects identified in the infrastructure Intender purposes intended to facilitate the delivery of infrastructure Intender purposes intended to facilitate the delivery of infrastructure projects identified in the infrastructure Intender purposes intended to facilitate the delivery of infrastructure Interastructure projects identified in the infrastructure Interastructure projects identified in the infrastructure Interastructure projects and the quarter (i.e. quarter 1, and 4). One can thus not add the quarter to calculate the annual targ Insist This process culminates in the award of the tender. Insist This process culminates of the consultants of the annual targ Insist This process culminates of the consultants or threagets. Insist This process culminates of the quarter (i.e. quarter 1, and 4). One can thus not add the quarter that annual targ Insingle tof the gradet that is indicator is a process and not a mi	New indicator	No
Programme Manager: Public Works Infrastructure Programme Manager: Public Works Infrastructure Programme Manager: Public Works Infrastructure Projects Identifies the number of detailed infrastructure projects in designed to facilitate the delivery of infrastructure projects identified in the infrastructure inposed and calinate the delivery of infrastructure projects identified in the infrastructure inposed infrastructure projects identified in the infrastructure inposed infrastructure inposed infrastructure projects identified in the infrastructure inposed infrastructure inposed infrastructure projects identified in the infrastructure inposed infrastructure inposed infrastructure projects identified in the infrastructure inposed infrastructure projects identified in the infrastructure inposed infrastructure projects identified in the infrastructure inposed infrastructure inposed infrastructure inposed infrastructure inposed infrastructure inposed interastructure inposed infrastructure inposed interastructure indexing infrastructure inposed interviews of the consultant infrastructure index of the consultant is briefing meeting by the DPWR of or	Desired performance	As per target
Number of infrastructure projects in design stage - Client projects Number of infrastructure projects in design intended to facilitate the delivery of building infrastructure intended to facilitate the delivery of building infrastructure infrastructure projects identified in the Infrastructure infrastructure projects in the award of the tender. * Please_note: * Please_note: * Please_note: * Please infrastructure * Please infrastructure * Please_note: * Please_note: * Please_note: * Please intrastructure * Please intrastructure * Please_note: * Please_note: * Please_note: * Please intrastructure * Please intrastructure * Minutes of the Consultants' briefing meeting by the officials, or or * Minutes of the co-ordination meetings of the consultants, or * Signed officials, or * Minutes of the co-ordination meetings of the consultants, or * Signed officials, or * Minutes of the co-ordination meetings of the consultants, or * Signed officials, or * Minutes of the co-ordination meetings of the consultants, or * Signed officials, or * Signed o	Indicator Becacocibility	Programme Manager: Public Works Infrastructure
Number of infrastructure projects in design stage – Client projects Number of infrastructure projects in design intended to facilitate the delivery of building infrastructure building infrastructure designs in prog tender purposes intended to facilitate the delivery of infrastructure projects identified in the Infrastructure infrastructure projects identified in the Infrastructure infrastructure projects identified in the Infrastructure inplementation Plan (PIP) are designed to be fit-for-purposes an occupation according to the Project Execution Plan (PEP), to be on tender to attract qualifying contracts to deliver building infrast This process culminates in the award of the tender. * Please Dote : This indicator is a process and not a milestone. project can be in design in more than one quarter (i.e. quarter 1, and 4). One can thus none opticat that is in design. The annual targ thus never be the total of the quarterly targets. n of Minutes of the Consultants' briefing meeting by the DPWR thus never be the total of the quarterly targets. n of Minutes of the consultants' briefing meeting by the Consultants, or contraction of the award of the consultants, or contraction of drawings, specifications or budgets by the departments. B 16 Atom Simple count of the projects by the Client. Cumulative Output Cumulative Cumulative As per target. As per target.	Kesponsibility	
projects Interded to facilitate the delivery of building infrastructure to client Interded to facilitate the delivery of building infrastructure to client Interdet purposes intended to facilitate the delivery of infrastructure projects intended to facilitate the delivery of infrastructure projects intended to facilitate the delivery of infrastructure projects intended to the function prose an infrastructure projects intended to the proses ensures that infrastructure projects in the proses and not a milestone. This process culminates in the award of the tender. This process culminates in the award of the tender. Please note: This indicator is a process and not a milestone. project can be in design in more than one quarter (i.e. quarter 1, and 4). One can thus not add the quarter to calculate the annulating thus never be the total of the quarter to and and 4). One can thus not add the quarter to and target - it remains one project that is in design. The annual targ thus never be the total of the quarter to an one quarter (i.e. quarter 1, or	Indicator 2.2.3	Number of infrastructure projects in design stage – Client Depts'
Identifies the number of detailed infrastructure projects in designation Intended to facilitate the delivery of building infrastructure to client Intender purposes intended to facilitate the delivery of infrastructure projects identified in the Infrastructure manuplementation Plan (IPIP) are designed to be fit-for-purpose an occupation according to the Project Execution Plan (PEP), to be on tender to attract qualifying contracts to deliver building infrastructure Infrastructure projects identified in the Infrastructure momentation Plan (IPIP) are designed to be fit-for-purpose an occupation according to the Project Execution Plan (PEP), to be on tender to attract qualifying contracts to deliver building infrast This process culminates in the award of the tender. * Please <u>note</u> : This indicator is a process and not a milestone. Poroject can be in design in more than one quarter (i.e. quarter 1, and 4). One can trus not add the quarteris to calculate the annulator or and 4). One can trus not add the quarteris to calculate the annulator or contracts to a from the soft the consultants or thus never be the total of the quarterity targets. Into for Minutes of the Consultants' briefing meeting by the DPWR officials, or soft the consultants, briefing meeting by the CMR officials, or soft the consultants, specifications or budgets by the departments. Interse from the projects during design stage.* Changes in tender specifications or budgets by the Changes in tender. Interse from the projects by the Client. Output Interse from the projects by the Client. Output Intures of the consultants' briefing design stage.*		projects
 Ince Identifies the number of detailed infrastructure designs in programer purposes intended to facilitate the delivery of infrastructure to DPW&R. The process ensures that infrastructure projects identified in the Infrastructure implementation Plan (PIP) are designed to be fit-for-purpose an occupation according to the Project Execution Plan (PEP), to be on tender to attract qualifying contracts to deliver building infrast. This process culminates in the award of the tender. * Please note: This indicator is a process and not a milestone. This process culminates in the award of the tender. * Please note: This indicator is a process and not a milestone. This process culminates in the award of the quarter 1, and 4). One can thus not add the quarter to calculate the annual targ thus never be the total of the quarterly targets. n of Minutes of the Stage reviews of stage 3, 4, 5 or 6 by the officials, or continues of the consultants' briefing meeting by the DPWR officials, or Signed off stage 3, 4, 5 or 6 by the officials, or continues of the consultants' briefing meeting by the Consultants' signed off stage 3, 4, 5 or 6 by the officials, or continues of the consultants' briefing meeting by the Consultants' signed off drawings, specifications or budgets by the departments. 16 17 16 16 16 16 16 16 17 16 16 17 18 16 16 17 18 16 16 17 18 18 16 16 17 17 18 18 19<!--</th--><th>Short definition</th><th>Identifies the number of detailed infrastructure projects in design stage intended to facilitate the delivery of building infrastructure to clients.</th>	Short definition	Identifies the number of detailed infrastructure projects in design stage intended to facilitate the delivery of building infrastructure to clients.
 activity of infrastructure purposes intended to facilitate the delivery of infrastructure to DPW&R. The process ensures that infrastructure to DPW&R. The process ensures that infrastructure projects identified in the Infrastructure implementation Plan (IPIP) are designed to be fit-for-purpose an occupation according to the Project Execution Plan (PEP), to be on tender to attract qualifying contracts to deliver building infrast. This process culminates in the award of the tender. * Please note: This indicator is a process and not a milestone. Tproject can be in design in more than one quarter (i.e. quarter 1, and 4). One can thus not add the quarters to calculate the annutarget – it remains one project that is in design. The annual targ thus never be the total of the quarterly targets. nof Minutes of the Consultants' briefing meeting by the DPWR of the officials, or signed off stage 3, 4, 5 or 6 by the officials, or Signed off stage 3, 4, 5 or 6 by the officials, or Signed off stage 3, 4, 5 or 6 by the Consultants' briefing meeting by the DPWR officials, or Signed off stage 3, 4, 5 or 6 the consultants, or Signed off stage 3, 4, 5 or 6 the consultants, or Signed off stage 3, 4, 5 or 6 by the Consultants' briefing meeting by the Consultants, or Signed off stage 3, 4, 5 or 6 by the Consultants, or Signed off stage 3, 4, 5 or 6 the consultants, or Constructore officials, or Constructore of the constructore of the constructore of the constructore officials, or Constructore officials, or Constructore officials, or Constructore of the projects during design stage. The constructore design. Withdrawal of projects by the Client. 16 16 16 16 16 17 16 16 17 17 18 18 19 16 16 17<	Duracco/imacutonco	Idontified the number of detailed infractuation decision is progress for
on tender to attract qualifying contracts to deliver building infrastru This process culminates in the award of the tender. * Please note: This indicator is a process and not a milestone. The project can be in design in more than one quarter (i.e. quarter 1, 2, and 4). One can thus not add the quarterly targets. * Please note: This indicator is a process and not a milestone. The project can be in design in more than one quarter (i.e. quarter 1, 2, and 4). One can thus not add the quarterly targets. * Minutes of the Consultants' briefing meeting by the DPWR of or vinues of the consultants' briefing meeting by the DPWR of or vinues of the consultants, briefing meetings of the consultants, or vinues of the consultants, or vinues of the consultants, or vinues of the consultants. * Minutes of the project during design stage.* * Minutes of the projects during design stage.* * Signed off the projects during design stage.* * Output * Output * Output * Output * Signed of Projects by the Client. * Output * Output * Output * Signed of Projects by the Client. * Output * Output * Output * Output * Signed of Projects by the Client. * Output * Output * Signed of Projects by the Client.	Purpose/importance	Identifies the number of detailed infrastructure designs in progress for tender purposes intended to facilitate the delivery of building infrastructure to DPW&R. The process ensures that capital infrastructure projects identified in the Infrastructure Project Implementation Plan (IPIP) are designed to be fit-for-purpose and fit-for-occupation according to the Project Execution Plan (PEP), to be put out
 * Please note: This indicator is a process and not a milestone. The project can be in design in more than one quarter (i.e. quarter 1, 2, and 4). One can thus not add the quarters to calculate the annual target thus never be the total of the quarterly targets. n of Minutes of the Consultants' briefing meeting by the DPWR of or Minutes of the Consultants' briefing meeting by the DPWR of or Minutes of the consultants' briefing meeting by the DPWR of or Minutes of the consultants' briefing meeting by the DPWR of or Minutes of the consultants' briefing meeting by the DPWR of or Minutes of the condination meetings of the consultants, or Signed off drawings, specifications or budgets by the departments. IB 16 IB 16 IC Changes in tender specifications & scope, changes in constructio design. Withdrawal of projects by the Client. Output Cumulative As per target. Programme Manager: Public Works Infrastructure 		on tender to attract qualifying contracts to deliver building infrastructure. This process culminates in the award of the tender.
 nof of Minutes of the consultants' briefing meeting by the DPWR of on thus not add the quarters to calculate the annual target - it remains one project that is in design. The annual target thus never be the total of the quarterly targets. n of v Minutes of the Consultants' briefing meeting by the DPWR of on virtual soft the consultants' briefing meeting by the DPWR of on virtual soft the stage reviews of stage 3, 4, 5 or 6 by the E of Minutes of the consultants or signed off drawings, specifications or budgets by the departments. 19 16 19 16 ation Simple count of the projects during design stage.* Output Output Cumulative As per target. Programme Manager: Public Works Infrastructure 		* Please <u>note</u> : This indicator is a process and not a milestone. The
nof Minutes of the consultants' briefing meeting by the DPWR of or Minutes of the Consultants' briefing meeting by the DPWR of Minutes of the stage reviews of stage 3, 4, 5 or 6 by the Consultants, or Minutes of the co-ordination meetings of the consultants, or Signed off drawings, specifications or budgets by the departments. Ig 16 Simple count of the projects during design stage.* Output Output Output Cumulative As per target. 		and 4). One can thus not add the quarters to calculate the annual target will the annual target will be the annual target will be the second that is in design. The annual target will
 n of Minutes of the Consultants' briefing meeting by the DPWR or or or Minutes of the stage reviews of stage 3, 4, 5 or 6 by the Difficials, or Minutes of the co-ordination meetings of the consultants, or Minutes of the co-ordination meetings of the consultants, or Signed off drawings, specifications or budgets by the departments. Signed off drawings, specifications or budgets by the departments. Ib I6 I6 I6 ation Simple count of the projects during design stage.* Changes in tender specifications & scope, changes in constructio design. Withdrawal of projects by the Client. Output Cumulative Cumulative As per target. Programme Manager: Public Works Infrastructure 		target – it remains one project mat is in design. The annual target will thus never be the total of the quarterly targets.
 Minutes of the stage reviews of stage 3, 4, 5 or 6 by the L officials, or officials, or Signed off stage 3, 4, 5 or 6 reports by DPWR officials, or Signed off drawings, specifications or budgets by the departments. Ig 16 If Simple count of the projects during design stage.* Changes in tender specifications & scope, changes in constructio design. Withdrawal of projects by the Client. Output Cumulative Aurterly Yes As per target. Programme Manager: Public Works Infrastructure 	Source/collection of	 Minutes of the Consultants' briefing meeting by the DPWR official, or
 Minutes of the co-ordination meetings of the consultants, or Signed off stage 3, 4, 5 or 6 reports by DPWR officials, or Signed off drawings, specifications or budgets by the departments. Signed off drawings, specifications or budgets by the departments. Simple count of the projects during design stage.* Changes in tender specifications & scope, changes in constructio design. Withdrawal of projects by the Client. Output Cumulative Cumulative As per target. Programme Manager: Public Works Infrastructure 	5	 Minutes of the stage reviews of stage 3, 4, 5 or 6 by the DPWR
 Signed off drawings, specifications or budgets by the departments. 19 16 16 ation Simple count of the projects during design stage.* Changes in tender specifications & scope, changes in constructio design. Withdrawal of projects by the Client. Output Cumulative Cumulative Cumulative Cumulative Cumulative As per target. Programme Manager: Public Works Infrastructure 		
ation ation ance		Signed off drawings, specifications or budgets by the departments.
ation	Target set 2018/19	16
ance	Method of calculation	Simple count of the projects during design stage.*
ance	Data limitation	Changes in tender specifications & scope, changes in construction and design. Withdrawal of projects by the Client.
ance	Type of indicator	Output
g cycle cator berformance billitv	Calculation type	Cumulative
cator berformance ibility	Reporting cycle	Quarterly
berformance ibility	New indicator	Yes
ibility	Desired performance	As per target.
	Indicator Responsibility	Programme Manager: Public Works Infrastructure

ANNUAL PERFORMANCE PLAN 2018/19

Short dafinition projects projects under structure program projects with detailed infrastructure designs are ready for inder infrastructure programs projects with detailed and restructure designs are ready for inder of infrastructure producting in and in a regular of or infrastructure producting in and in a regular of or infrastructure production information has been archteorignerer and in a regular of producting in the bardard for infrastructure production information has been signed off as ready for render when the Production information in the outer of the ready of render when the Production information mensure. Purposeitmportance Deriver MITFF wares ready for render with the Production information in the outer off as ready for render when the Production information mensure. Deriver interest of infrastructure Production information has been signed off as ready for render with the Production information to restructure Project. Surrecticitie Deriver interest of intere out MITFF wares in the outer of the ready to the outer of MITFF wares in the outer of the ready to the index outer of the ready to the outer of MITFF wares in the outer of the ready to the outer of MITFF wares in the outer of the ready to the ready of the ready to the outer of MITFF wares in the outer of the ready to the ready t	Indicator 2.2.4	Number of infrastructure designs ready for tender – Client Depts'
Identifies the number of capital infrastructure projects with infrastructure designs that are ready for tender intended to facit delivery of building infrastructure for the client Departments. It refers to the number of completed designs submitted surveyor which constitutes the Production Information his surveyor which constitutes the Production Information his surveyor which constitutes the Production Information his surveyor which constitutes the Production Information his ispeed off as ready for tender when the Production Information his signed off as ready for tender when the Production Information his signed off as ready for tender when the Production Information his ispend off as ready for tender when the Production Information his ispend off as ready for tender when the Production Information his ispend off as ready for tender when the Production Information his ispend off as ready for tender when the Production Information his ispend off as ready for tender the tender of the infrastructure Project Implementation Plans are ready for tender the to an in the outer MTEF years, hence not all designs completed are a to be implemented in the same or following MTEF year. To channel the the same or following MTEF year. To characture Project Implementation Plan are ready for tender the qualitying contracts to deliver infrastructure a < Infrastructure Project Implementation Plan are ready for tender to qualitying contracts to deliver infrastructure of a market project Implementation Plan are programme Manager. Public Works Infrastructure infrastructure Duptut Non-cumulative Output Non-cumulative Output Programme Manager. Public Works Infrastructure are ordance with tender specifications and time frames. Programme Manager. Public Works Infrastructure are ordance with tender specifications and the quarter (to q 2.3 and 4). One can thus not add the quarter to calculate the ergorts completed based on site meetings and impections. B Mon-cumulative Delays and non-submission of IPIP's by clients Output Cumulative Simple		
 infrastructure designs that are ready for fender intended to facili delivery of building infrastructure for the client Departments. therers to the number of completed designs submitted by the starot intertene proceeding impartures the Production Information that is neurosyst which constitutes the Production Information that is requised of as ready for tender when the Production Information the Stand Infrastructure Proceediment and Delivery Management as iss wational. Treasury Designs are ready for tender when the Production Information the Stand Infrastructure Proceediment and designs completed are at its threat or all designs completed are at its threat undure. NB: Project designs may be completed in anticipation of implementation present the stand primastructure. NB: Project designs may be completed in anticipation of implementation plan infrastructure Project minemature. NB: Project designs may be controlled in the same or following WITE years. To ensure that capital infrastructure projects identified infrastructure Project implementation Plan (Norks Infrastructure Project i		the number of capital infrastructure projects with
 delivery of building infrastructure for the client Departments. It refers to the number of completed designs submitted aurveyor which constitutes the Production Information the surveyor which constitutes the Production Information the surveyor which constitutes the Production Information the surveyor which constitutes the Production Information the signed off as ready for tender when the Production Information the signed off as ready for tender when the Production Information the infrastructure Procurement and Delivery Managener: Public Marsurveyor may be completed in articipation of implem in the outer MTET years; hence not all designs completed are a in the outer MTET years; hence not all designs completed are a in the outer MTET years; hence not all designs completed are a infrastructure Project Implementation Plan v Infrastructure Project Implementation Plan v Infrastructure Project Implementation francture programme Manager: Public Works Infrastructure Programme Manager: Public Works Infrastructure Programme Manager: Public Works Infrastructure output Single count Non-cumulative Output As per larget Programme Manager: Public Works Infrastructure project can be under of capital infrastructure project can be under construction infrastructure output As per larget Non-cumulative Output Non-cumulative Output Non-cumulative Single count Non-cumula		infrastructure designs that are ready for tender intended to facilitate the
 architectengineer and bills of quantities submitted by the surveyor which constitutes the Production Information that is requisate 6A of project implementation as outlined in the Standon Infrastructure Procurement and Delivery Management as iss National Treasury Designed off as ready for tender when the Production Information the Standon Infrastructure. NB: Project designs may be completed in anticipation of implemin infrastructure. NB: Project designs may be completed in anticipation of implemin infrastructure. NB: Project designs may be completed in anticipation of infrastructure. NB: Project designs may be completed in anticipation of infrastructure Project implementation Plan To ensure that capital infrastructure projects identified infrastructure Project implementation Plan Versities of A Production Information Plan Infrastructure Project implementation Plan Stage 6A Production Information document as signed off Programme Manager: Public Works Infrastructure Stage 6A Production Information Activation Stage 6A Production Information Activation Stage 6A Production Information Plan Infrastructure Project and Mata Outid Non-cumultive Non-cumultive Non-cumultive Non-cumultive Infrastructure projects and data Outid Invarialability of accurate needs and data Outid Invarialability of accurate needs and data Outid Non-cumultive Non-cumultive Intrastructure projects and ready for tender (i.e. q. 2, 3 and 4). One can be the oral structure projects and on the trans		delivery of building infractructure for the client Departments
It refers to the number of completed designs submitted surveyor which constitutes the Production Information that is required with resurveyor which constitutes the Production Information the Stand Infrastructure Procurement and Delivery Management as iss National Treasury Designs are ready for tender by the Programme Manager: Public in the outer MTEF years; hence not all designs completed are a signed off as ready for tender by the Programme Manager: Public in the outer MTEF years; hence not all designs completed are a to be implemented in the same or following MTEF year. Design sure transitient and the same or following MTEF year. To be implemented in the same or following MTEF year. Bill of Quantified Infrastructure Plans or BS List Contracts to deliver infrastructure and withing contracts to deliver infrastructure and if of Quantified Infrastructure Plans or BS List Contract and the Manager: Public Works Infrastructure Programme Manager: Public Works Infrastructure Frogramme Manager: Public Works Infrastructure Contract and the Quantified Output Non-cumulative Contract and the number of capital infrastructure Programme Manager: Public Works Infrastructure Contraction stage. Contract Construction stage. Construction stage		הועבוץ טו טמווטוווץ ווווומסוו מטנוב וטו נווב טובוון בבקמו וווובוווס.
architectengineer and bills of quantities submitted by the asurveyor which constitutes the Production Information that is requested 6A of project implementation as outlined in the Standon Infrastructure Project molecular Information Information Information Infrastructure. National Treasury Designed of a ready for tender when the Production Information the signed of infrastructure. NB: Project designs may be completed in anticipation of implementation the same of following MTEF years. The implementation Plans are ready for tender to qualifying contracts to deliver infrastructure. Net infrastructure Project Implementation Plans are ready for tender to qualifying contracts to deliver infrastructure. Infrastructure Project Implementation Plans are ready for tender to qualifying contracts to deliver infrastructure. Infrastructure Project Implementation Plan - K Bill of Quantifies in the outer MTEF years. Infrastructure. Programme Manager: Public Works Infrastructure and Infrastructure Project Implementation Plan - K Bill of Quantifies or Infrastructure Project Implementation Plan - K Bill of Quantifies or Untrastructure Project Implementation Plan - K Bill of Quantifies or Infrastructure Project Implementation Plan - K Bill of Quantifies or Programme Manager: Public Works Infrastructure Programme Manager: Public Works Infrastructure is and 4. One countulative - Curput Non-cumulative - Curput Non-cumulati		refers to the number of completed designs submitted by
aurveyor witch constitutes the Production Information by any aurveyor witch constitutes the Production Information the Stand Infrastructure Proceedenation as outlined in the Stand National Treasury. Designs are ready for tender when the Programme Manager: Public Infrastructure. National Treasury in the outer MTEF years: hence not all designs completed are at the implemented in the same or following MTEF year. To ensure that capital infrastructure project Implementation Plane and Programme Manager: Public Infrastructure Project Implementation Plane are to be implemented in the same or following MTEF year. To ensure that capital infrastructure project Implementation Plane are to be implemented in the same or following MTEF year. To ensure that capital infrastructure project Implementation Plane are to further the Infrastructure Project Implementation Plane (Infrastructure Project Implementation Plane) in the outer MTEF year. To ensure that capital infrastructure Project Implementation Plane (Infrastructure Project Implementation Plane) in the outer MTEF year. To ensure that capital infrastructure Project Implementation Plane (Infrastructure Project Implementation Plane) in the outer MTEF year. The Manager: Public Works Infrastructure Projects Internet (Infrastructure Plane of The Programme Manager: Public Works Infrastructure Projects which Outerly Non-cumulative (Infrastructure Projects awarded to successful bidders are implemented in the accordance with tender specifications and time frames. Programme Manager: Public Works Infrastructure Projects which Non-cumulative (Infrastructure Projects and other Quantified (Infrastructure Projects and the quarter (I.e. quanterly Non-cumulative (Infrastructure Projects awarded to successful bidders are implemented to a signed of the guarterly angels. The information of PIPS St clients on elemented or the target - it remains one project that is under construction information of the quarterly angels. Completed and a success and not a mileston projects awarded to success and		chitect/encineer and hills of curantities submitted by the curar
survey much constructs are Production Information his stage 6A of project implementation as outimed in trasstructure Procurement and Delivery Management as iss National Treasury Designed off as ready for tender when the Production Information his signed off infrastructure. NB: Project designs may be completed in anticipation of implem in the same or following MTEF years. House MTEF years, hence not all designs completed are at the project implementation Plans in the same or following MTEF years. House MTEF years, hence not all designs completed are at the project implementation Plans are ready for tender to quartifies infrastructure Project Implementation Plan in the structure Project Implementation for antifies of infrastructure Plans or B5 List value of a signed off Signed Domential Signed of Signed Domential Signed of the Signed Domential Signed Domential Signed Off Signed Domential Signed Domential Signed Off Signed Domential Signed Domential Signed Do		
stage 6A of project implementation as outlined in the Stand Infrastructure Procurement and Delivery Management as iss National Treasury Designs are ready for tender by the Programme Manager: Public Ristructure Project designs may be completed in anticipation of in the outer MTEF years: hence not all designs completed are a to be implemented in the same or following MTEF year. National Treastructure Project Implementation Plans are ready for tender to qualifying contracts to deliver infrastructure projects identified in frastructure Project Implementation Plan - Entrastructure Project Implementation Plan - Mitrastructure Project Implementation Plan - Mitrastructure Project Implementation Plan - Mitrastructure Project Implementation Plan - Mitrastructure Plans or BS List - Mitrastructure Plans or BS List - Stage 6A Production Information document as signed of Programme Manager: Public Works Infrastructure - Single count Non- Non- Non- Non- Mon- Mon- Mon- Mon- Mon- Mon- Mon- M		surveyor which constitutes the Production Information that is required for
Infrastructure Procurement and Delivery Management as iss National Treasury Designed off as ready for tender when the Production Information ht signed off as ready for tender when the Production Information he signed off as ready for tender when the Production Information Infrastructure. NB: Project designs may be completed in anticipation of implem in the outer MTEF years; hence not all designs completed are a: to the noter MTEF years; hence not all designs completed are a: to the noter MTEF years; hence not all designs completed are a: to the noter MTEF years; hence not all designs completed are a: for any project templementation Plans are ready for tender to qualifying contracts to deliver infrastructure. Frogramme Manager: Public Works Infrastructure of infrastructure Project Implementation Plan		6A of project implementation as outlined in the Standard
National Treasury Designes are ready for tender when the Programme Manager: Public Infrastructure. NB: Project designs may be completed in anticipation of implem infrastructure Project implementation Plans are ready for tender to qualifying contracts to deliver infrastructure. To ensure Project Implementation Plans are ready for tender to qualifying contracts to deliver infrastructure. Infrastructure Project Implementation Plan A infrastructure Project Implementation Programme Manager: Public Works Infrastructure Programme Manager: Public Works Infrastructure Programme Manager: Public Works Infrastructure Programme Manager: Public Works Infrastructure B infrastructure Plans of a accurate needs and data Unavailability of accurate needs and data Output No No A Spectange A infrastructure projects which construction stage. Programme Manager: Public Works Infrastructure Programme With tender specifications and time frames. Programme With tender specifications and the quarter (i.e. quarter (i.e. quarter (i.e. quarter) No A infrastructure projects avarided to successful bidders are implement accordance with tender specifications and the quarter' pargets. Prolease Inster on the note construction in the frames. Programe Manager. This indicator is a process and not a mileston project an be under construction frames. Project and be under construction in the frames. Properties on project that is under construction. The target - it remains one project that is under construction. The information comes from IPIP, BS list, U-Amp and IPMP and m The information comes from IPIP, BS list, U-Amp and IPMP and m The information comes from IPIP, BS list, U-Amp and IPMP and m The information comes from IPIP, BS list, U-Amp and IPMP and m The information comes from IPIP,		curement and Delivery Management as issued
 Designs are ready for tender when the Production Information his signed off as ready for tender by the Programme Manager: Public Infrastructure. NB: Project designs may be completed in anticipation of implemin in the outer MTEF years; hence not all designs completed are a to be implemented in the same or following MTEF year. NB: Project designs may be completed in anticipation of implemin in the outer MTEF years; hence not all designs completed are a to be implemented in the same or following MTEF year. To ensure that capital infrastructure projects identified infrastructure Project Implementation Plans are ready for tender to qualifying contracts to deliver infrastructure. Infrastructure Project Implementation Plan are ready for tender to qualifying contracts to deliver infrastructure. Infrastructure Project Implementation Plan Infrastructure Plan Infrastructure Plan Infrastructure Projects under constructure Infrastructure Projects under constructure Infrastructure Projects under constructure As per target Infrastructure Projects and ottal Infrastructure Projects and ottal Infrastructure Projects and ottal Infrastructure Projects and non a mileston projects and non stander constructions. The treating the quarterity target. Infrastructure Projects and ottal infrastructure projects and non target or struction stage. Infrastructure Projects and ottal infrastructure projects and non target or struction stage. Infrastructure Project an be		National Treasury
signed off as ready for tender by the Programme Manager: Public Infrastructure. NB: Project designs may be completed in anticipation of impleming the theorem of the generation of the same or following MTE years. NB: Project designs may be completed are as to be implemented in the same or following MTE years. To ensure that capital infrastructure projects identified infrastructure Project Implementation Plan value infrastructure Project Implementation Plan value infrastructure Project Implementation Plan value of the auality/sing contracts to deliver infrastructure. A infrastructure Project Implementation Plan value infrastructure Project Implementation for undiffest value infrastructure Project Implementation Plan value infrastructure Programme Manager: Public Works Infrastructure infrastructure Projects which unavailability of accurate needs and data Unavailability of accurate needs and data Unavailability of accurate needs and data infrastructure projects awarded to successful bidders are implement accordance with tender specifications and time frames. Non-cumulative As per target infrastructure projects under construction stage. As per target in the avarted to successful bidders are implement accordance with tender specifications and time frames. Programme Manager: Public Works Infrastructure projects and mileton in project can be under construction in more than one quarter (i.e. que 2.3 and 4.3. One can thus none optication in more than one quarter (i.e. que 2.3 and 4.3. One can thus none optication in more than one quarter (i.e. que 2.3 and 4.3. One can thus none optication in more than one quarter (i.e. que 2.3 and 4.3. One can thus none optication in more than one quarter (i.e. que 2.3 and 4.3. One can thus n		Designs are ready for tender when the Production Information has been
 MB: Project designs may be completed in anticipation of implemented in the outer MTEF years; hence not all designs completed are at to be implemented in the same or following MTEF years. In the outer MTEF years; hence not all designs completed are at to be implemented in the same or following MTEF years. To ensure that capital infrastructure projects identified infrastructure Project Implementation Plan are eady for tender to quantifies contracts to deliver infrastructure. Infrastructure Project Implementation Plan are value of the attracture Project Implementation Plan are eady for tender to a linfrastructure Project Implementation Plan are solved of a production Information document as signed of Programme Manager: Public Works Infrastructure Single count Non-cumulative Non-cumulative As per target Non-cumulative As per target Programme Manager: Public Works Infrastructure projects which construction stage. As per target As per target Non-cumulative As per target Programme Manager: Public Works Infrastructure projects and the quarter (i.e. quarter/y not construction stage. Programme Manager: This indicator is a process and not a mileston project can be under construction in more than one quarter (i.e. quarter (i.e. quarter (i.e. quarter) Presse <u>note</u>: This indicator is a process and not a mileston project can be under construction in more than one quarter (i.e. quarter) Presse <u>note</u>: This indicator is a process and not a mileston project can be under construction in more than one quarter (i.e. quarter) Programme Manager: Public Works Infrastructure projects at construction. The target will thus never be the total of the quarter) target will thus and the quarter or than one quarter (i.e. quarter) Programme Manager: Public Works Infrastructure projects at construction. The target will thus never be the total of the quarter)		signed off as ready for tender by the Programme Manager: Public Works
 NB: Project designs may be completed in anticipation of implemented in the outer MTEF years; hence not all designs completed are at to be implemented in frastructure projects identified in frastructure Project Implementation Plan a qualifying contracts to deliver infrastructure. To ensure that capital infrastructure projects identified infrastructure Project Implementation Plan (an infrastructure Project Implementation Plan) Infrastructure Plans or B5 List Infrastructure Plans or B5 List Infrastructure Plans or B5 List Stage 6A Production Information document as signed off Programme Manager: Public Works Infrastructure Stage count Unavailability of accurate needs and data Unavailability of accurate needs and data Output Non-cumulative Non-cumulative Non-cumulative As per target Programme Manager: Public Works Infrastructure Single count Unavailability of accurate needs and data Output Non-cumulative Non-cumulative As per target Programme Manager: Public Works Infrastructure As per target Programme Manager: Public Works Infrastructure As per target Non-cumulative Non-cumulative As per target Programme Manager: Public Works Infrastructure Single count Non-cumulative Non-cumulative As per target Programme Manager: Public Works Infrastructure Programme Manager: Public Works Infrastructure Single count Non-cumulative Non-cumulative Single count Non-cumulative Single count Non-cumulative Single count		
in the outer MTEF years; hence not all designs completed are a to be implemented in the same or following MTEF year. To ensure that capital infrastructure projects identified infrastructure Project Implementation Plan A Infrastructure Plans or BList A Infrastructure Plans or BList Unavailability of accurate needs and data Output Non-cumulative Output Non-cumulative As per target A Programme Manager. Public Works Infrastructure A Programme Manager. Public Works Infrastructure A Programme Manager. Public Works Infrastructure A Infrastructure Plans A Infrastructure Plans A Programme Manager. Public Works Infrastructure A Programme Manager. Public Works Infrastructure A Programme Manager. Public Works Infrastructure A Infrastructure Plans A Infrastru		NB: Project designs may be completed in anticipation of implementation
 to be implemented in the same of rollowing with the year. To ensure that capital infrastructure projects identified infrastructure project implementation Plan Infrastructure Project Implementation Plan Stage 6A Production Information document as signed off Programme Manager: Public Works Infrastructure Single count Non-cumulative Non-cumulative As per target Non-cumulative As per target Non-cumulative As per target Non-cumulative No		in the outer MTEF years; hence not all designs completed are assumed
To ensure that capital infrastructure projects identified infrastructure Project Implementation Plans are ready for tender tr qualifying contracts to define infrastructure.		נט אם ווווטופווופוונפט ווו נוופ אמווופ טו וטווטאוווט ואו בר אפמו.
Infrastructure Project Implementation Plans are ready for tender to qualifying contracts to deliver infrastructure. Mirrastructure Project Implementation Plan Infrastructure Project Implementation Plan Infrastructure Project Implementation Plan Infrastructure Plans or B5 List Infrastructure Plans or B5 List Stage 6A Production Information document as signed off Programme Manager: Public Works Infrastructure Single count Inavailability of accurate needs and data Output Non-cumulative Output Non-cumulative N		To ensure that capital infrastructure projects identified in the
 quanitying contracts to denver immastructure. Infrastructure Project Implementation Plan Infrastructure Project Implementation Plan Infrastructure Project Implementation document as signed off Programme Manager: Public Works Infrastructure Single count Single count Unavailability of accurate needs and data Output Non-cumulative Output Non-cumulative As per target Non-cumulative Nono		Infrastructure Project Implementation Plans are ready for tender to attract
 * Immastructure Project Implementation Plan * Bill of Quantifies * Fill of Quantifies * Fill of Quantifies * Findistructure Plans or B5 List * Stage 6A Production Information document as signed off Programme Manager: Public Works Infrastructure 5 Single count Unavailability of accurate needs and data Output Non-cumulative Quarterly Non-cumulative As per target As per target Rumber of infrastructure projects under construction Identifies the number of capital infrastructure projects which construction stage. Finsures that projects awarded to successful bidders are implement accordance with tender specifications and time frames. * Please <u>note</u>: This indicator is a process and not a mileston project can be under construction in more than one quarter (i.e. qu. 2, 3 and 4). One can thus not add the quarters to calculate the target will thus never be project that is under construction. The target will thus never be the projects and inspections. and 4). One can thus not add the quarter of can be under construction in more than one quarter (i.e. qu. 2, 3 and 4). One can thus not add the quarter of can be under construction in more than one quarter (i.e. qu. 2, 3 and 4). One can thus not add the quarter of the quarter		qualitying contracts to deliver intrastructure.
 V bill of Quantinities V infrastructure Plans or B5 List V infrastructure Single count Single count Unavailability of accurate needs and data Output Non-cumulative Non-cumper of capital infrastructure projects and number of the quarterity targets. Non-cumulative Non-cumulative Non-cumulative Non-cumulative Non-cumulative Non-cumulative Non-cumer of the capital infrastructure projects at construction in treports and inspections. Non-cumulative Non-cumulative Non-cumulative Non-cumulative Non-cumulative N		
 * Stage 6A Production Information document as signed off Programme Manager: Public Works Infrastructure 15 Single count Inevaliability of accurate needs and data Unevaliability of accurate needs and data Non-cumulative As per target Non-cumulative As per target Non-cumulative As per target Number of infrastructure projects under construction The information construction in more than one quarterity targets. Please <u>note</u>: This indicator is a process and not a mileston Please <u>note</u>: This indicator is a process and not a mileston Please <u>note</u>: This indicator is a process and not a mileston Please <u>note</u>: This indicator is a process and not a mileston Please <u>note</u>: This indicator is a process and not a mileston Please <u>note</u>: This indicator is a process and not a mileston Please <u>note</u>: This indicator is a process and not a mileston Please <u>note</u>: This indicator is a process and not a mileston Please <u>note</u>: This indicator is a process and not a mileston Please <u>note</u>: This indicator is a proces		
 Programme Manager: Public Works Infrastructure Frogramme Manager: Public Works Infrastructure Single count Unavailability of accurate needs and data Unavailability of accurate needs and data Output Non-cumulative Output Non-cumulative Output Non-cumulative Custom As per target Programme Manager: Public Works Infrastructure As per target Programme Manager: Public Works Infrastructure As per target Non As per target Programme Manager: Public Works Infrastructure As per target Programme Manager: Public Works Infrastructure As per target This indicator is a process and not a mileston project can be under construction in more than one quarter (i.e. q. 2, 3 and 4). One can thus not add the quarters to calculate the target will thus never be the total of the quarter's targets. The information comes from IPIP, B5 list, U-Amp and IPMP and m reports compiled based on site meetings and inspections. Bimple count of the capital infrastructure projects at construction s 6 Simple count of the capital infrastructure projects at construction s 6 Simple count of the capital infrastructure projects at construction s 6 Simple count of the capital infrastructure projects at construction s 6 Simple count of the capital infrastructure projects at construction s 6 Output Cumulative As per target Positive As per target Positive Poser target Positive <	Dortfolio of ovidence	Charles A Droduction Information document as signed off by
15 15 16 5ingle count 17 Single count 18 Unavailability of accurate needs and data 19 Unavailability of accurate needs and data 11 Unavailability of accurate needs and data 11 Unavailability of accurate needs and data 11 Unavailability of accurate needs and data 12 Output 13 Non-cumulative 14 Non 15 As per target 16 As per target 17 As per target 18 No 19 No 19 No 10 As per target 11 Programme Manager: Public Works Infrastructure projects which construction stage. 11 Ensures that projects awarded to successful bidders are implement accordance with tender specifications and time frames. 16 Construction in more than one quarter (i.e. quarce) 17 Please note : This indicator is a process and not a mileston project can be under construction in more than one quarter (i.e. quarce) 16 Construction in more than one quarter (i.e. quarter) 17 Please note : This indicato		Programme Manager: Public Works Infrastructure
Single count Unavailability of accurate needs and data Unavailability of accurate needs and data Output Non-cumulative Non-cumulative Quarterly No As per target As per target Programme Manager. Public Works Infrastructure As per target As per target Programme Manager. Public Works Infrastructure Programme Manager. Public Works Infrastructure As per target Identifies the number of capital infrastructure Internation on stage. Finance stat projects awarded to successful bidders are implement accordance with tender specifications and time frames. * Please note : This indicator is a process and not a mileston project can be under construction in more than one quarter (i.e. q. 2, 3 and 4). One can thus not add the quarterly targets. * Please note : This indicator is a process and not a mileston project can be under construction in more than refore target	Target set 2018/19	
Unavailability of accurate needs and data Output Non-cumulative Output Non-cumulative Quarterly Non-cumulative Quarterly Non-cumulative Quarterly Non-cumulative Quarterly Non-cumulative Quarterly Non-cumulative As per target As per target Programme Manager: Public Works Infrastructure Programme Manager: Public Works Infrastructure As per target Rentifies the number of capital infrastructure projects which construction stage. Ensures that projects awarded to successful bidders are implement acconstruction stage. * Please <u>note</u> : This indicator is a process and not a mileston project can be under construction in more than one quarter (i.e. quot 2, 3 and 4). One can thus not add the quarterly targets. * Please <u>note</u> : This indicator is a process and not a mileston project can be under construction in more than one quarter (i.e. quot 2, 3 and 4). One can thus not add the quarterly targets. * Please <u>note</u> : This indicator is a process and not a mileston in project can be under construction staget. * Please <u>note</u> : This indicator is a process and not a mileston is project can be under construction in more than ore quarterly targets. <	Method of calculation	Single count
Output Non-cumulative Quarterly Non-cumulative Quarterly No As per target As per target Programme Manager: Public Works Infrastructure As per target Programme Manager: Public Works Infrastructure Number of infrastructure projects which construction stage. Ensures that projects awarded to successful bidders are implement accordance with tender specifications and time frames. * Please_note: This indicator is a process and not a mileston project can be under construction in more than one quarter (i.e. quot 2, 3 and 4). One can thus not add the quarterly targets. The information comes from IPIP, B5 list, U-Amp and IPMP and m reports compiled based on site meetings and inspections. 6 Simple count of the capital infrastructure projects at construction si Belays and non-submission of IPIP's by clients Output Cumulative 6 Quarterly 7 As per target 7 As per target <th>Data limitation</th> <th>Unavailability of accurate needs and data</th>	Data limitation	Unavailability of accurate needs and data
Non-cumulative Quarterly No As per target As per target Programme Manager: Public Works Infrastructure Programme Manager: Norks Infrastructure Programme Manager: Public Works Infrastructure Identifies the number of capital infrastructure projects which construction stage. Ensures that projects awarded to successful bidders are implement accordance with tender specifications and time frames. * Please_note: This indicator is a process and not a mileston project can be under construction in more than one quarter (i.e. quotes accordance will thus never be the total of the quarterly targets. * Please_note: This indicator is a process and not a mileston project can be under construction. The target will thus never be the total of the quarterly targets. * Please_note: This indicator is a process and not a mileston project can be under construction. The target will thus never be the total of the quarterly targets. * Please_note: The information comes from IPIP, B5 list, U-Amp and IPMP and m reports compiled based on site meetings and inspections. 6 Simple count of the capital infrastructure projects at constru	Type of indicator	Output
Quarterly Quarterly No As per target As per target As per target Programme Manager: Public Works Infrastructure Programme Vortex Infrastructure Programme Manager: Public Works Infrastructure Projects which Programme Manager: Public Works Infrastructure Projects which Resures that projects awarded to successful bidders are implement construction stage. Ensures that projects awarded to success and not a mileston project can be under construction in more than one quarter (i.e. quarter can be under construction in more than one quarter (i.e. quarter can be under construction in more than one quarter (i.e. quarter can be under construction in more than one quarter (i.e. quarter will thus never be the total of the quarter to calculate the target will thus never be the total of the quarter or than one quarter (i.e. quarter will thus never be the total of the quarter or calculate the target will thus never be the total of the quarter or targets. In The information comes from IPIP, B5 list, U-Amp and IPMP and more target - it remains one project that is under constructions. In The information comes from IPIP, B5 list, U-Amp and IPMP and more target will thus never be the total of the quarter or calculate the target will thus never be the total of the quarter or calculates. In The information comes from IPIP, B5 list, U-Amp and IPMP and more target will thus never be the total of the quarter or calculates. In The information comes from IPIP, B5 list, U-Amp and inspections. In Polays and non-submission of IPIP's by client	Calculation type	Non-cumulative
No As per target As per target As per target Programme Manager: Public Works Infrastructure Programme Vanager: Public Works Infrastructure Identifies the number of capital infrastructure projects which construction stage. Ensures that projects awarded to successful bidders are implement accordance with tender specifications and time frames. * Please note: This indicator is a process and not a mileston project can be under construction in more than one quarter (i.e. q. 2, 3 and 4). One can thus not add the quarters to calculate the target - it remains one project that is under construction. The target will thus never be the total of the quarterly targets. a The information comes from IPIP, B5 list, U-Amp and IPMP and m reports compiled based on site meetings and inspections. 6 Simple count of the capital infrastructure projects at construction si compute 7 Delays and non-submission of IPIP's by clients 9 Output 6 Simple count of the capital infrastructure projects at construction si duarterly 7 Simple count of the capital infrastructure projects at construction si duarterly 7 Simple count of the capital infrastructure projects at construction si duarterly 7 Simple count of the capital infrastructure projects at construction si duarterly 7 Simple count of the capital infrastructure projects at construction si duarterly	Reporting cycle	Quarterly
As per target Programme Manager: Public Works Infrastructure Programme Manager: Public Works Infrastructure Programme Manager: Public Works Infrastructure Number of infrastructure projects under construction Identifies the number of capital infrastructure projects which construction stage. Ensures that projects awarded to successful bidders are implement accordance with tender specifications and time frames. * Please note: This indicator is a process and not a mileston project can be under construction in more than one quarter (i.e. questructed to a target - it remains one project that is under construction. The target will thus never be the total of the quarterly targets. The information comes from IPIP, B5 list, U-Amp and IPMP and m reports compiled based on site meetings and inspections. 6 Simple count of the capital infrastructure projects at construction s Dubust 0utput Output 0utput Cumulative 0utput Quarterly As per target Yes As per target Programme Manager: Public Works Infrastructure	New indicator	No
Programme Manager: Public Works Infrastructure Programme Manager: Public Works Infrastructure Number of infrastructure projects which Identifies the number of capital infrastructure projects which construction stage. Ensures that projects awarded to successful bidders are implemer accordance with tender specifications and time frames. * Please note: This indicator is a process and not a mileston project can be under construction in more than one quarter (i.e. qu 2, 3 and 4). One can thus not add the quarters to calculate the target - it remains one project that is under construction. The target - it remains one project that is under construction. The target will thus never be the total of the quarterly targets. The information comes from IPIP, B5 list, U-Amp and IPMP and m reports compiled based on site meetings and inspections. 6 Simple count of the capital infrastructure projects at construction s Delays and non-submission of IPIP's by clients 0utput Output 0utput Cumulative As per target As per target As per target Yes	Desired performance	
Number of infrastructure projects under construction Identifies the number of capital infrastructure projects which construction stage. Ensures that projects awarded to successful bidders are implemenaconstruction stage. * Please <u>note</u> : This indicator is a process and not a mileston project can be under construction in more than one quarter (i.e. quenter can be under construction in more than one quarter (i.e. quenter darget - it remains one project that is under construction. The target will thus never be the total of the quarterly targets. The information comes from IPIP, B5 list, U-Amp and IPMP and m reports compiled based on site meetings and inspections. 6 7 8 9 9 9 9 9 9 10 11 12 2 3 11 12 13 14 15 16 17 18 19 10 10 11 12 13 14 16 16 <th>Indicator Responsibility</th> <th>Programme Manager: Public Works Infrastructure</th>	Indicator Responsibility	Programme Manager: Public Works Infrastructure
Number of infrastructure projects under construction Identifies the number of capital infrastructure projects which construction stage. Ensures that projects awarded to successful bidders are implemenacontance with tender specifications and time frames. * Please note: This indicator is a process and not a mileston project can be under construction in more than one quarter (i.e. queeting et and the quarters to calculate the target - it remains one project that is under construction. The target will thus never be the total of the quarterly targets. The information comes from IPIP, B5 list, U-Amp and IPMP and m reports compiled based on site meetings and inspections. 6 7 8 9 9 9 9 9 9 9 9 10 11 11 12 12 13 14 15 16 17 16 17 18 19 10 10 10 11 12 13	•	
Identifies the number of capital infrastructure projects which construction stage. Ensures that projects awarded to successful bidders are implemer accordance with tender specifications and time frames. * Please note: This indicator is a process and not a mileston project can be under construction in more than one quarter (i.e. qu. 2, 3 and 4). One can thus not add the quarters to calculate the target - it remains one project that is under construction. The target - it remains one project that is under construction. The target the information comes from IPIP, B5 list, U-Amp and IPMP and m reports compiled based on site meetings and inspections. 6 Output 7 Delays and non-submission of IPIP's by clients 0 Output 0 Output 7 As per target 8 The information comes from IPIP's by clients 6 Output 7 Output 7 Please and non-submission of IPIP's by clients 7 Output 7 As per target	Indicator 2.3.1	Number of infrastructure projects under construction
construction stage. Ensures that projects awarded to successful bidders are implement accordance with tender specifications and time frames. * Please note: This indicator is a process and not a mileston project can be under construction in more than one quarter (i.e. quedition). * Please note: This indicator is a process and not a mileston project can be under construction. The target - it remains one project that is under construction. The target will thus never be the total of the quarterly targets. a The information comes from IPIP, B5 list, U-Amp and IPMP and m reports compiled based on site meetings and inspections. 6 Simple count of the capital infrastructure projects at construction solution. 0 Output 0 Output 0 Quarterly 7 Yes 7 As per target.	Short definition	nber of capital infrastructure projects which are
Ensures that projects awarded to successful bidders are implementacordance with tender specifications and time frames. * Please note: This indicator is a process and not a mileston project can be under construction in more than one quarter (i.e. qu 2, 3 and 4). One can thus not add the quarters to calculate the target will thus never be the total of the quarterly targets. arget - it remains one project that is under construction. The target will thus never be the total of the quarterly targets. a The information comes from IPIP, B5 list, U-Amp and IPMP and m reports compiled based on site meetings and inspections. 6 Simple count of the capital infrastructure projects at construction s 7 Delays and non-submission of IPIP's by clients 0 Output Cumulative Quarterly 7 As per target 8 Please		construction stage.
 * Please <u>note</u>: This indicator is a process and not a mileston project can be under construction in more than one quarter (i.e. qu 2, 3 and 4). One can thus not add the quarters to calculate the target will thus never be the total of the quarterly targets. a The information comes from IPIP, B5 list, U-Amp and IPMP and m reports compiled based on site meetings and inspections. 6 Simple count of the capital infrastructure projects at construction s Output Cumulative Cumulative As per target Programme Manager: Public Works Infrastructure 	Purpose/importance	Ensures that projects awarded to successful bidders are implemented in
 * Please note: This indicator is a process and not a mileston project can be under construction in more than one quarter (i.e. qu 2, 3 and 4). One can thus not add the quarters to calculate the target – it remains one project that is under construction. The target will thus never be the total of the quarterly targets. The information comes from IPIP, B5 list, U-Amp and IPMP and m reports compiled based on site meetings and inspections. Simple count of the capital infrastructure projects at construction s Delays and non-submission of IPIP's by clients Output Cumulative As per target As per target 		:
project can be under construction in more tran one quarter (i.e. quarter teating and 4). One can thus not add the quarters to calculate the target - it remains one project that is under construction. The target will thus never be the total of the quarterly targets. a The information comes from IPIP, B5 list, U-Amp and IPMP and mreports compiled based on site meetings and inspections. 6 Simple count of the capital infrastructure projects at construction s Delays and non-submission of IPIP's by clients 0 Output Cumulative Cumulative As per target As per target		* Please note: This indicator is a process and not a milestone. The
 a The information comes from IPIP, B5 list, U-Amp and IPMP and m reports compiled based on site meetings and inspections. a The information comes from IPIP, B5 list, U-Amp and IPMP and m reports compiled based on site meetings and inspections. a Simple count of the capital infrastructure projects at construction s Delays and non-submission of IPIP's by clients Cumulative Cumulative As per target As per target 		project can be under construction in more than one quarter (i.e. quarter 1, 2, 3, and 4). One can thus not and the guarters to calculate the annual
 The information comes from IPIP, B5 list, U-Amp and IPMP and m reports compiled based on site meetings and inspections. The information comes from IPIP, B5 list, U-Amp and IPMP and m reports compiled based on site meetings and inspections. Simple count of the capital infrastructure projects at construction s Delays and non-submission of IPIP's by clients Output Cumulative Quarterly Yes As per target Programme Manager: Public Works Infrastructure 		2, 3 and 4). One can must not add me quarters to calculate the annual toract it remains one project that is under construction. The annual
σ		It thus never be the total of the guarterly targets.
σ	Contraction of the second s	
6 Simple count of the capital infrastructure projects at Delays and non-submission of IPIP's by clients Output Cumulative Quarterly Yes As per target Programme Manager: Public Works Infrastructure	source/collection of data	I ne information comes from IPIP, B3 list, U-Amp and IPMP and monthly reports compiled based on site meetings and inspections.
Simple count of the capital infrastructure projects atDelays and non-submission of IPIP's by clientsOutputCumulativeQuarterlyYesAs per targetProgramme Manager: Public Works Infrastructure	Target set 2018/19	9
Delays and non-submission of IPIP's by clients Output Cumulative Quarterly Yes As per target Programme Manager: Public Works Infrastructure	Method of calculation	at
	Data limitation	Delays and non-submission of IPIP's by clients
	Type of indicator	Output
	Calculation type	Cumulative
		Quarterly
	New indicator	Yes
	Desired performance	As per target
	Indicator Responsibility	Programme Manager: Public Works Infrastructure

, tance	Number of capital infrastructure projects completed within the agreed time period - DPW&R projects Identifies the number of capital infrastructure projects which have been
, tance	number of capital infrastructure projects which have been
rtance	completed within the agreed time period (as set out in the contract or letter of award) set for delivery and agreed contract extensions. Completion means when the work as reached the practical completion stage. Practical completion is defined as the stage of completion where the works or a section thereof, as certified by the principal agent is substantially complete and can effectively be used for the purposes intended. Agreed time period takes into account any extension of time and/or variation order as approved by the Head of Department (Accounting Officer).
	To maintain a record of projects completed within the agreed time period, thus measuring efficiency and efficacy in project delivery and project financial management.
Source/collection of data Project files Portfolio of Evidence / Contract	ject files Contract documents or letter of appointment. Contract documents
> >>>	tale ec
Deta limitation Single count	Single count Delays within the contract noried Tabour discurtes and inclement woother
	ביול לכווי מלו ללווילל, ומסכמו מוסלמולט מוס וויללוולוו אלמוולו
Denorting cycle Non-cumulative	Ae
Desired performance As per target	
lity	Programme Manager: Public Works Infrastructure
Indicator 2.3.3 Number of c	Number of cupital infrastructure projects completed within the
	agreed budget - UP W&K projects
Short definition completed within the ag (agreed budget inclu variation orders and add Completion means whe stage. Practical comple the works or a section substantially complete intended.	Identities the number of capital intrastructure projects that have been completed within the agreed budget allocated for the delivery of projects (agreed budget includes budget estimates, adjustments/approved variation orders and additional funding). Completion means when the work as reached the practical completion stage. Practical completion is defined as the stage of completion where the works or a section thereof, as certified by the principal agent is substantially complete and can effectively be used for the purposes intended.
	Agreed budget takes into account any variation order as approved by the Head of Department (Accounting Officer).
Purpose/importance To maintain measuring eff management.	To maintain a record of projects completed within the budget, thus measuring efficiency and efficacy in project delivery and project financial management.
Source/collection of data / Project files	Si

	N
	number of capital minastructure projects completed within the agreed budget - DPW&R projects
Portfolio of Evidence	Contract documents:
	> (Joint Buildings Contractor Committee: predominantly used for
	building construction
	to define civil works)
	▶ PW677 (old contract): signed contract entered into between the
	to ICT projects, the Department participates in the SI
	contracts and in this instance the order issued will serve as
	determinant ot original amount. Where applicable variation order as signed by the Head of
	 Last payment certificate issued when project has reached practical
Target set 2018/19	
Method of calculation	Single count
Data limitation	Delays within the contract period, price fluctuations/increases, re-
Type of indicator	Output
Calculation type	Non-cumulative
Reporting cycle	Quarterly
New indicator	No
Desired performance	As per target.
Indicator	Programme Manager: Public Works Infrastructure
Responsibility	,
Indicator 2.3.4	Number of intrastructure projects unger construction - Cilent Departments' projects
Chart definition	of conital infractulation projects which are
	* Please note: This indicator is a process and not a milestone. The
	project can be under construction in more than one quarter (i.e. quarter
	1, 2, 3 and 4). One can thus not add the quarters to calculate the
	annual target – it remains one project that is under construction. The
	annual target will thus never be the total of the quarterly targets.
Purpose/importance	Ensures that projects awarded to successful bidders are implemented in accordance with tender specifications and time frames
Source/collection of	The information comes from IPIP. B5 list. U-Amp and IPMP and
data	monthly reports compiled based on site meetings and inspections.
Target set 2018/19	39
Method of calculation	Simple count of the capital infrastructure projects at construction
	stage.*
Data limitation	Delays and non-submission of IPIP's by clients
Type of indicator	Output
Calculation type	Cumulative
New indicator	Ves
Desired performance	As per target
Indicator	Programme Manager: Public Works Infrastructure
Responsibility	

Indicator 2.3.5	Number of capital infrastructure projects completed within the agreed
Short definition	Identifies the number of capital infrastructure projects which have been completed within the agreed time period (as set out in the contract or letter of award) set for delivery and agreed contract extensions. Completion means when the work as reached the practical completion stage. Practical completion is defined as the stage of completion where the works or a section thereof, as certified by the principal agent is substantially complete and can effectively be used for the purposes intended. Agreed time period takes into account any extension of time and/or variation order as approved by the Head of Department (Accounting Officer).
Source/collection of data	 Project files
Portfolio of evidence	 Contract documents or letter of appointment. Contract documents may be: Joint Buildings Contractor Committee: predominantly used for
	stion ntract: predominantly used for civil works ntract): signed contract entered into between the contractor
	 Practical completion certification Site possession certificate or site possession meeting minutes where the contract document does not define the start and end date. Where applicable, the approved extension of time and/or variation order
Target set 2018/19	31
Method of calculation Data limitation	Single count Delays within the contract period. Iabour disputes and inclement weather
	conditions.
	Output
Calculation type	Non-cumulative
Reporting cycle New indicator	Quarteny No
Desired performance	Higher performance – more projects being executed and completed within contract period.
Indicator Responsibility	Programme Manager: Public Works Infrastructure
Indicator 2.3.6	Number of capital infrastructure projects completed within the agreed
	budget - Client Depts' projects
Short definition	Identifies the number of capital infrastructure projects that have been completed within the agreed budget allocated for the delivery of projects (agreed budget includes budget estimates, adjustments/approved variation orders and additional funding).
	Completion means when the work as reached the practical completion stage. Practical completion is defined as the stage of completion where the works or a section thereof, as certified by the principal agent is substantially complete and can effectively be used for the purposes intended.
	As stated, agreed budget takes into account any variation order as approved by the Head of Department (Accounting Officer).
Purpose/importance	To maintain a record of projects completed within the budget, thus measuring efficiency and efficacy in project delivery and project financial management.

	والمتركبين المتقام المترقا والم
	agreed budget - Client Depts' projects
Source/collection of data	Project files
Dortfolio of evidence	 Contract documents:
	g construct
	> General Civil Contract: predominantly used for civil works (Anton
	-
	PW677 (old contract): signed contract entered into between the Department and the contractor
	 Where applicable. variation order / extension of scope as signed by
	 Last payment certificate issued when project has reached practical
Target set 2018/19	compretion stage 31
Method of calculation	Singe count
Data limitation	Delays within the contract period, price fluctuations/increases, re-
	measurable items.
Type of indicator	Output
Calculation type Reporting cycle	Non-cumulative
New indicator	No
Desired performance	As per target.
Indicator	Programme Manager: Public Works Infrastructure
Responsibility	
Indicator 2.4.1	led
Short definition	e number of planned maintenance projects aw
	entative/planned maintenance e.g. paintir
	drainage systems, electrical and mechanical services as well as day-to-
	day maintenance such as replacement of light bulbs, fixing of burst pipes,
	fixing of burst geysers etc
	Maintenance is currently planned based on needs identified by users or
	clients as well as physical inspections conducted by District Unices.
Purpose/importance	To ensure that maintenance projects identified in the Infrastructure Project Maintenance Plan were awarded to successful bidders
Source/collection of	 List of planned maintenance projects awarded to successful bidder
Portfolio of evidence	
	 Letters confirming award as issued by the Supply Chain Management
	units
	 Site hand-over certificate
Target set 2018/19	27
Method of calculation	Single count.
Data limitation	Late submission of reports
Type of indicator	
	Nort-currurative
New indicator	Guaiteriy No
Desired performance	As per target
Indicator	Programme Manager: District Operations
Responsibility	Directors responsible for infrastructure functions in each of the 4 Districts

Indicator 2.4.2	Number of planned maintenance projects completed within the agreed
	-
Short definition	Identifies the number of planned maintenance projects which have been completed within the agreed budget allocated for delivery of projects. Agreed budget includes budget estimates, adjustments (e.g. variation orders) and additional funding.
	Maintenance is currently planned based on needs identified by users or clients as well as physical inspections conducted by districts
	Completion means when the work has reached the final completion stage.
	Final completion is defined as the stage of completion where the works is finally completed and signed-off by the Inspector, user/client and the contractor.
Purpose/importance	The importance is to identify the number of projects completed within the agreed budget and to monitor expenditure.
Source/collection of data	 Project Files
Portfolio of evidence	 Final payment certificate co-signed by the contractor &DPW&R, as
	 Contract document e.g. JBCC Contract Approved variation order if applicable. Variation amounts below R500
	2 2
Target set 2018/19 Method of calculation	27 Sindle count
Data limitation	Delays within the contract neriod Jahour disputes and inclement weather
	conditions.
Type of indicator	Output
Calculation type	Non-cumulative
Reporting cycle	Quarterly
New Indicator	
Lesirea periormance Indicator	As per larger Drogramma Managar: District Onerations
Responsibility	Directors responsible for infrastructure functions in each of the 4 Districts
Indicator 2.4.3	Number of planned maintenance projects completed within the agreed
i	contract period
Short definition	Identifies the number of planned/scheduled maintenance projects which
	שונוווו נווס מטופכט נווווס אבווטט אבו וטו טמועכוץ ions.
Purpose/importance	The importance is to ensure that the planned maintenance projects are completed and delivered within the agreed time period.
Source/collection of data	Project Files Section 2 Sect
Portfolio of evidence	 Final completion certificate as co-signed by the inspector (on behalf of the DDW&D) the client and the contractor.
	 The time period is stipulated in the award letter from the SCM unit and in
	the tender document.
	 Hand-over certificate Practical Completion Certificate
Target set 2018/19	27
Method of calculation Data limitation	Single count Delavs within the contract period, labour disputes and inclement weather
	conditions.

ANNUAL PERFORMANCE PLAN 2018/19

ance ance are not the note are not the not the note are not the not	Type of indicator	Output
Quarterly Quarterly As per target No As per target Programme Manager: District Operations Directors responsible for infrastructure functions in each of the 4 Directors responsible for infrastructure functions in each of the 4 Districts Districts Districts Districts Districts Secondance with the mandatory requirements functions Number of immovable assets verified in the late accordance with the mandatory requirements as presons Secondance with the mandatory requirements as presons Number of immovable assets refer to an erven or land parcel. The immovable assets refer to an erven or land parcel. The Departed in accordance with the minimum requirements as presons by National Treasury and disclosed in line with the sector-specific, issued by National Treasury and disclosed in line with the sector-specific, issued by National Treasury and disclosed in line with the sector-specific, issued by National Treasury and disclosed in line with the sector-specific, issued or the immovable asset register and again verified as presons by National Treasury and disclosed in line with the sector-specific, issued or the immovable asset register and again verified as preson by asset register and again verified as presonable of the immovable asset register and again verified in the line state-owned a different laws and legislation where and again verified as presonable of the purpose as buildings and and with the sector-specific, issued of the immovable Asset Register and again verified of the immovable asset register and again verified of the immovable Asset R	Calculation type	Non-cumulative
No As per target. Programme Manager: District Operations Districts Districts Districts Districts Number of immovable assets verified in the Immovable assets with the mandatory requirement of immovable assets verified in the Immovable assets reprovince incluses with the mandatory requirement of accordance with the mandatory requirements of National Treasury In the immovable assets refer to an erven or land parcel. The Department should ensure accurate records and administratian all state-owned facilities with the monovable asset register shout vested, non-vested, deemed and siclosed in line with the sector-specific issued by National Treasury. Adherence to minimum requirements is measured in accordance by National Treasury. Adherence to minimum requirements as measured in accordance by National Treasury. Adherence to minimum requirements is measured in accordance by National Treasury. Adherence to minimum requirements as presention forms completed afterphysical verification words as defined for the immovable asset register and again verified in the thermovable asset register and accounting for state owned a defined for this purpose as buildings and	Reporting cycle	Quarterly
As per target Programme Manager: District Operations Districts Programme Manager: District Operations Districts Districts Programme Manager: District Operations Districts Programme Manager: District Operations Districts Programme Manager: District Operations Programme Management Should ensure accurate records and administrati The Department should ensure accurate records and administrati all state-owned facilities within the North West Province visitions and hospitals situated on non-state land. This register should vested, non-vested, non-vested, duaterphyby mean vested, non-vested, non-vested, province all state-owned facilities with the minimum requirements as prescopic signed-officities egister and again verified signed-off by the Director: Strategic Asset Management. Adherence to minimum requiremen	New indicator	No
Display Programme Manager. District Operations Title 2.5.1 Programme Manager. District Operations Title 2.5.1 Number of immovable assets verified in the Immovable Age of the anadatory requirements of National Treasury. Inition To indentify the number of immovable assets verified in the I/b accordance with the mandatory requirements of National Treasury. Inition To indentify the number of immovable assets verified in the I/b accordance with the North West Province incluses the immovable assets refer to an erven or land parcel. Inition The immovable assets refer to an erven or land parcel. Inition The immovable assets refer to an erven or land parcel. Inition The immovable assets refer to an erven or land parcel. Inition The immovable asset register should resolute as the province incluse province incluse province incluse province incluses in the province incluses in the province incluses in the province incluses in the province incluses province incluses in the provincluse in the province incluses in the province incl	Desired performance	As per target
ator Title 2.5.1 Number of Immovable assets verified in the Notin Viet Treasury Idefinition To identify the number of immovable assets verified in the Notin Viet Treasury In original Treasury The immovable assets refer to an erven or land parcel. The immovable assets refer to an erven or land parcel. The immovable assets refer to an erven or land parcel. The immovable assets refer to an erven or land parcel. The immovable assets refer and sonith the North West Province incling vested, non-vested, deemed and state domestic facilities e.g. sch clonge and barrel situated on any state and any memory prepared in accordance with the minimum requirements as prescription vested, non-vested, deemed and state domestic facilities e.g. sch clonge and any and disclosed in line with the sector-specific issued by National Treasury. Adherence to minimum requirements is measured in accordance population of the requirements is measured in accordance population of the requirements are verified quartery by mean verification forms completed afterphysical verification where after captured on the immovable asset register and bagin verified any erified on the immovable asset register and bagin verified on the immovable asset register and again verified and any erified on the immovable asset register and again verified on the immovable asset register and again verified on the immovable asset register and again verified on the immovable asset register and action to the requirement and action to the requirement and action to the required dingrants or clonge act	Indicator Responsibility	Programme Manager: District Operations Directors responsible for infrastructure functions in each of the 4 Districts
Indicative Internation It definition To identify the number of immovable assets verified in the late immovable assets refer to an erven or land parcet. The Department should ensure accurate records and administrati a facilities exity in the minimum requirements of National Treasury and disclosed in line with the sector-specific issued by National Treasury and disclosed in line with the sector-specific issued by National Treasury and disclosed in line with the sector-specific issued by National Treasury and disclosed in line with the sector-specific issued by National Treasury and disclosed in line with the sector-specific issued by National Treasury. Adherence to minimum requirements is measured in accordance population of the required fact physical verification where-after captured on the immovable asset register and accounting for state owned a defined for this purpose as buildings and land but excluding other infrastructure governed by different laws and legislation e.g. infrastructure Ose/Importance Consortion consolings and land but excluding other infrastructure Ose/Importance Consortion consolings and land but excluding other infrastructure Ose/Importance Consortion consoling consoling for state owned a defined for this purpose as buildings and land but excluding other infrastructure Ose/Importance Consortion consoling c	Indicator Title 2.5.1	verified in the Immovable Ass the mandatory requirements
t definition To identify the number of immovable assets verified in the la accordance with the mandatory requirements of National Trea The immovable assets refer to an even or land parcel. The Department should ensure accurate records and administrati all state-owned facilities within the North West Province incluses and non-vested of deemed of and state domestic facilities e.g. sch christs and non-vested in accordance with the minimum requirements as prescense and non-vested in accordance with the minimum requirements as prescense and non-vested in accordance with the minimum requirements as prescense and non-vested in accordance with the minimum requirements as prescense opulation of the required fields of the immovable asset register and again verified signated-off by the Director: Strategic Asset Management. orselimportance To ensure proper management and accounting for state owned a signed-off by the Director: Strategic Asset Management. orselimportance To menue proper management and accounting other infrastructure. cercollection of Fundon and state downed a distribution e.g. cercollection of Contrastes and vesting data cilio of evidence Contrastes cintrastructure Contrastes		
The immovable assets refer to an erven or hadronal Treated in the immovable assets refer to an erven or land parcel. The immovable assets refer to an erven or land parcel. The Department should ensure accurate records and administrati all state-owned facilities within the North West Province inclusted in state-owned facilities within the minimum requirements as praced province in the minimum requirements is measured in accordance with the minimum requirements as preserved in accordance with the minimum requirements as preserved in secondance propertied fields of the immovable asset register and again verified signed-off by the Director: Strategic Asset Management. Adherence to minimum requirements is measured in accordance population of the required fields of the immovable asset register and again verified signed-off by the Director: Strategic Asset Management. Adherence on the immovable asset register and again verified signed-off by the Director: Strategic Asset Management. Adherence on the immovable asset register and again verified signed-off by the Director: Strategic Asset Management. Accuracyand completeness are verified quarterly by mean verification the structure governed by different laws and legislation e.g. infrastructure governed by different laws and legislation e.g. infrastructure governed by different laws and vesting data Collection of Immovable Asset Register Collo of evidence Immovable Asset Reg	Short definition	To identify the number of immovable assets verified in the IAR in
The Department should ensure accurate records and administrati all state-owned facilities within the North West Province incluses etg. sch vested, non-vested, facilities within the North West Province incluses and hospitals situated on non-state land. This register shou vested, non-vested, naccordance with the minimum requirements as presor prepared in accordance with the minimum requirements as presor by National Treasury and disclosed in line with the sector-specific issued by National Treasury and disclosed in line with the sector-specific issued by National Treasury and disclosed in line with the sector-specific issued by National Treasury and disclosed in line with the sector-specific issued by National Treasury Adherence to minimum requirements is measured in accordance publicities of the required fields of the immovable asset register and again verified signed-off by the Director: Strategic Asset Management. orsput red on the immovable Asset Register correcordance defined for this purpose as buildings and land but excluding other infrastructure governed by different laws and legislation e.g. infrastructure Surveyor General diagrams colloction of Valuation Rolls colloc of evolutions Surveyor General diagrams colloc of evolutins		accordance with the mandatory requirements of National Treasury. The immovable assets refer to an erven or land parcel.
 an succover damage with the minimum ure your west from an succover damage with the minimum requirements as press by National Treasury and disclosed in line with the sector-specific isued by National Treasury and disclosed in line with the sector-specific isued by National Treasury and disclosed in line with the sector-specific isued by National Treasury and disclosed in line with the sector-specific is used by National Treasury and disclosed in line with the sector-specific is used by National Treasury and disclosed in line with the sector-specific is used by National Treasury and disclosed in line with the sector-specific is used of the reactine appulation of the required fields of the immovable asset register and again verified appulation where after appured on the immovable asset register and again verified signed-off by the Director: Strategic Asset Management. OseNimportance To ensure proper management and accounting for state owned a defined for this purpose as buildings and legislation e.g. infrastructure. Orensure Application reports and vesting data Celcollection of Consolition of and state owned as a defined for this purpose Consolition of a different laws and legislation e.g. Deciso State downloads Celcollection of Celcollection of /ul>		The Department should ensure accurate records and administration of
cinics and nospitals situated on non-state land. This register shou prepared in accordance with the minimum requirements as prescoprespecific, issued by National Treasury. Adherence to minimum requirements is measured in accordance by National Treasury and disclosed in line with the sector-specific, issued by National Treasury. Adherence to minimum requirements is measured in accordance population of the required fields of the immovable asset register and again verified signed-off by the Director: Strategic Asset Management. Adherence to minimum requirements is measured in accordance population of the required afterphysical verification where-after captured on the immovable asset register and again verified signed-off by the Director: Strategic Asset Management. Adherence to minimum requirements is measured in accordance population forms completed afterphysical verification where-after captured on the immovable asset register and again verified signed-off by the Director: Strategic Asset Management. Adherence to minimum requirements is measured in accordance population forms completed afterphysical verification e.g. infrastructure governed by different laws and legislation e.g. infrastructure. Colloction of Munovable Asset Register U-AMPS U		
by National Treasury and disclosed in line with the sector-specific issued by National Treasury. Adherence to minimum requirements is measured in accordance population of the required fields of the immovable asset reg Accuracyand completeness are verified quarterly by mean verification forms completed afterphysical verification where-after aptured on the immovable asset register and again verified signed-off by the Director: Strategic Asset Management. orse/importance To ensure proper management and accounting for state owned a defined for this purpose as buildings and land but excluding other infrastructure oreclolection of infrastructure Vermed alignment. oreclolection of infrastructure Surveyor General diagrams or GIS of of evidence of of calculation filmation of of calculation filmation of of calculation follo of evidence of of calculation follo of evidence of of calculation <t< th=""><th></th><th>clinics and nospitals situated on non-state land. This register should be prepared in accordance with the minimum requirements as prescribed</th></t<>		clinics and nospitals situated on non-state land. This register should be prepared in accordance with the minimum requirements as prescribed
Adherence to minimum requirements is measured in accordance population of the required fields of the immovable asset reg Accuracyand completeness are verified quarterly by mean verification forms completeness are verified quarterly by appund signed-off by the Director: Stategic Asset Management. Accuracyand completeness are verified quarterly by appund signed-off by the Director: Stategic Asset Management. Ose/importance To ensure proper management and accounting for state owned a defined for this purpose as buildings and land bit excluding other infrastructure governed by different laws and legislation e.g. infrastructure. Celcollection of C mmovable Asset Register V Datastructure. C unovable Asset Register Celcollection of Valuation Rolls V Valuation Rolls S urveyor General diagrams V Valuation Rolls Valuation reports and vesting data Oflo of evidence Immovable Asset Register V Physical desktop verification reports and vesting data Oflo of evidence Immovable Asset Register V Verification forms Verification forms et set 2018/19 4 431 old of calculation Inmitation Imitation Duput Imitation Output Imitation Non-cumulative Imitation		by National Treasury and disclosed in line with the sector-specific guide issued by National Treasury.
population of the required fields of the immovable asset register and again verification where-after captured on the immovable asset register and again verification where-after signed-off by the Director: Strategic Asset Management. ose/importance To ensure proper management and accounting for state owned a gigned-off by the Director: Strategic Asset Management. ose/importance To ensure proper management and accounting for state owned a defined for this purpose as buildings and land but excluding other infrastructure. ose/importance To ensure proper management and accounting for state owned a defined for this purpose as buildings and land but excluding other infrastructure. ose/importance To ensure proper management and accounting for state owned a defined for this purpose as buildings and land but excluding other infrastructure. ose/importance To movable Asset Register of colloction of V movable Asset Register of of colloction of U-JAMPS of of colloc of ewice downloads V aluation Rolls of of colloc of ewice downloads V aluation Rolls of of colloc of ewice downloads V aluation Rolls of of calculation Single count limitation Immovable Asset Register of of calculation Single count limitation Non-cumulative of of calculation Non-cumulative		Adherence to minimum requirements is measured in accordance with
Accuracyang competeness are vermed quartery by mean verification forms completed afterphysical verification where-after capture of by the Director: Strategic Asset Management. ose/importance To ensure proper management and accounting for state owned a signed-off by the Director: Strategic Asset Management. ose/importance To ensure proper management and accounting for state owned a defined for this purpose as buildings and land but excluding other infrastructure. cose/importance To ensure proper management and accounting for state owned a defined for this purpose as buildings and land but excluding other infrastructure. cose/importance To ensure proper management and accounting for state owned a defined for this purpose as buildings and land but excluding other infrastructure. cose/importance To ensure proper management and accounting for state owned a defined for this purpose as buildings and land but excluding other infrastructure. cose/importance To movable Asset Register cose/importance Valuation Rolls cose/importance Valuation Rolls cose/importance Valuation Rolls cose/importance Valuation Rolls cose Valu		fields of the immovable asset regist
captured on the immovable asset register and again verified signed-off by the Director: Strategic Asset Management. ose/importance To ensure proper management and accounting for state owned a defined for this purpose as buildings and land but excluding other infrastructure. ose/importance To ensure proper management and accounting for state owned a defined for this purpose as buildings and land but excluding other infrastructure. ce/collection of mmovable Asset Register valuation Rolls 		Accuracyand completeness are verified quarterly by means of verification forms completed afterphysical verification where-after it is
ose/importance To ensure proper management and accounting for state owned a defined for this purpose as buildings and land but excluding other infrastructure. ce/collection of 		captured on the immovable asset register and again verified and signed-off by the Director: Strategic Asset Management.
defined for this purpose as buildings and land but excluding other infrastructure infrastructure governed by different laws and legislation e.g. infrastructure. infrastructure. ce/collection of Immovable Asset Register Surveyor General diagrams Surveyor General diagrams Valuation Rolls U-AMPS U-AMPS U-AMPS U-AMPS Immovable Asset Register Collo of evidence Immovable Asset Register Verification forms Verification forms Verification forms Verification forms Od of calculation Single count Ilmitation Indicator Output Non-cumulative Mon-cumulative Monereet Immovable Asset Management and Fa Monereiton	Purpose/importance	To ensure proper management and accounting for state owned assets
ce/collection of infrastructure. ce/collection of i Immovable Asset Register ce/collection of i Immovable Asset Register ce/collection of i Immovable Asset Register cerce/collection of v Immovable Asset Register cerce/collection of v Valuation Rolls cerce/collection of evidence v U-AMPS cerce/collection of evidence v Iumovable Asset Register cerce/collection of evidence v Immovable Asset Register cerce/collection forms v Verification forms et set 2018/19 4 431 cod of calculation Single count limitation Incorrect Immovable Asset Register of indicator Output ulation type Non-cumulative or indicator No red performance As per target cator Programme Manager: Immovable Asset Management and Fa		defined for this purpose as buildings and land but excluding other fixed
cer(collection of Immovable Asset Register Deeds Office downloads Surveyor General diagrams Surveyor General diagrams Valuation Rolls C U-AMPS Valuation Rolls C ID-AMPS Valuation forms Valuation formation forms Valuation form Valuation forms V		טטעפוווכט טע מווטרטוון ומאיט מווט וכטוטועיט כיט.
• Deeds Office downloads • Surveyor General diagrams • Surveyor General diagrams • Surveyor General diagrams • Valuation Rolls • U-AMPS • U-AMPS • CIS • U-AMPS • OL-MPS • N-AMPS • CIS • Novable Asset Register • Verification forms • Verification forms • Verification forms • Verification forms • Of of calculation Single count Imitation Incorrect Immovable Asset Register • Of indicator Output Intertor Intitation Intertor • Output Intertor • Output Interorect Immovable Asset Register	Source/collection of	Immovable Asset Register
 Surveyor General diagrams Valuation Rolls Valuation Rolls Valuation Rolls Valuation Rolls U-AMPS U-AMPS U-AMPS U-AMPS Valuation Rolls Roll <li< th=""><th>data</th><th> Deeds Office downloads </th></li<>	data	 Deeds Office downloads
 valuation Notes C GIS V U-AMPS U-AMPS U-AMPS U-AMPS U-AMPS V Physical desktop verification reports and vesting data Physical desktop verification reports and vesting data V Peeds Office downloads V Verification forms V Usingle count A 431 A 431 A 431 A 431 A 131 A		 Surveyor General diagrams Valuation Date
 U-AMPS Physical desktop verification reports and vesting data Physical desktop verification reports and vesting data Immovable Asset Register Verification forms Verification form Verification		
 Physical desktop verification reports and vesting data Immovable Asset Register Verification forms Verification forms A 431 Verification forms Verification /ul>		 U-AMPS U-AMPS
ence Immovable Asset Kegister Deeds Office downloads Verification forms Verification forms Verification forms Incorrect Immovable Asset Register Incorrect Immovable Asset Register Non-cumulative Annually Non-cumulative Annually No As per target Programme Manager: Immovable Asset Management and Operations Operations Immovable Asset Immovable Asset Management and Operations Immovable Asset Immovable Asset Management and Immovable Asset Manageme		
 Verification forms Verification Verification Verification 	Portfolio of evidence	
9 4 431 ation Single count T Dutput r Output r Non-cumulative Annually No ance As per target As per target Imovable Asset Management and Operations		 Verification forms
ationSingle countrIncorrect Immovable Asset RegisterrOutputrNon-cumulativeAnnuallyImmovable Asset RegisterAnnuallyImmovable Asset RegisterAnnuallyImmovable Asset RegisteranceAs per targetProgramme Manager: Immovable Asset Management and Operations	Target set 2018/19	4 431
Incorrect Immovable Asset Register Output Non-cumulative Annually Incorrect Immovable Asset Register Annually Incorrect Immovable Asset Management and Operations	Method of calculation	Single count
Output Non-cumulative Annually Annually Annually Annually Brogramme Manager: Immovable Asset Management and Operations	Data limitation	Incorrect Immovable Asset Register
Non-cumulative Annually Annually No ance As per target Programme Manager: Immovable Asset Management and Operations	I ype of indicator	Output
Annually No As per target Programme Manager: Immovable Asset Management and Operations	Calculation type	Non-cumulative
As per target Programme Manager: Immovable Asset Management and Operations	Reporting cycle	Annually
Programme Manager: Immovable Asset Management and Operations	New Indicator	NO As partarrat
ibility Operations	Indicator	Manager: Immovable Asset Management and
	Responsibility	

ANNUAL PERFORMANCE PLAN 2018/19

Indicator 2.6.1	Number of condition assessments conducted on state-owned
Short definition	Identifies the specific conditions of buildings and their categories. The categories are as follows: C1 = very poor, C2 = poor, C3 = fair, C4= good and C5= excellent.
	The outcomes of the condition assessments in turn inform maintenance prioritization.
Purpose/importance	To ensure that all provincially-owned buildings are in a functional condition to enable service delivery and to comply with GIAMA and OHSA.
Source/collection of data	 Immovable Asset Register
Portfolio of evidence	 Final condition assessment reports as issued by the service provider Physical verification reports / completed condition assessments reports
Target set 2018/19	06
Method of calculation	Single count
Data limitation	Lack of resources
Type of indicator	Output
Calculation type	Non-cumulative
Reporting cycle	Annually
New indicator	No
Desired performance	As per target
Indicator Responsibility	Programme Manager: Immovable Asset Management and Facility Operations

ш	
~	
5	
5	
ă	
IR	
Ĕ	
4	
2	
Щ	
Ζ	
E	
Ř	
S	
5 S	
Ž	
≤	
L L	
5	
က	
ų	
Ę	
2	
2	
Q	
Ô	
Ř	
٩	

Indicator 3.1.1	Number of kilometres of surfaced roads visually assessed as per
	the applicable TMH Manual
Short definition	
	To determine road conditions, in accordance with TWH 12 (Technical Manual for Highways, which deals with the visual condition assessment
	OI SUITACEU TOAUS). The minimum in to proving that the national is approved in andor for
Purpose/Importance	The purpose is to ensure that the network is assessed in order for RAMS data to be used to manage the provincial road network by
	he follo
	 Road condition
	 Koad signs & road markings' condition
	 Koad utilization Maintenance programme
Source/collection of	RAMS condition assessment report which indicates the total number of
data	kilometres assessed by means of traffic counts and visual assessment.
Portfolio of evidence	RAMS report
Target set 2018/19	5 253km
Method of calculation	Single count
Data limitation	Late submission of information
Type of indicator	Output
Calculation type	Non-cumulative
Reporting cycle	Annually
New indicator	No
Desired performance	As per target
Indicator	Programme Manager: Transport Infrastructure
Responsibility	
Indicator 3.1.2	Number of kilometres of gravel roads assessed as per the
Chart dofinition	
	determines une munitione or moniteries or graver roads assessed to determine road conditions in accordance with TMH 0 (Technical
	wave which deals with visual condition asse
	mandar to mignways, winch acais with visual condition assessment of gravel roads).
Purnose/importance	The number is to ensure that the network is assessed in order for
	to be used to manage the provincial road network
	ining the follo
	 Road condition
	 Structures' condition
	 Road signs & road markings' condition
	 Road utilization
	 Maintenance programme
Source/collection of	RAMS condition assessment report which indicates the total number of
Uala Dortfolio of evidence	Kiloliteties assessed by itteatis of traffic counts and visual assessifient. PAMA report
Target set 2018/19	14 530km
Method of calculation	Single count
Data limitation	Late submission of information
Type of indicator	Output
Calculation type	Non-cumulative
Reporting cycle	Annually
New indicator	No
Desired performance	As per target
Indicator Decrease ibility	Programme Manager: Transport Infrastructure
Responsibility	

ANNUAL PERFORMANCE PLAN 2018/19

Indicator 3.1.3	Timely launch of the Provincial Roads Agency
Short definition	Identifies the date on which the Provincial Roads Agency will be launched.
Purpose/importance	The purpose is to ensure the launch and operationalization of the Provincial Roads Agency in response to provincial policy directives in this regard. This Agency will manage the planning, design, construction and maintenance of roads for which it is responsible.
Source/collection of data	Signed submission by the Programme Manager: Transport Infrastructure confirming the readiness to launch in June 2018.
Portfolio of evidence	Signed submission by the Programme Manager: Transport Infrastructure confirming the readiness to launch in June 2018.
Target set 2018/19	June 2018
Method of calculation	Single count
Uata limitation Type of indicator	Late submission of information Output
Calculation type	Non-cumulative
Reporting cycle	Annually
New indicator	Yes
Desired performance	As per target
Indicator Responsibility	Programme Manager: Transport Intrastructure
Indicator 3.2.1	Number of bridges constructed
Short definition	Identifies the number of bridges in the construction process (where
	structures (bridges and major culverts) to a required level. This
	Includes bridges that are newly constructed, re-constructed, replaced
	work/constructions activities on existing structures.
Purpose/importance	To improve functionality and create new/additional facilities for road
Source/collection of	users. Project files
data	
Portfolio of evidence	
	 Signed Site meetings minutes Sito handows research / continues
	 Site handver reports / centificates Final completion certificates where project reached completion in
	the reporting period
Target set 2018/19 Method of calculation	2 Single count
Data limitation	Lato cubmission or cubmission of inconurate information from outpund
	Late submission of submission of maccurate mormation from external sources
Type of indicator	Output
Calculation type	Non-cumulative
Reporting cycle	Annually
New indicator	No
Desired performance	As per target
Indicator Responsibility	Programme Manager: Transport Intrastructure
(

Indicator 2 2 2	Minister of building under a second
Short definition	Identifies the number of bridges where repairs are undertaken in
	order to maintain the condition of all structures (bridges and major culverts).
Purpose/importance	To improve functionality and safety on all provincial roads.
Source/collection of	 Payment certificates Site handows reports / certificates
uala	
	 Final completion certificates where project reached completion in the reporting period
Target set 2018/19	
Method of calculation	
Data limitation	Late submission or submission of inaccurate information from data
Type of indicator	outout
Calculation type	Non-cumulative
Reporting cycle	Quarterly
New indicator	No
Indicator	As per target Programme Manager: Transport Infrastructure
Responsibility	
Indicator 3.2.3	Number of kilometresof gravel roads upgraded to surfaced
Short dofinition	Identifies the total number of kilometres of road that was unaraded
	from a gravel standard to a surfaced road. Surfaced roads are
	defined to mean surfaces such as blacktop, block paving or concrete.
Purpose/importance	To improve capacity, functionality, safety and reduce long-term maintenance costs on high traffic volume gravel roads.
Source/collection of	B5 List
data	 Site Handover reports / Certificates Contract Documents
π Portfolio of evidence	✓ Signed certificates of practical completion (i.e. at end of project.
	ہ اور
	completion certificate will be issued in the year in which the project was completed)
	 Signed site meetings minutes
	 Payment certificates Socies Continued
Target set 2018/19	
Method of calculation	The second secon
	 Square metres constructed divided by road width, or
Data limitation	Measured length along the centre line Action of data and/or moor quality, or incontrate data
Type of indicator	
Calculation type	Non-cumulative
Reporting cycle	Quarterly
New indicator	Νο
Desired performance	As per target
Indicator Reenoneihility	Programme Manager: Transport Infrastructure

ANNUAL PERFORMANCE PLAN 2018/19

Indicator 0.0.1	Number of course motors of curfaced reads whehilitated
Short definition	Identifies the total number of square meters of surfaced roads
	Rehabilitated is defined as a recons
Purpose/importance	To improve capacity, functionality, safety and reduce long-term maintenance costs on high traffic volume gravel roads.
Source/collection of data	 ✓ B5 List ✓ Site Handover reports ✓ Contract Documents
Portfolio of evidence	 Signed certificates of practical completion (i.e. at end of project. It should be noted that for multivear projects the practical
	tion certificate will be issued in the year in w
	 project was completed) Signed progress reports
	 signed site meetings minutes Pavment certificates
Target set 2018/19	50000sq m
Method of calculation	Single count Shortage of resources e or dvsfunctional RAMS
Type of indicator	Output
Calculation type	Non-cumulative
Reporting cycle	Quarterly
New indicator	No
Desired performance	As per target
Indicator Responsibility	Programme Manager: Transport Infrastructure
Indicator 3.3.2	Number of square meters of surfaced roads resealed
Short definition	Identifies the number of square meters of surfaced resealed, with resealed defined as the application of a hituminous seal including
	defined as the application of a bitaninous e to a surfaced road in square metres.
Purpose/importance	Preventative maintenance to increase the lifespan of the road
Source/collection of	 Signed certificates of practical completion (i.e. at end of project. It
data	should be noted that for multiyear projects the practical
	cumplement centilicate will be issued in the year willon the project was completed)
	 Signed progress reports
	 Signed site meetings minutes Payment certificates
Portfolio of evidence	
	 Site handover reports / Certificate
	 Contract Documents Sectional completion certificates (that would verify annual
	performance on multi-vear projects)
Target set 2018/19	450 000sq m
Method of calculation	Single count
Data limitation	Late submission of data and/or poor quality or inaccurate data
Type of indicator	Output
Calculation type	Non-cumulative
New indicator	ualteriy No
Desired performance	As per target
Indicator Becacocibility	Programme Manager: Transport Infrastructure
Kesponsibility	

Short definitionIdentifies the gravelled refer compact and cPurpose/importanceTo effect repaPurpose/importanceTo effect repaPurpose/importanceCreating opCource/collection ofCreating opSource/collection ofColly plant rdataCreating opSource/collection ofColly plant rBata limitationColly plant rData limitationColly plant rType of findicatorCulputType of indicatorOutputCalculationCalculationType of indicatorNoDesired performanceAs per targetIndicatorDirectors respResponsibilityDirectors respDistrictsDistricts	Identifies the total number of kilometres of gravel roads with re- gravelled referring to activities on unpaved roads that include rip, re- compact and cross-section reforming. To effect repairs in order to improve the safety and serviceability of roads thereby:
ose/importance ce/collection of folio of evidence et set 2018/19 nod of calculation limitation s of indicator ulation type orting cycle indicator red performance ator sonsibility	ct repairs in order to improve the safety and serviceability of nereby: easing opportunities for growth and jobs easing access to safe and efficient transport eloping integrated and sustainable human settlements instreaming sustainability and optimising resource-use iency it growth and development in rural areas plant return forms
ce/collection of folio of evidence folio of evidence et set 2018/19 77 od of calculation 77 nod of calculation 2in imitation 0u et set 2018/19 77 of indicator 0u ulation type 0u orting cycle Qu indicator No red performance As cator Prc onsibility Dir	· plant return forms
	alant ration form - Old form
	Dally plant return forms - Coll form Signed monthly report as prepared by the District Office and as signed by the District Director
e	Late submission of data and/or poor quality or inaccurate data
auce	-
mance	Non-cumulative
mance	λι
ibility	target
	Programme Manager: District Operations Directors responsible for infrastructure functions in each of the 4
Indicator 3 3 4 Number	Number of source of blackton natching
Short definition Identifie: which is "Pluggin excluded	Identifies the total number of square metres of roads repaired/patched which is defined as a base repair and surfacing on a surfaced road. "Plugging" of potholes are considered to be a temporary action and is excluded from this indicator.
Purpose/importance Repairs Prevents rehabilit	Repairs to improve serviceability and safety of surfaced roads. Preventative maintenance to increase the lifespan of a road before rehabilitation is required
Source/collection of V Proje data	Project Plan
< <	Daily plant return forms - CS1 Signed monthly report as prepared by the District Office and as signed by the District Director
Target set 2018/19 64 028sq m	m
ulation	ount ····································
Type of indicator Output	Late submission of data and/or poor quality or inaccurate data
	nulative
шапсе	Manager: District Operations
Responsibility Director: Districts	Directors responsible for infrastructure functions in each of the 4 Districts

Indicator 3.3.5	Number of kilometres of gravel roads bladed
Short definition	Identifies the total number of kilometres of gravel roads bladed by means of grader, i.e. reshaping of existing top wearing course (top layer) of an existing gravel road.
Purpose/importance	To improve the capacity, safety and riding quality of gravel roads.
Source/collection of data	Project Plan/ Maintenance Plan
Portfolio of Evidence	 ✓ Daily plant return forms - CS1 form ✓ Signed monthly report as prepared by the District Office and as signed by the District Director
Method of calculation	Single count
Target set 2018/19	46 987 km
Method of calculation	Late submission of data and/or poor quality or inaccurate data
Data limitation	Output
Type of indicator	Non-cumulative
Calculation type	Quarterly
Reporting cycle	As per target
New indicator	No
Desired performance	As per target
Indicator Responsibility	Programme Manager: District Operations Directors responsible for infrastructure functions in each of the 4 Districts

PROGRAMME 4: COMMUNITY-BASED PROGRAMME

Indicator 4.1.1	Number of EPWP work opportunities created by the DPW&R (Public Works sector)
Short definition	Identifies the total of work opportunities (any period of paid employment that is project-bound i.e. the period of employment is dependent upon the duration of the project) created by the DPW&R in the Public Works sector through its line-functions.
	1 work opportunity = paid work created for an individual on any project with a job creation/EPWP component for any period of time. The same individual can be employed on one project after another and each period of employment will be counted as a work opportunity.
Purpose/importance	To maximize opportunities for labor-intensive methods to be applied in the construction, maintenance and other projects with the purpose of creating job opportunities for unskilled and/or unemployed persons.
Source/collection of data	 EPWP Annexure Reports
Portfolio of evidence	 Employment Contract List of beneficiaries as drawn from the EPWP Integrated Reporting System) (IRS) (persons employed in projects) Attendance registers that are signed daily by beneficiaries at their unchance registers that are signed daily by beneficiaries at
Target set 2018/19	1 500
Method of calculation	Single count
Data limitations	Misalignment of reporting timelines between Provincial Treasury and the EPWP Reporting System.
Type of indicator	Output
Calculation type	Non-cumulative
Reporting cycle	Quarterly
New Indicator Desired performance	No As per tarriet
Indicator responsibility	Programme Manager: Community-Based Programme
Indicator 4.1.2	Number of Full-time Equivalents (FTEs) created by the DPW&R (Public Works sector)
Short Definition	Total number of person days worked divided by the total of 230 working days in a year. This identifies the FTEs created by the
Purpose/ Importance	To maximize opportunities for labor-intensive methods to be
	applied in the construction, maintenance and other projects with the purpose of creating job opportunities for unskilled and/or unemployed persons.
Source/collection of data	 EPWP Annexure Reports
Portfolio of evidence	 Payment summary claims Confirmation letter issued by the Community-Based Programme (EPWP) unit - this letter confirms the FTEs based on the calculation as stated in the definition

ANNUAL PERFORMANCE PLAN 2018/19

Induction Runting of reporting time current cu	Indicator 1 1 0	Niimbar of Eiill fime Eaniivalanta /ETEa) arratad hii tha DDM8 D
3 709 Singe count Misalignment of reporting system. Outcome Outcome Cumulative As per target Programme Manager: Community-Based Programme Programme Manager: Community-Based Programme Programme Manager: Communities created by the DPWS Number of EPWP work opportunities (any period of employment that is project-bound i.e. the period of employment that is project-bound i.e. the period of employment that a job creation/EPWP component for any period of the project stream and dependent upon the duration of the project) created by the DPWS Identifies the total of employment will be counted as a opportunity. 1 work opportunity 2 maximize opportunities for labor-intensive methods to unskilled a unemployed persons. Y EPWP Annexure Reports C Employment Contract C Employment Contract C EPWP Annexure Reports C Employment Contract C EPWP Reporting System. Single count		Runned Of Functime Equivalents (Files) dealed by the DE Way (Public Works sector)
Singe count Misalignment of reporting system. Inte EPWP Reporting System. Outcome Cumulative Outcome Cumulative As per target Pas per target Pas per target Programme Manager. Community-Based Programme Pas per target Pas per target Pas per target Pas per target Reprover that is project-bound is. the period of employme dependent upon the duration of the project networks the target Intel Transport Infrastructure sector Intergive at the construction, maint	Target set 2018/19	3 709
Misalignment of reporting timelines between Provincial Treasury the EPWP Reporting System. Outcome Cumulative Cumulative Cumulative Cumulative Cumulative Cumulative Cumulative As per target Programme Manager: Community-Based Programme As per target Programme Manager: Community-Based Programme Antipue of EPWP work opportunities can period of the state total of work opportunities (any period of dentifies the total of work component for any period of the Transport Infrastructure sector Infrastructure sector denetifies the total of work created for an individual or project with a job creation/EPWP component for any period of the same individual can be employed on one project after an- and each period of employment will be counted as a opportunity. To maximize opportunities for labor-intensive methods to apportunity. To maximize opportunities for labor-intensive methods to apportunity. To maximize opportunities for labor-intensive methods to apportunity. To maximize opportunities for unskilled a unemployed persons. C EPWP Annexure Reports A List of beneficiaries as drawn from the EPWP Integrated Reporting System. Dutput Misalignment of reporting System. Output Non-cumulative As per farget A per farget	Method of calculation	Singe count
Outcome Outcome Cumulative Ouarterly No Quarterly As per target Outanterly Programme Manager: Community-Based Programme Quarterly No As per target Repertance Annager: Community-Based Programme Programme Manager: Community-Based by the DPW8 Itentifies the total of work opportunities created by the DPW8 Itentifies the total of work copportunities (any period of employme dependent upon the duration of the project) created by the DPW8 Itensport Infrastructure sector) I work opportunity = paid work created for an individual on project with a job creation/EPWP component for any period of the stoped an individual can be employed on one project after an and each period of the some individual can be employed on one project after an and each period of the some individual can be employed on one project after an and opportunity. To maximize opportunities for labor-intensive methods to unemployed persons. EPWP Annexure Reports EPWP Annexure Reports EPWP Annexure Reports EPWP Annexure Reports Elst of beneficiaries as drawn from the EPWP Integrated Republications. B 500 Single count Missilignment of reporting System. Output Non-cumulative A periarget A periarget A periarget 	Data limitations	Misalignment of reporting timelines between Provincial Treasury and the EPWP Reporting System.
Cumulative Cumulative No As per target Programme Manager: Community-Based Programme Programme Variation Programme Manager: Community-Based Programme Identifies the total of work opportunities (any period of employme dependent upon the duration of the project) created by the DPWS (transport Infrastructure sector through its line-functions. 1 work opportunity = paid work created for an individual on project with a job creation/EPWP component for any period of the same individual can be employed on one project after an and each period of the same individual can be employed on one project after an and each period of the same individual can be employed on one project after an and each period of the same individual can be employed on one project after an and each period of the same individual can be employed on one project after an and poportunity. To maximize opportunities for labor-intensive methods the puppied in the construction, maintenance and other projects with pupped in the construction, maintenance and other projects with puppied in the construction, maintenance and other projects with puppied in the construction. C Environment for the EPWP Integrated Reporting System (IRS) (persons employed in projects) Missignmentt of reporting System. Mon-c	Type of indicator	Outcome
Quarterly Quarterly No As per target As per target As per target As per target As per target Programme Manager: Community-Based Programme As per target Number of EPWP work opportunities created by the DPWR If Transport Infrastructure sector) Identifies the total of work opportunities (any period of employment that is project-bound i.e. the period of employment upon the duration of the project) created by the DPW in the Transport Infrastructure sector through its line-functions. 1 work opportunity = paid work created for an individual or project with a job creation/EPWP component for any period of The same individual can be employed on one project after an and each period of The same individual can be employed on one project after an and each period of The same individual can be employed on one project after an and each period of The same individual can be employed on one project after an and each period of The same individual can be employed on one project after an and each period of The same individual can be employed on one project after an and each period of The same individual can be employed on one project after an and each period of The same individual can be employed on one project after an and each period of The same individual can be employed on one project after an and each period of The same individual can be employed on one project after an and each period of The same individual can be employed on one project after an and each period of The same individual can be employed on one project after an and each period of To maximize opportunity. Y EPWP Annexure Reports <t< th=""><th>Calculation type</th><th>Cumulative</th></t<>	Calculation type	Cumulative
No As per target As per target Programme Manager: Community-Based Programme Number of EPWP work opportunities created by the DPWS Transport Infrastructure sector) Identifies the total of work opportunities (any period of employme dependent upon the duration of the project) created by the DP in the Transport Infrastructure sector through its line-functions. 1 work opportunity = paid work created for an individual or project with a job creation/EPWP component for any period of The same individual can be employed on one project after an and each period of The same individual can be employed on one project with a poportunity. To maximize opportunities for labor-intensive methods to unskilled in the construction, maintenance and other projects with purpose of creating job opportunities for unskilled a unemployed persons. C EPWP Annexure Reports C EPWP Annexure Reports B s500 Single count B s500 Single count Misalignment of reporting System. Output Non-cumulative Misalignment of reporting System. As per target As per target	Reporting cycle	Quarterly
As per target Programme Manager: Community-Based Programme Programme Manager: Community-Based Programme Programme Manager: Community-Based Programme (Transport Infrastructure sector) Infrastructure sector) Infrastructure sector) Infrastructure sector) Infrastructure sector) Infrastructure sector through its line-functions. In the Transport Infrastructure sector through its line-functions. In the Source opportunities for labor-intensive methods to apportunity. In mand each for an project after an unemployed persons. In unemployed pe	New indicator	No
Programme Manager: Community-Based Programme Number of EPWP work opportunities created by the DPW8 (Transport Infrastructure sector) Identifies the total of work opportunities (any period of employment that is project-bound i.e. the period of employme dependent upon the duration of the project) created by the DP in the Transport Infrastructure sector through its line-functions. 1 work opportunity = paid work created for an individual on project with a job creation/EPWP component for any period of The same individual can be employed on one project after an and each period of employment will be counted as a opportunity. To maximize opportunities for labor-intensive methods to applied in the construction, maintenance and other projects with purpose of creating job opportunities for unskilled a unemployed persons. EPWP Annexure Reports Employment Contract Employment Contract Employment Contract Employment of reporting System So0 Single count Misalignment of reporting System. Mon-cumulative Output Non-cumulative As per target As per target Programme Manager: Community-Based Programme 	Desired performance	As per target
ator 4.1.3 Number of EPWP work opportunities created by the DPW3 ator 4.1.3 Transport Infrastructure sector) t definition Identifies the total of work opportunities (any period of employme dependent upon the duration of the project) reated by the DP in the Transport Infrastructure sector through its line-functions. in the Transport Infrastructure sector through its line-functions. Identifies the total of work opportunities (any period of employment upon the duration of the project) created by the DP in the Transport Infrastructure sector through its line-functions. in the Transport Infrastructure sector through its line-functions. I work opportunity = paid work created for an individual or project with a job creation/EPWP component for any period of The same individual can be employed on one project after an and each period of the project is the apportunity. orse/importance To maximize opportunities for labor-intensive methods to apportunities for unskilled a unemployed persons. orse/importance FEWP Annexure Reports orse/importance EPWP Annexure Reports orse/importance To maximize of creating job opportunities for unskilled a unemployed persons. ce/collection of EPWP Annexure Reports orse/importance Termologiest stat are signed daily by beneficiaries of the model of calculation. of of evidence Employment Contract of of evidence Employment of reporting System. of of ealculation Single count inititations Miselignment of	Indicator responsibility	Programme Manager: Community-Based Programme
actor 4.1.3 Number of EPWP work opportunities created by the DPW (Transport Infrastructure sector) t definition Identifies the total of work opportunities (any period of employment that is project-bound i.e. the period of employment that is project-bound i.e. the period of monostructure sector through its line-functions. 1 work opportunity = paid work created for an individual on project with a job creation/EPWP component for any period of The same individual can be employed on one project after an and each period of employment will be counted as a opportunity. orbothin DP in the Transport Infrastructure sector through its line-functions. orbothin DP in the Transport Infrastructure sector through its line-functions. a contract 1 work opportunities for labor-intensive methods to apportunity. orbothin DP in the construction, maintenance and other projects with purpose of creating job opportunities for unskilled a unemployed performs. or EPWP Annexure Reports EPWP Annexure Reports EPWP Annexure Reports EeV/P Integrated EeV/P Integrated EeV/P Integrated EeV/P Integrated EeV/P Integrated EeV/P Reporting System. Attendance registers that are signed daily by beneficiaries a their workstations. EeV/P Reporting System. EeV/		
Itemsport Infrastructure sector) t definition Identifies the total of work opportunities (any period of employme dependent upon the duration of the project) created by the DPP in the Transport Infrastructure sector through its line-functions. t work opportunity = paid work created for an individual on project with a job creation/EPWP component for any period of The same individual can be employed on one project after an and each period of employment will be counted as a opportunity. overk opportunity. To maximize opportunities for labor-intensive methods to appelied in the construction, maintenance and other projects with purpose of creating job opportunities for unskilled a unemployed persons. ocse/importance To maximize opportunities for labor-intensive methods to unpose of creating job opportunities for unskilled a unemployed persons. orticollection of CEPWP Annexure Reports celcollection of CEPWP Annexure Reports celcollection of CEPWP Annexure Reports celcollection of Centract of of exitance Celcollection of of of calculation Stendance registers that are signed daily by beneficiaries a their workstations. ord of calculation Stendance registers that are signed daily by beneficiaries a their workstations. ord of calculation Stendance registers that are signed daily by beneficiaries a their workstations. ord of calculation Sten	Indicator 4.1.3	Number of EPWP work opportunities created by the DPW&R
t definition Identifies the total of work opportunities (any period of employment that is project-bound i.e. the period of employment that is project-bound i.e. the period of employment that is project-bound of employment the DP in the Transport Infrastructure sector through its line-functions. 1 work opportunity = paid work created for an individual on project with a job creation/EPWP component for any period of The same individual can be employed on one project after an and each period of employment will be counted as a opportunity. opportunity. nonexployment will be counted as a opportunity. opportunity. nonexployment will be counted as a opportunity. opportunity. nonexployment will be counted as a opportunity. opportunity. opportunities for unskilled a unemployed persons. orc/collection of remployed persons. celcollection of remployed persons. celcollection of reporting System) (RS) (persons employed in projects) of of exterions. rest 2018/19 of of exterions. retenproving System. ini		(Transport Infrastructure sector)
ose/importance ce/collection of ce/collection of folio of evidence folio of evidence folio of calculation limitations et set 2018/19 tod of calculation limitations et set 2018/19 tod of calculation limitations indicator indicator red performance	Short definition	Identifies the total of work opportunities (any period of paid
ose/importance ose/importance ce/collection of folio of evidence folio of evidence et set 2018/19 et set 2018/19 folio of calculation limitations et set 2018/19 folio of calculation limitations indicator red performance sator responsibility		dependent upon the duration of the project) created by the DPW&R
ose/importance ce/collection of ce/collection of folio of evidence folio of evidence et set 2018/19 lod of calculation limitations et set 2018/19 of indicator ulation type or indicator indicator red performance		in the Transport Infrastructure sector through its line-functions.
ose/importance ce/collection of ce/collection of folio of evidence folio of evidence folio of calculation limitations et set 2018/19 tod of calculation limitations indicator red performance red performance		1 work opportunity = paid work created for an individual on any
ose/importance ce/collection of ce/collection of folio of evidence folio of evidence et set 2018/19 et set 2018/19 folio of calculation limitations indicator vof indicator ulation type orting cycle indicator red performance		project with a job creation/EPWP component for any period of time. The same individual can be employed on one project after another
ose/importance ce/collection of folio of evidence folio of evidence et set 2018/19 et set 2018/19 od of calculation limitations et set 2018/19 of indicator ulation type or ulation type or findicator red performance red performance		and each period of employment will be counted as a work
ose/importance ce/collection of folio of evidence et set 2018/19 ed of calculation limitations indicator red performance red performance		opportunity.
ce/collection of folio of evidence et set 2018/19 od of calculation limitations of indicator ulation type orting cycle indicator red performance	Purpose/importance	To maximize opportunities for labor-intensive methods to be
celcollection of unemployed persons. celcollection of < EPWP Annexure Reports celcollection of < EPWP Annexure Reports collo of evidence < Employment Contract clist of beneficiaries as drawn from the EPWP Integrated Reporting System) (IRS) (persons employed in projects) cest 2018/19 8 500 od of calculation Single count limitations 8 500 od of calculation Single count limitations Misalignment of reporting System. of indicator Output of indicator Quaterly of indicator Quaterly of indicator Non-cumulative orting cycle Quaterly indicator No of performance As per target ator responsibility Programme Manager: Community-Based Programme		applied in the construction, maintenance and other projects with the purpose of creating iob opportunities for unskilled and/or
celcollection of		
folio of evidenceEmployment ContractClist of beneficiaries as drawn from Reporting System) (IRS) (persons Attendance registers that are significant and their workstations.et set 2018/198 500od of calculation8 500imitations8 500od of calculationSingle countIlimitationsand the EPWP Reporting System.e of indicatorOutputof indicatorOutputor indicatorOutputof indicatorNon-cumulativeof indicatorNon-cumulativeof reporting cycleQuarterlyindicatorNored performanceAs per targetator responsibilityProgramme Manager: Community-Ba	Source/collection of data	
 List of beneficiaries as drawn from Reporting System) (IRS) (persons Attendance registers that are signitheir workstations. 8 500 9 /li>	Portfolio of evidence	
 Attendance registers that are significant their workstations. Attendance registers that are significant their workstations. 8 500 9 /li>		
their workstations. 8 500 8 500 Single count Single count Misalignment of reporting timelines and the EPWP Reporting System. Output Output Non-cumulative Output No Quarterly No As per target Programme Manager: Community-Ba		ers that are signed daily by beneficiaries
8 500 Single count Misalignment of reporting timelines and the EPWP Reporting System. Output Non-cumulative Quarterly No As per target Programme Manager: Community-Ba		their workstations.
Single countMisalignment of reporting timelinesand the EPWP Reporting System.OutputNon-cumulativeNon-cumulativeQuarterlyNoAs per targetProgramme Manager: Community-Ba	Target set 2018/19	8 500
Misalignment of reporting timelines and the EPWP Reporting System. Output Non-cumulative Quarterly No As per target Programme Manager: Community-Ba	Method of calculation	
	Data limitations	Misalignment of reporting timelines between Provincial Treasury and the FPWP Reporting System
	Type of indicator	
	Calculation type	Non-cumulative
	Reporting cycle	Quarterly
	New indicator	No
	Desired performance	As per target
	Indicator responsibility	Programme Manager: Community-Based Programme

Indicator 4.1.4	Number of Full-time Equivalents (FTEs) created by the DPW&R
	(Transport Infrastructure sector)
Short Definition	Total number of person days worked divided by the total of 230 working days in a year. This identifies the FTEs created by the DPW&R in the Transport Infrastructure sector.
Purpose/ Importance	To maximize opportunities for labor-intensive methods to be applied in the construction, maintenance and other projects with the purpose of creating job opportunities for unskilled and/or unemployed persons.
Source/collection of data	 EPWP Annexure Reports
Portfolio of evidence	 Payment summary claims Confirmation letter issued by the Community-Based Programme (EPWP) unit - this letter confirms the FTEs based on the calculation as stated in the definition
Target set 2018/19	3 709
Method of calculation Data limitations	Singe count Misalignment of reporting timelines between Provincial Treasury and the EDWD Reporting System
Type of indicator	Outcome
Calculation type	Non-cumulative
Reporting cycle	Quarterly
Desired performance	As per target
Indicator responsibility	Programme Manager: Community-Based Programme
Indicator 4.1.5	Number of youth employed (Transport Infrastructure sector)
Short Definition	The number of young people of the age between 16-35 years employed in the Transport Infrastructure sector.
Purpose/ Importance	The indicator is intended to measure the work opportunities created for the youth through EPWP-related projects and activities
Source/collection of data	undertaken in the Transport Intrastructure sector. EPWP Annexure Reports
Portfolio of evidence	 Employment Contract
	 List of beneficiaries as drawn from the EPWP Integrated Reporting System) (IRS) (persons employed in projects)
	 Attendance registers that are signed daily by beneficiaries at their workstations.
Target set 2018/19	4 675
Method of calculation	Single count
Data limitations	Misalignment of reporting timelines between Treasury and EPWP Reporting
Type of indicator	Output indicator
Calculation type	Non-cumulative
Reporting cycle	Quarterly
New indicator	Yes
Desired performance	As per target
Indicator responsibility	Programme Manager: Community-Based Programme

Indicator 4.1.6	Number of women employed (Transport Infrastructure sector)
Short Definition	The number of women employed in the Transport Infrastructure
	sector.
Purpose/ Importance	The indicator is intended to measure the work opportunities created for women through EPWP-related projects and activities undertaken
Source/collection of	In the Hansport Initastructure sector. EPWP Annexure reports
data	
Portfolio of evidence	 Employment Contract
	System) (IRS) (persons employed in projects)
	א ההכווסמורכי וכפוסנים הומרמיכי סופורכים ממוץ של שכווכיוסמורכים מרחיו workstations
Target set 2018/19	4 675
Method of calculation	Single count
Data limitations	Misalignment of reporting timelines between Treasury and EPWP
Type of indicator	Output
Calculation type	Non-cumulative
Reporting cycle	Quarterly
New indicator	Yes
Desired performance	As per target
Indicator	Programme Manager: Community-Based Programme
responsibility	
Indicator 4.1.7	Number of people living with disabilities employed (Transport
	e sector)
Short Definition	The number of people living with disabilities employed in the Transport Infrastructure sector.
Purpose/ Importance	The indicator is intended to measure the number of people living with
	disabilities employed through EPWP-related projects and activities in the Transport Infrastructure sector
Source/collection of	EPWP Annexure reports
data	
Portfolio of evidence	 Employment Contract
	System) (IRS) (persons employed in projects)
Target set 2018/19	170
Method of calculation	Single count
Data limitations	Misalignment of reporting timelines between Treasury and EPWP
	Reporting.
Type of indicator	Output
Calculation type	Non-cumulative
Reporting cycle	Quarterly
New indicator	Yes
Desired performance	As per target
Indicator	Programme Manager: Community-Based Programme
responsibility	

Indicator Title 4.2.1	Number of beneficiary empowerment interventions implemented
Short Definition	Identifies the total number of EPWP beneficiary empowerment interventions (short-term (period up to 6 months) /long-term (period of 12 months or more) on job training initiatives
Purpose/ Importance	To ensure that beneficiaries receive both theoretical and practical/on-the-job training that is aimed at assisting with transfer of skills, improve understanding and ability to do the job.
Source/collection of data	 Training plan
Portfolio of evidence	 Attendance registers Service providers' monthly reports
Target set 2018/19	
Method of calculation	Single count
Data limitations	None
Type of indicator	Output
Calculation type	Single count
Reporting cycle	Quarterly
New Indicator	
Desired performance	As per target Drogramme Manager: Community Based Drogramme
responsibility	
Indicator 4.3.1	Number of public bodies reporting on EPWP targets in the
Short Definition	Identifies the total number of public bodies (municipalities, provincial
	and fulture and Non-state (NGO's implementing FDWP) Sectors
	are required to implement and report on EPWP project
	North West Province.
Purpose/ Importance	To identify the number of public bodies that report on EPWP.
Source/collection of	 Extract from EPWP Reporting System indicating public bodies that reported within a Province
Portfolio of evidence	 Monitoring and Evaluation guarterly reports from the National
	Department of Public Works\ EPWP Annexure Reports
Target set 2018/19	33
Method of calculation	Single count
Data limitations	Late submission or submission of inaccurate information
Type of indicator	Output
Calculation type	Non-cumulative
Reporting cycle	Quarterly
New indicator	No
Desired performance	As per target
Indicator	Programme Manager: Community-Based Programme
responsibility	

Indicator 4.3.2	Number of interventions implemented to support public bodies in the creation of targeted number of work opportunities in the Province
Short Definition	Identifies the total number of interventions (workshops and meetings) implemented to support public bodies (provincial department and municipalities) capability to plan, execute, manage and report on EPWP related activities and competencies.
Purpose/ Importance	To provide capacity to public bodies struggling to properly implement and report in-line with the principles the EPWP programme.
Source/collection of data	 Training materials Training schedule
Portfolio of evidence	 Workshop attendance registers Signed minutes or signed report on the outcomes
Target 2018/19	32
Method of calculation	Single count
Data limitations Type of indicator	None Outbut
Calculation type	Single count
Reporting cycle	Quarterly
New indicator	No As ner terriet
Indicator	Programme Manager: Community-Based Programme
responsibility	
Indicator 4.3.3	Number of work opportunities reported in the EPWP Reporting System by public bodies
Short definition	Coordinate monitor and report on the number of work opportunities
	captured by public bodies, in all spheres of Government as well as Non-
	Profit Organisations, in the EPWP Reporting System aligned to the approved EPWP Phase III Business Plan.
Purpose/importance	The indicator measures the coordination and monitoring function of the
	 opportunities of departments:
	departments, municipalities, non-state and state entities) are reported in
	the Expanded Public Works Programme Reporting System (EPWP-RS).
Source/collection of data	 Report drawn from EPWP Reporting System
Portfolio of evidence	
Target 2018/19	 Lists of beneficiaries 55 784
Method of calculation	Aggregate work opportunities reported by public bodies in the EPWP-RS.
	Work opportunity is paid work created for an individual on an EPWP noticet for any nation of time. The same nerson can be employed on
	different projects and each period of employment will be counted as work opportunity.
Data limitations	Inaccurate records provided by public bodies, work opportunities not reported in the system and non-compliant data captured in the system.
Type of indicator	Output
Calculation type	Non-cumulative
Reporting cycle New indicator	Quarterly Yes
Desired performance	Actual performance exceeding targeted performance is desirable.
Indicator responsibility	Programme Manager: Community-Based Programme
6	



Department of Public Works and Roads

Private Bag X2080

Mmabatho

2735

Tel. (018) 3881450/3881366

Website: www.nwpg.gov.za/publicworks



PR 31/2018

ISBN: 978-0-621-46105-3